

Filter by City

Tất cả

Filter by room class

Tất cả

Filter by room class

Tất cả

May 22Jun 22Jul 22

W 19W 20W 21W 22W 23W 24W 25W 26W 27W 28W 29W 30W 31

Revenue

1.69 tỷ

↑ 0.2%

RevPar

7,337

↑ 0.2%

DSRN

2528

↑ 0.2%

Occupancy %

57.8%

↑ 0.0%

ADR

12.70 ng...

↑ 0.2%

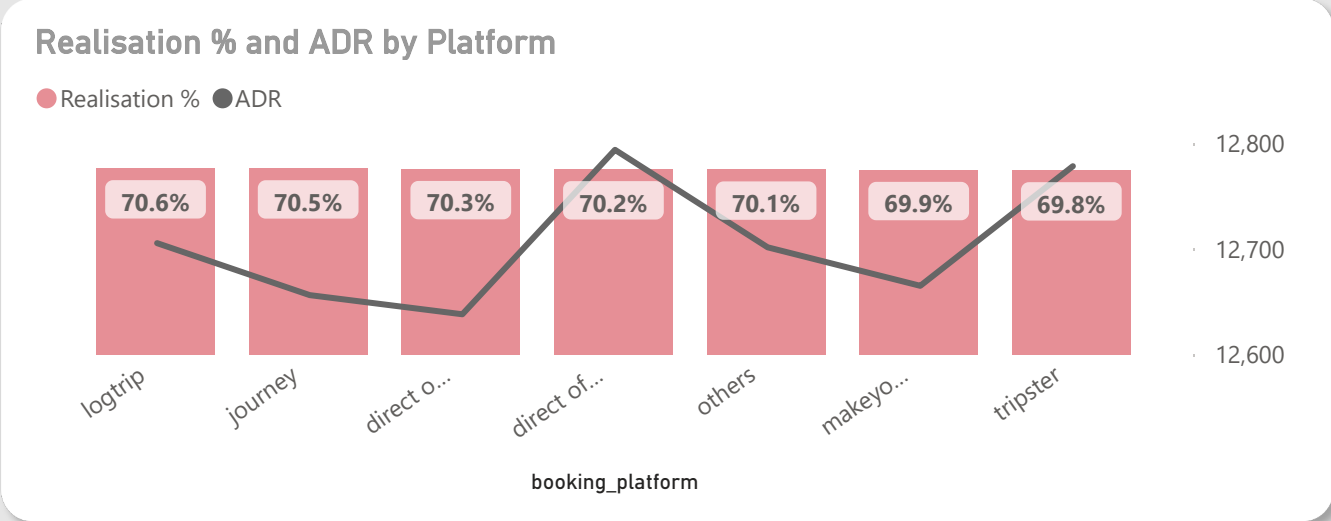
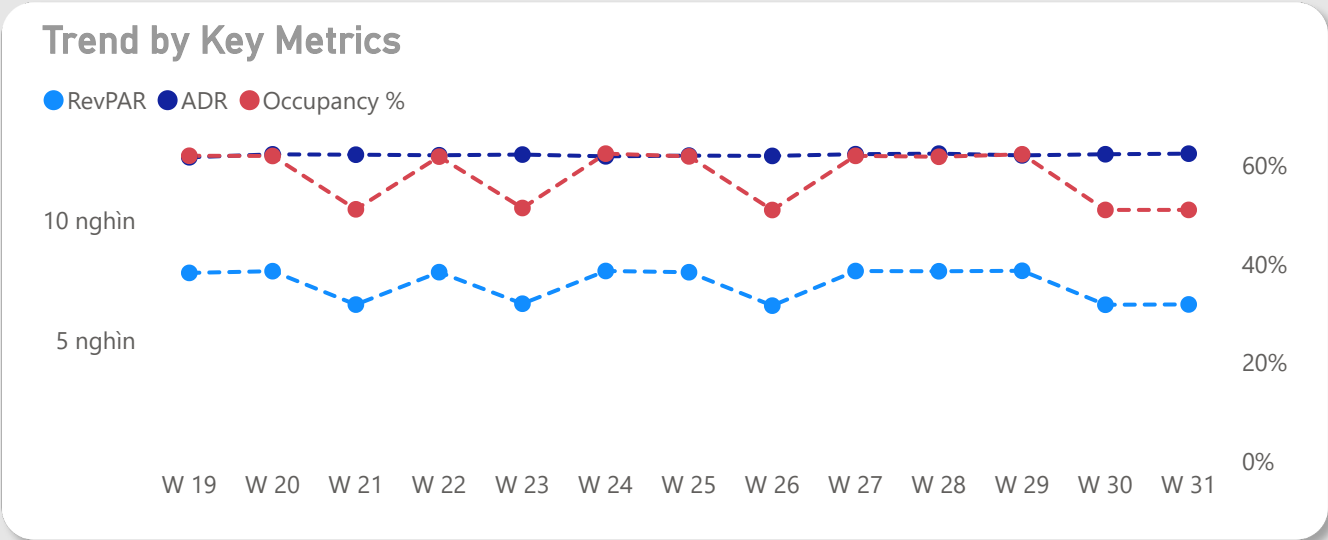
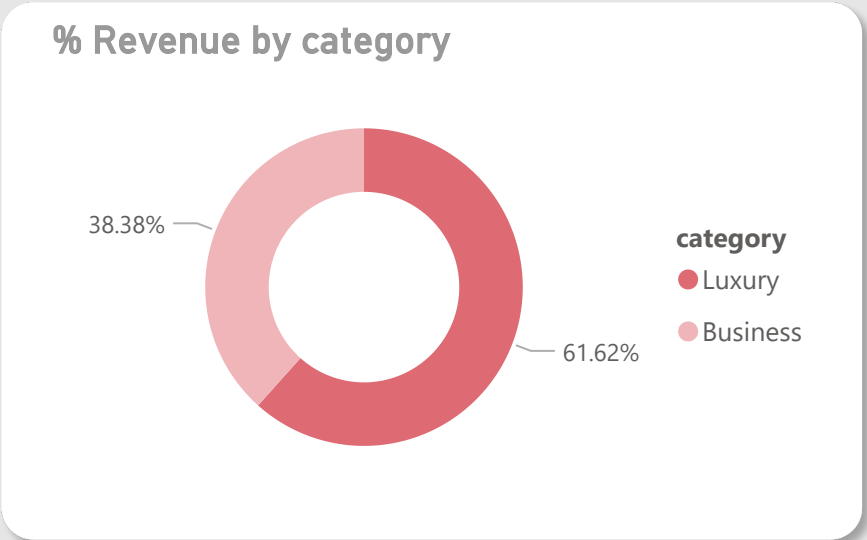
Realisation

70.1%

↓ -0.0%

% values in bottom are Week on Week Change

Day Type	RevPAR	Occupancy %	ADR	Realisation %
Weekend	7,972	62.6%	12,725	70.6%
Weekday	7,083	55.8%	12,682	69.9%
Tổng	7,337	57.8%	12,696	70.1%



property_id	property_name	city	Revenue	Total Bookings	RevPAR	Occupancy %	ADR	DSRN	DBRN	DURN	Realisation %	Cancellation %	Average Rating
19558	Atliq Grands	Bangalore	54 triệu	4316	5,527	44.3%	12,468	107	47	33	70.1%	24.5%	2.37
17564	Atliq Seasons	Mumbai	65 triệu	3934	7,397	44.6%	16,597	97	43	31	70.6%	24.8%	2.30
18559	Atliq Exotica	Hyderabad	47 triệu	5192	4,061	44.6%	9,111	128	57	40	70.6%	24.3%	2.33
17562	Atliq Bay	Mumbai	51 triệu	3388	6,803	44.9%	15,167	83	37	26	69.6%	25.4%	2.37
18563	Atliq Palace	Hyderabad	44 triệu	4669	5,014	52.9%	9,480	97	51	36	69.6%	26.0%	3.07
17560	Atliq City	Mumbai	87 triệu	5940	7,763	53.1%	14,629	123	65	45	69.5%	25.1%	3.04
19561	Atliq Blu	Bangalore	72 triệu	5669	6,774	53.2%	12,722	117	62	43	69.8%	24.6%	3.08
18558	Atliq Grands	Hyderabad	46 triệu	4420	5,514	53.4%	10,331	91	49	34	69.7%	25.1%	3.06
16562	Atliq Bav	Delhi	56 triệu	4762	6,254	53.4%	11,712	98	52	36	69.3%	25.2%	3.07
Tổng			1688 triệu	132939	7,337	57.8%	12,696	2528	1461	1025	70.1%	24.8%	3.62