



# SALES DASHBOARD

SUPERMARKET SHOP

SALE TYPE

All

PAYMENT MODE

All

HUỖNH QUANG BÌNH

Year

☐ 2021

☐ 2022

TOTAL SALES

401K



TOTAL PROFIT

69K



PROFIT %

21%



TOP  
PRODUCT

132 Ft  
23K



TOP  
CATEGORY

95K



Month N...

☐ Jan

☐ Feb

☐ Mar

☐ Apr

☐ May

☐ Jun

☐ Jul

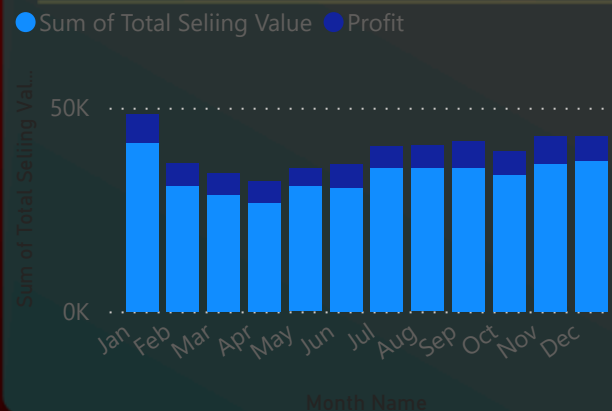
☐ Aug

☐ Sep

☐ Oct



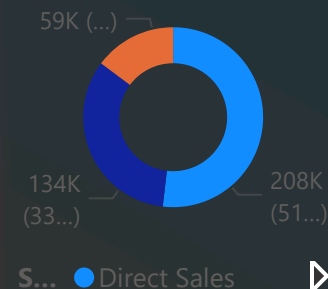
MONTHLY



PRODUCT



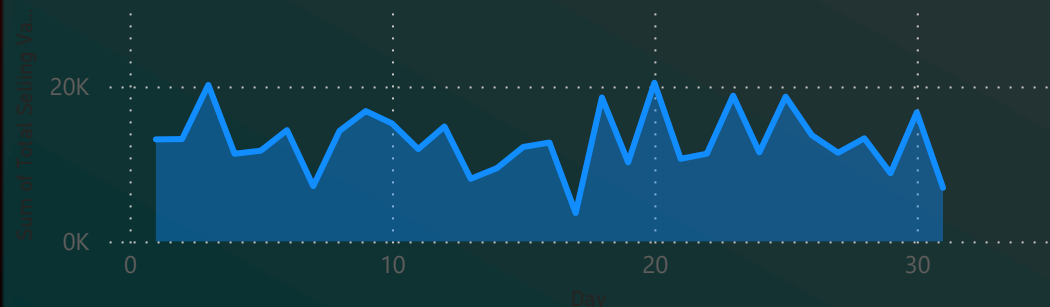
SALES TYPE



CATEGORY



DAILY



PAYMENT MODE

