

613.69
AOV

28K
Sales YTD

27.62K
Total Sales

45
Total Orders

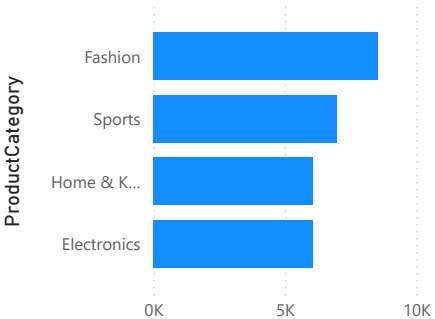
Select Order Date Range

01-01-2023

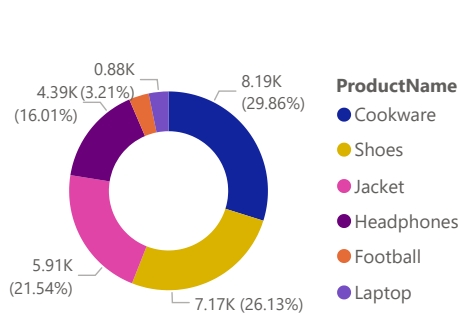
19-07-2023



Total Sales by Product Category



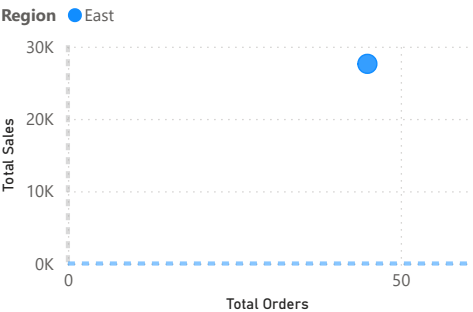
Total Sales by Product Name



Sales Distribution by Region



Customer Segmentation by Orders and Sales

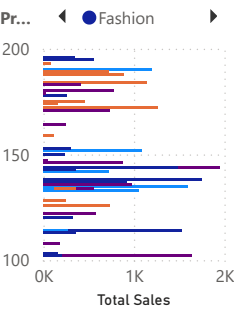


Filter by Product Category

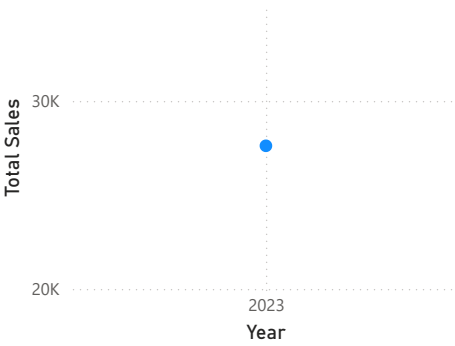
All

East

Total Sales by CustomerID and ProductCategory



Total Sales by Year



Sales and Customer Insights Dashboard

Region ● East

