

Cucumber Report

09-Nov-2022, 12:26:12 pm

Start : Nov 09, 12:23:27.388 pm

End : Nov 09, 12:26:09.709 pm

Duration : 2 m 42.321 s

Features

Scenarios

Steps

PASSED - 0
FAILED - 1
SKIPPED - 0


PASSED - 1
FAILED - 1
SKIPPED - 0

PASSED - 5
FAILED - 1
SKIPPED - 3







#	Feature Name	T	P	F	S	Duration
1	<u>NFT Mint and Buy</u>	2	1	1	0	2 m 42.321 s

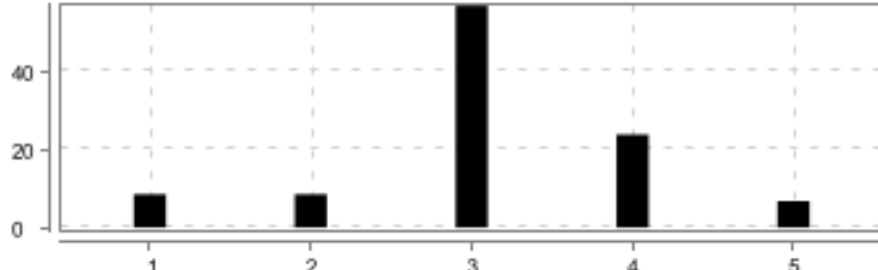



#	Feature Name	Scenario Name	T	P	F	S	Duration
1	<u>NFT Mint and Buy</u>	<u>Create NFT</u>	5	5	0	0	1 m 55.098 s
2	<u>NFT Mint and Buy</u>	<u>Buy NFT</u>	4	0	1	3	47.178 s

(F)- NFT Mint and Buy

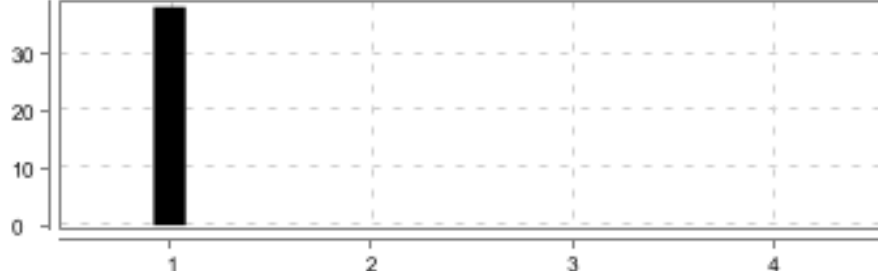

FAILED	DURATION - 2 m 42.321 s	Scenarios		Steps	
/ 12:23:27.388 pm // 12:26:09.709 pm /		Total - 2	2	Total - 9	9
		Pass - 1		Pass - 5	
		Fail - 1		Fail - 1	
		Skip - 0		Skip - 3	

(S)- Create NFT

<div>PASSED</div> <div>DURATION - 1 m 55.098 s</div>		<div></div>	<div>Steps</div> <div>Total - 5</div> <div>Pass - 5</div> <div>Fail - 0</div> <div>Skip - 0</div>	<div></div>
<div>/ 12:23:27.401 pm // 12:25:22.499 pm /</div>				
<div>NFT Mint and Buy</div>				
<div>@create</div>				

#	Step / Hook Details	Status	Duration
1	Given User is on NFTMall homepage	PASSED	8.508 s
2	When User navigated to the NFTMint page	PASSED	8.568 s
3	And Fill up the NFTMint form and click on create btn	PASSED	56.834 s
4	And Confirm the transaction in the Metamask Notification page	PASSED	23.827 s
5	Then Validate that NFT is minted	PASSED	6.772 s

(S)- Buy NFT

<div>FAILED</div> <div>DURATION - 47.178 s</div>			<div>Steps</div> <div>Total - 4</div> <div>Pass - 0</div> <div>Fail - 1</div> <div>Skip - 3</div>	
/ 12:25:22.531 pm // 12:26:09.709 pm /				
NFT Mint and Buy				
@buy				

#	Step / Hook Details	Status	Duration
1	<p>Given User is on NFTMall homepage</p> <p>org.openqa.selenium.NoSuchElementException: no such element: Unable to locate element: {"method":"xpath","selector":"//input[@id='password']"} (Session info: chrome=107.0.5304.89) For documentation on this error, please visit: https://selenium.dev/exceptions/#no_such_element Build info: version: '4.6.0', revision: '79f1c02ae20' System info: os.name: 'Windows 11', os.arch: 'amd64', os.version: '10.0', java.version: '17.0.5' Driver info: org.openqa.selenium.chrome.ChromeDriver Command: [c615a721c5de7fd5e0c43ae7bbae82d5, findElement {using=xpath, value=//input[@id='password']}] Capabilities {acceptInsecureCerts: false, browserName: chrome, browserVersion: 107.0.5304.89, chrome: {chromedriverVersion: 107.0.5304.62 (1eec40d3a576..., userDataDir: D:/Default}, goog:chromeOptions: {debuggerAddress: localhost:51192}, networkConnectionEnabled: false, pageLoadStrategy: normal, platformName: WINDOWS, proxy: Proxy(), se:cdp: ws://localhost:51192/devtoo..., se:cdpVersion: 107.0.5304.89, setWindowRect: true, strictFileInteractability: false, timeouts: {implicit: 0, pageLoad: 300000, script: 30000}, unhandledPromptBehavior: dismiss and notify, webauthn:extension:credBlob: true, webauthn:extension:largeBlob: true, webauthn:virtualAuthenticators: true} Session ID: c615a721c5de7fd5e0c43ae7bbae82d5</p> <pre> at java.base/jdk.internal.reflect.NativeConstructorAccessorImpl.newInstance0(Native Method) at java.base/jdk.internal.reflect.NativeConstructorAccessorImpl.newInstance(NativeConstructorAccessorImpl.java:77) at java.base/jdk.internal.reflect.DelegatingConstructorAccessorImpl.newInstance(DelegatingConstructorAccessorImpl.java:45) at java.base/java.lang.reflect.Constructor.newInstanceWithCaller(Constructor.java:499) at java.base/java.lang.reflect.Constructor.newInstance(Constructor.java:480) at org.openqa.selenium.remote.codec.w3c.W3CHttpResponseCodec.createException(W3CHttpResponseCodec.java:200) at org.openqa.selenium.remote.codec.w3c.W3CHttpResponseCodec.decode(W3CHttpResponseCodec.java:133) at org.openqa.selenium.remote.codec.w3c.W3CHttpResponseCodec.decode(W3CHttpResponseCodec.java:53) at org.openqa.selenium.remote.HttpCommandExecutor.execute(HttpCommandExecutor.java:184) at org.openqa.selenium.remote.service.DriverCommandExecutor.invokeExecute(DriverCommandExecutor.java:167) at org.openqa.selenium.remote.service.DriverCommandExecutor.execute(DriverCommandExecutor.java:142) at org.openqa.selenium.remote.RemoteWebDriver.execute(RemoteWebDriver.java:541) at org.openqa.selenium.remote.ElementLocation\$ElementFinder\$2.findElement(ElementLocation.java:162) at org.openqa.selenium.remote.ElementLocation.findElement(ElementLocation.java:60) at org.openqa.selenium.remote.RemoteWebDriver.findElement(RemoteWebDriver.java:365) at org.openqa.selenium.remote.RemoteWebDriver.findElement(RemoteWebDriver.java:357) at com.pwc.pageobjects.MetaMaskNotificationPage.unlockMetaMaskAccount(MetaMaskNotificationPage.java:28) at com.pwc.stepdefs.NFTMallStepDefs.user_is_on_NFTMall_homepage(NFTMallStepDefs.java:40) at ?.User is on NFTMall homepage(file:///D:/Workspace/com.pwc/src/test/resources/Features/nftmall.feature:13) </pre> <p>* Not displayable characters are replaced by '?'. </p>	FAILED	38.128 s
2	When user clicks on Buy Now btn for the specified NFT	SKIPPED	0.002 s
3	And Confirm the transaction in the Metamask Notification page	SKIPPED	0.001 s
4	Then validate purchased NFT on My Collection tab under MyProfile section	SKIPPED	0.000 s
	AFTER - com.pwc.util.Hooks.tearDown(io.cucumber.java.Scenario)	FAILED	0.314 s
	Buy NFT		
	<pre> java.lang.NullPointerException: Cannot invoke "org.openqa.selenium.WebDriver.quit()" because "this.driver" is null at com.pwc.util.Hooks.tearDown(Hooks.java:34) </pre>		

#	Step / Hook Details	Status	Duration
	<div><div><div>Loading configurations...</div><div><div></div><div></div><div></div></div></div><div></div></div>		

(Step) AFTER - com.pwc.util.Hooks.
tearDown(io.cucumber.java.Scenario)

(S) Buy NFT

(F) NFT Mint and Buy

Loading configurations...



[Help Center](#)

[Jobs](#)

[Account](#)

[Ways to Watch](#)

[Media Center](#)

[Terms of Use](#)