

FiveBees : Admin Dashboard

Analysis and Design Document

Version 0.1





Introduction

The FiveBees admin dashboard is the reporting module for the FiveBees Web Application to enable FiveBees Administrators generate meaningful reports.

Features

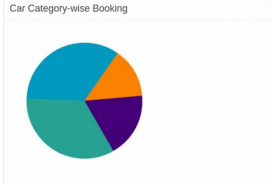

Information Blocks

The FiveBees Admin dashboard includes 4 statistical blocks that give the following summary details:


Name of Block	Description	Source of Data	Screenshot Ref
Corporate Information Block	Contains summarized counts of total corporates and total employees.	Table: <i>EntityMaster</i>	 TOTAL CORPORATE 0 TOTAL EMPLOYEES 0
Vendor Information Block	Contains summarized counts of total vendors and total cars	Table: <i>EntityMaster</i>	 TOTAL VENDOR 0 TOTAL CARS 0
Booking Information Block	Contains summarized counts of Year-to-date bookings and Month-to-date bookings	Table: <i>BookingMaster</i>	 YTD BOOKING 0 MTD BOOKING 0
Invoice Information Block	Contains summarized counts for Total Amount Invoices and Total Unpaid Amount Invoices	Table: <i>InvoiceMaster</i>	 TOTAL INVOICE 0 UNPAID INVOICE 0

Pie Charts

The FiveBees Admin dashboard includes 2 Pie charts that depict the following information:

Name of Block	Description	Source of Data	Screenshot Ref
Car category-wise Bookings	Depicts bookings on the basis of vehicle categories	Table: <i>BookingMaster</i>	
Corporate-wise Bookings	Depicts bookings based on corporates	Table: <i>BookingMaster</i>	

Bar Chart

Name of Block	Description	Source of Data	Screenshot Ref
Month-wise bookings	Depicts bookings on the basis of calendar months in a year	Table: BookingMaster	<div>Month-wise Booking</div> 

Latest Allocate to Vendor Report

Name of Block	Description	Source of Data	Screenshot Ref									
Latest 5 Allocate to Vendor reports	Depicts the latest 5 bookings for Vendor allocation	Table: BookingMaster	<div>Latest Allocate to Vendor</div> <table><tr><th>Booking Number</th><th>Location</th><th>Date</th></tr><tr><td>1</td><td>Test</td><td>DDMMYYYY</td></tr><tr><td>2</td><td>Test</td><td>DDMMYYYY</td></tr></table> <div>View All</div>	Booking Number	Location	Date	1	Test	DDMMYYYY	2	Test	DDMMYYYY
Booking Number	Location	Date										
1	Test	DDMMYYYY										
2	Test	DDMMYYYY										