




# HUMAN RESOURCE ANALYSIS



Apr 22

May 22

Jun 22

4/1/2022



74

Total Employees



4369

Total Working Days



91.83%

PresentDays %



10.00%

WFH %



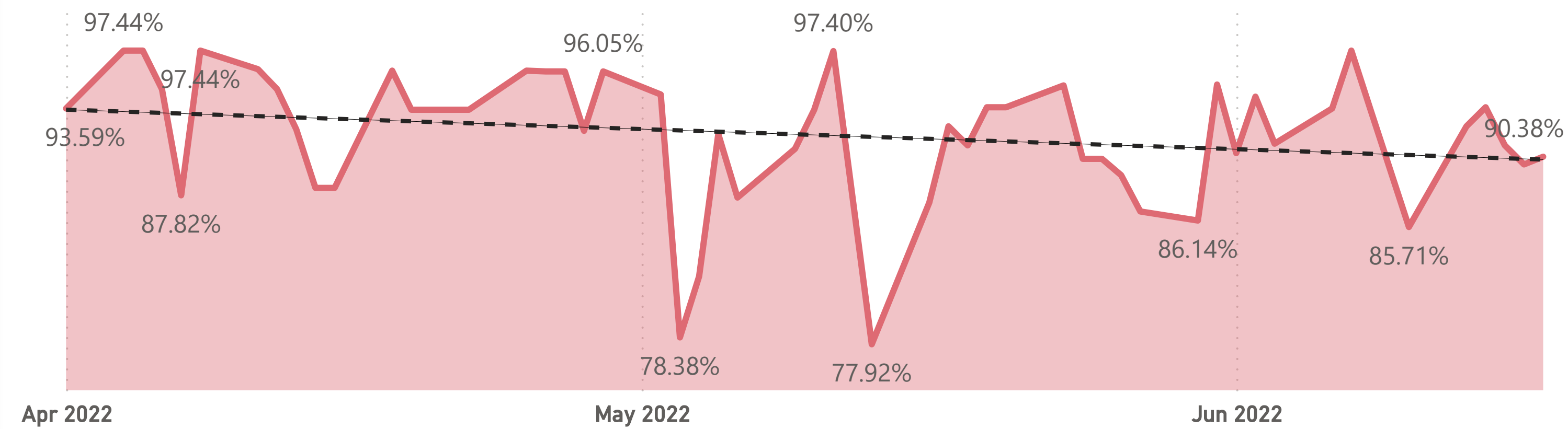
1.20%

SL %

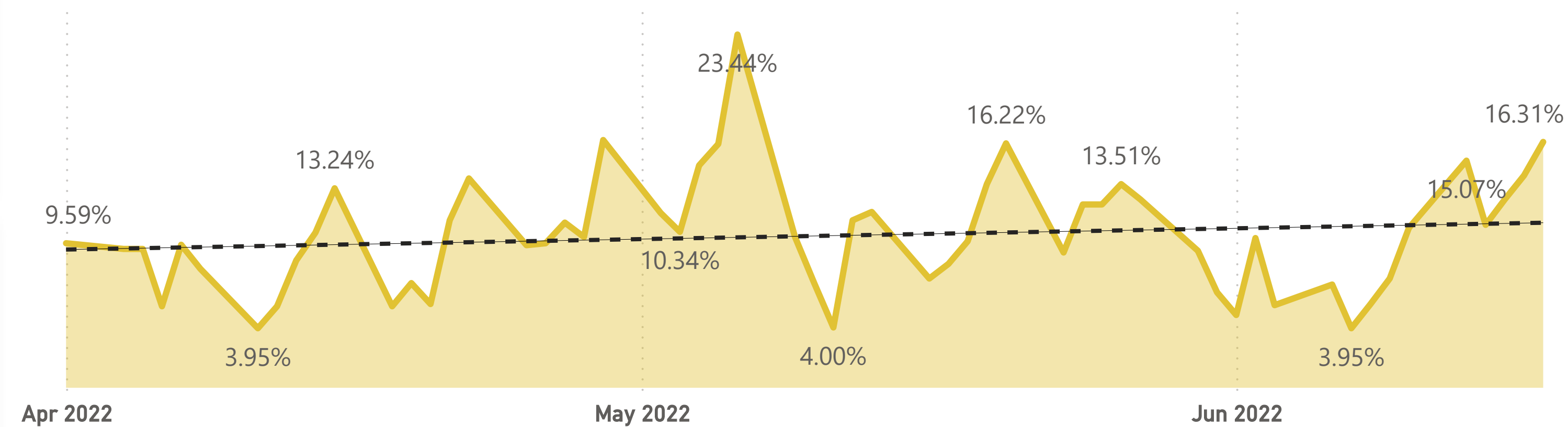
Employee_name	Present %	WFH %	SL %
Gregory Carr	52.38%	100.00%	0.00%
Ayanna Atkins	58.93%	9.09%	18.18%
Kaylah Schultz	69.64%	25.64%	0.00%
Roman Colon	71.43%	20.00%	0.00%
Trystan Ortega	72.22%	0.00%	2.56%
Madelynn Gray	75.00%	11.11%	6.94%
Ana Little	76.36%	0.00%	2.38%
Zaiden Wheeler	80.00%	100.00%	0.00%
Finnegan Gilbert	81.40%	8.57%	0.00%
Emma Freeman	82.14%	8.70%	7.61%
Miya Hampton	83.04%	3.23%	2.15%
Bo Cordova	83.93%	23.40%	2.13%
Miley Combs	83.93%	0.00%	0.00%
Nick Orozco	83.93%	12.77%	0.00%

Employee_name	01 Apr 22	04 Apr 22	05 Apr 22
Aditya Walls			
Adriel Pace	P	P	P
Adyson Moyer	P	P	P
Alexander Davenport			
Alyson Huber			
Ana Little	P	P	HPL
Andrew Cummings	P	P	P
April Ayers	P	P	P
Athena Rios			
Ayanna Atkins	WFH	P	P
Bo Cordova	P	P	P
Boston Morse	P	P	P

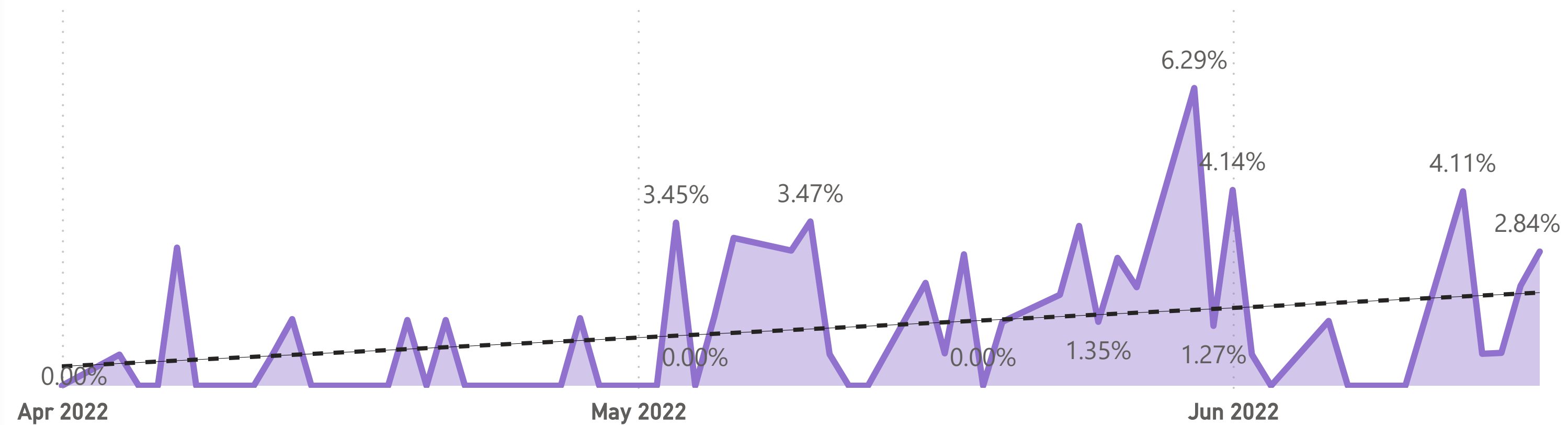
## Attendance % by Date



## WFH % by Date



## SL % by Date



Day Of Week	Present %
Mon	93.21%
Tue	93.03%
Wed	92.11%
Thu	90.72%
Fri	90.19%

Day Of Week	WFH %
Fri	13.01%
Thu	11.51%
Mon	8.77%
Wed	8.43%
Tue	8.11%

Day Of Week	SL %
Mon	1.74%
Tue	1.31%
Thu	1.16%
Wed	1.01%
Fri	0.77%