



Pizza Sales Dashboard

Pizza Category

All



Home



BEST/WORST Sellers

BUSIEST DAYS AND TIMES

DAYS

Orders are highest on weekends ,
Friday/Saturday evenings .

MONTHLY

There are maximum orders in
month of **July and January** .

SALES PERFORMANCE

CATEGORY

Classic category contributes to
the maximum sales



817.86K

Total_Revenue



49574

Total_Pizza_sold



21350

Total_Orders



2.32

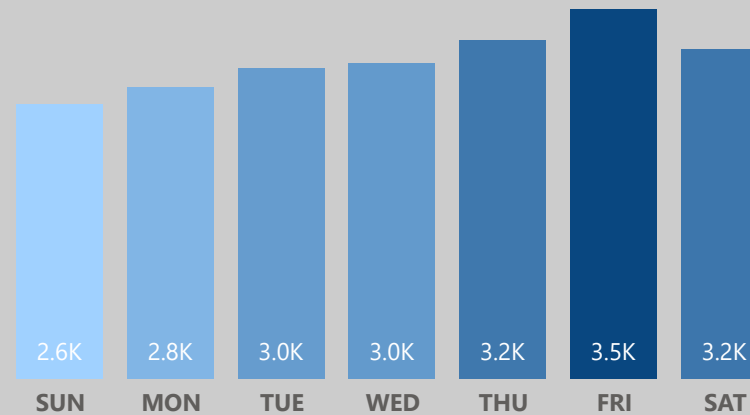
Avg_Pizza_per_order



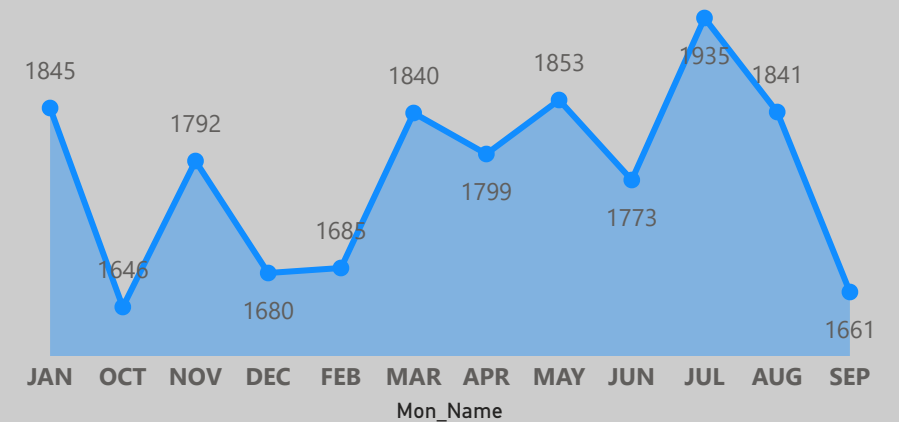
38.31

Avg_Order_value

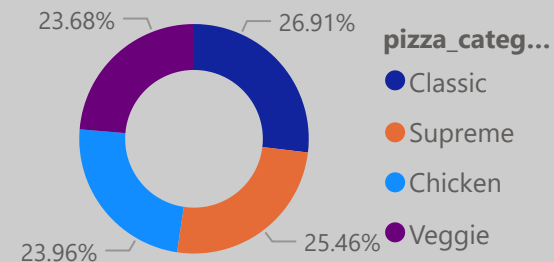
Daily Trend For Total Orders



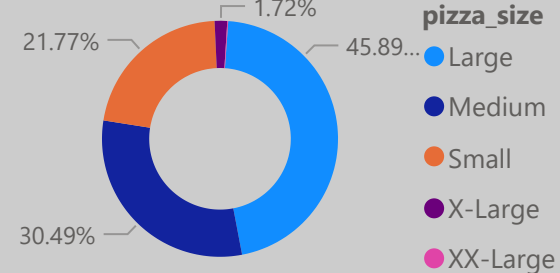
Monthly Trend For Total Orders



% Sales By Pizza Category



% Sales By Pizza Category



Total_Pizza_sold by pizza_category

Classic	15K
Supreme	12K
Veggie	12K
Chicken	11K

Pizza Sales Dashboard

Pizza Category

All



Home



BEST/WORST Sellers



BEST SELLERS

REVENUE

The Thai Chicken Pizza

SALES

The Classic Deluxe Pizza

ORDERS

The Classic Deluxe Pizza

WORST SELLERS

REVENUE

The Spinach Pesto Pizza

SALES

The Soppresata Pizza



817.86K

Total_Revenue



49574

Total_Pizza_sold



21350

Total_Orders



2.32

Avg_Pizza_per_order




38.31

Avg_Order_value

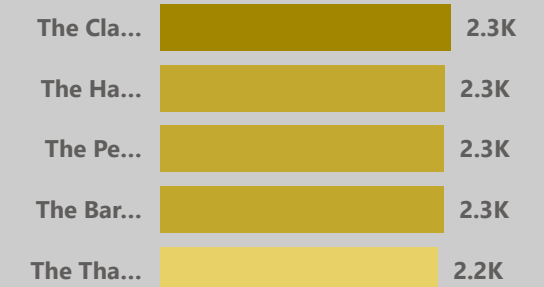
Top 5 Pizza By Revenue



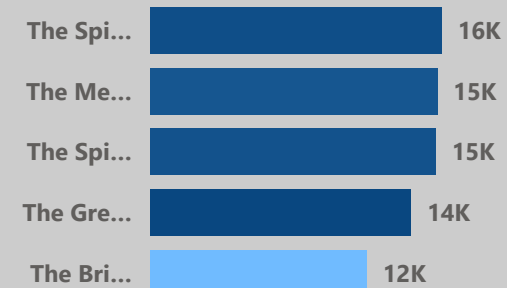
Top 5 Pizza By Sales



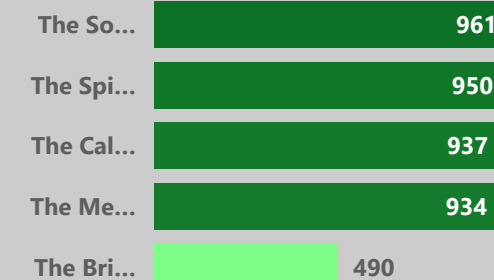
Top 5 Pizza By Orders



Bottom 5 Pizza By Revenue



Bottom 5 Pizza By Sales



Bottom 5 Pizza By Orders

