



## List of Participating Fuel Stations Submission Count

Business Name	CNG	Diesel (1500 PPM or more)	Diesel (50 PPM or less)	Gasoline (92 to 95 Octane)	Gasoline (95 Octane)	Total
AUTOMOVIL CLUB ARGENTINO	37	1716	1792	1765	1748	4516
DEHEZA S.A.I.C.F.I.	107	435	526	524	493	1776
EMFACO S.A	103	493	496	490	473	1569
DEHEZA S.A.I.C.I.F.I.	43	336	340	382	357	1304
DEHEZA S.A.I.C.F.I	44	306	318	316	296	1151
ELI S.A	46	312	313	326	311	1113
ALLI VAMOS S.A.	58	264	278	260	286	1044
ELI S.A.	66	285	275	295	290	995
GLOBAL OIL SRL	40	231	253	256	249	946
Total	2945	7211	8265	7051	7735	11044



## List of Participating Fuel Stations Submission Count - CNG

Business Name	CNG	Total
ALT S.A.	120	120
AXION ENERGY ARGENTINA SA	107	107
DEHEZA S.A.I.C.F.I.	107	107
EMFACO S.A	103	103
ENERGIA INTEGRAL S.A.	98	98
CUMECHE SOCIEDAD RESPONZABLE LIMITADA	78	78
GN_COM S.R.L.	75	75
ANJOR S.A.	74	74
BORNORONI HNOS SRL	74	74
Total	2945	2945

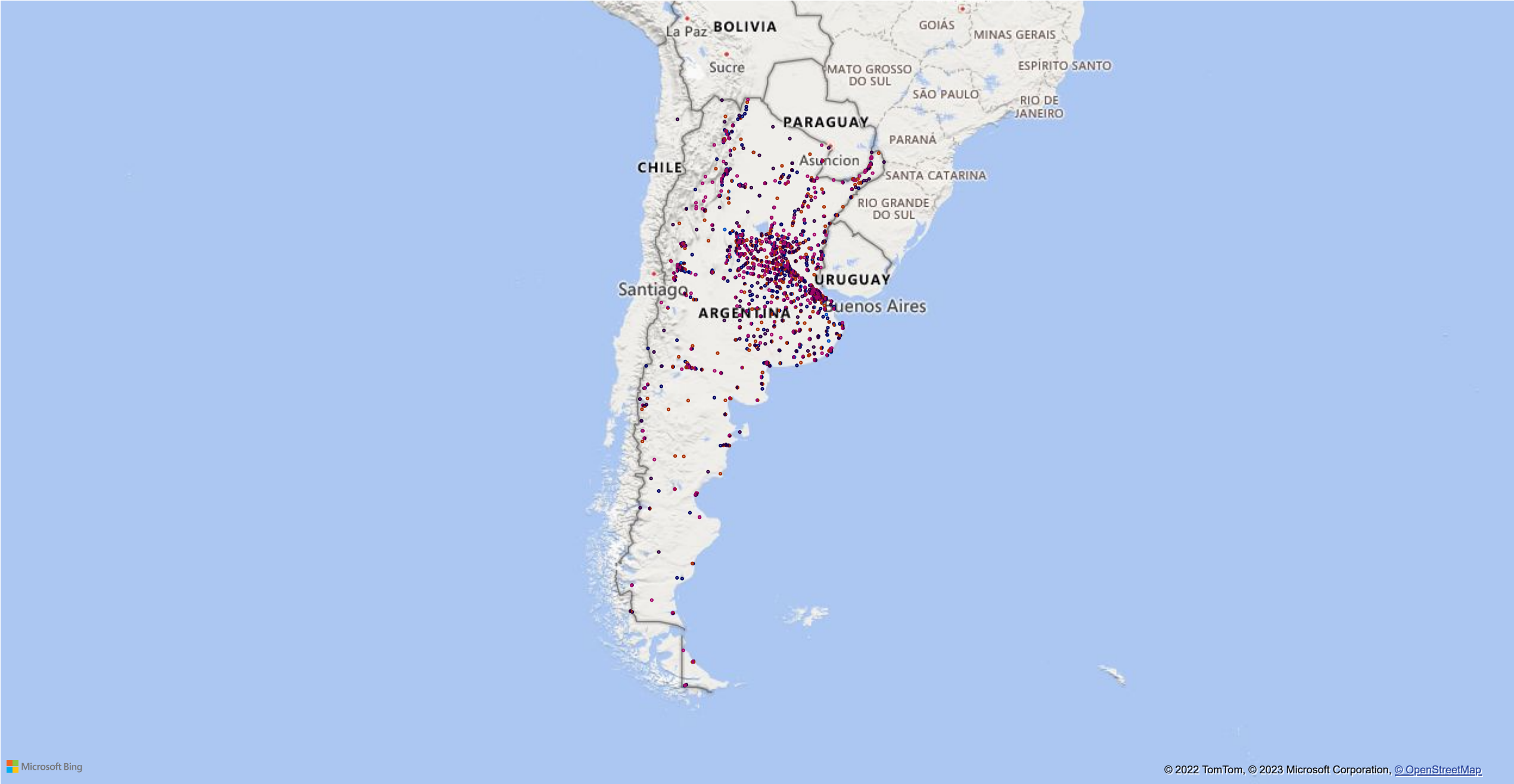


## Submission Count by Year

Year ▲	CNG	Diesel (1500 PPM or more)	Diesel (50 PPM or less)	Gasoline (92 to 95 Octane)	Gasoline (95 Octane)	Total
2001			1			1
2002		2	1	1		4
2003					1	1
2004		1	1	1	1	3
2005	1					1
2006		1				1
2007					1	1
2008		1			1	2
2009		1				1
2010		2				2
2012		1			1	2
2013		1	1	1	1	4
2014	2			1		3
2015		1	2	1	1	5
2016	52	3	2	2	3	62
2017	440	698	814	918	953	1953
2018	590	1920	2294	2165	2250	3589
2019	577	1919	2023	2079	2109	3823
2020	488	1319	1368	1619	1616	3517
2021	860	1201	1303	1448	1423	3798
2022	1054	1436	1771	1166	1337	3242
2023	154	426	437	414	459	1394
<b>Total</b>	<b>2945</b>	<b>7211</b>	<b>8265</b>	<b>7051</b>	<b>7735</b>	<b>11044</b>

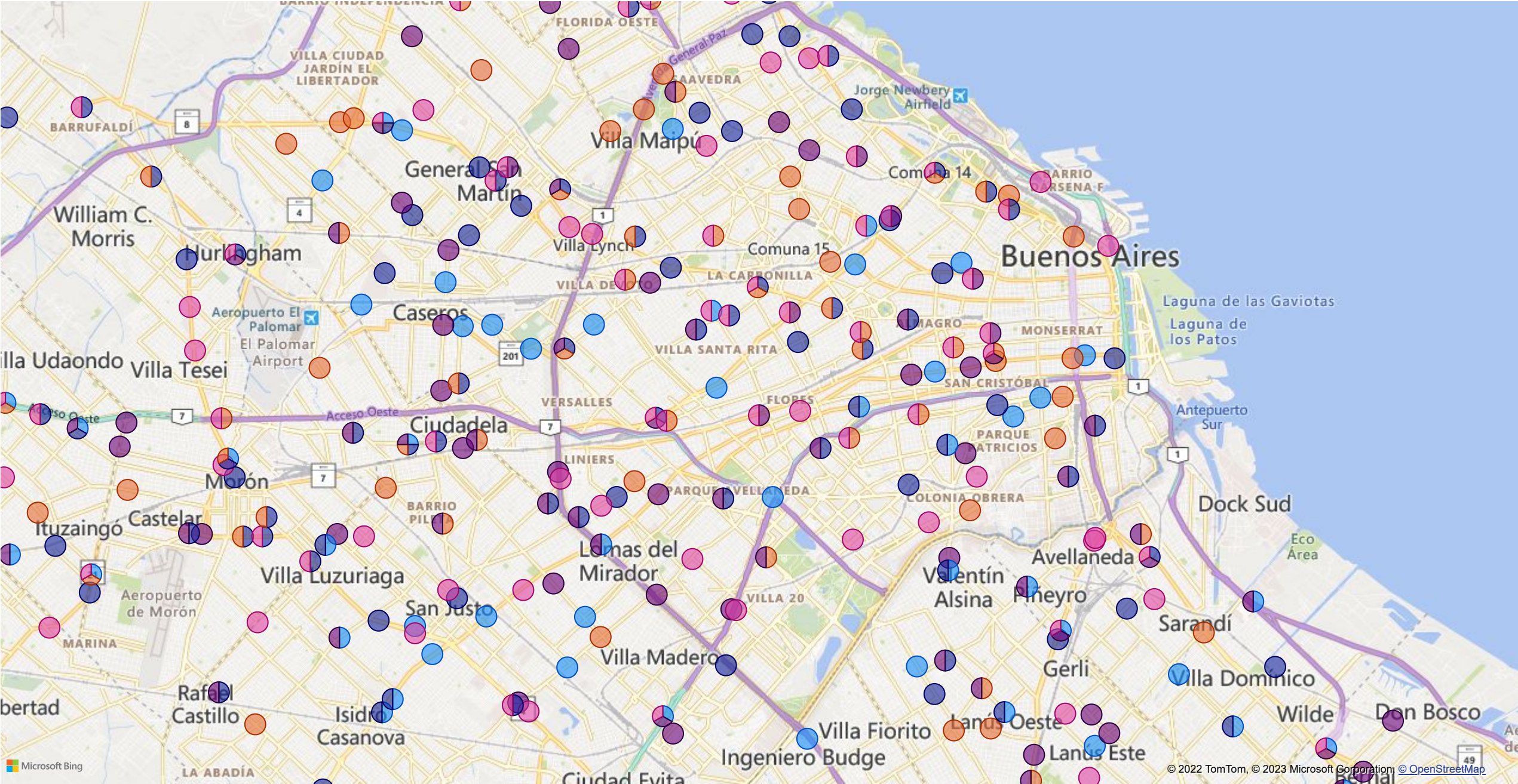
# Participating Fuel Stations

**Fuel Type** ● CNG ● Diesel (1500 PPM or more) ● Diesel (50 PPM or less) ● Gasoline (92 to 95 Octane) ● Gasoline (95 Octane)





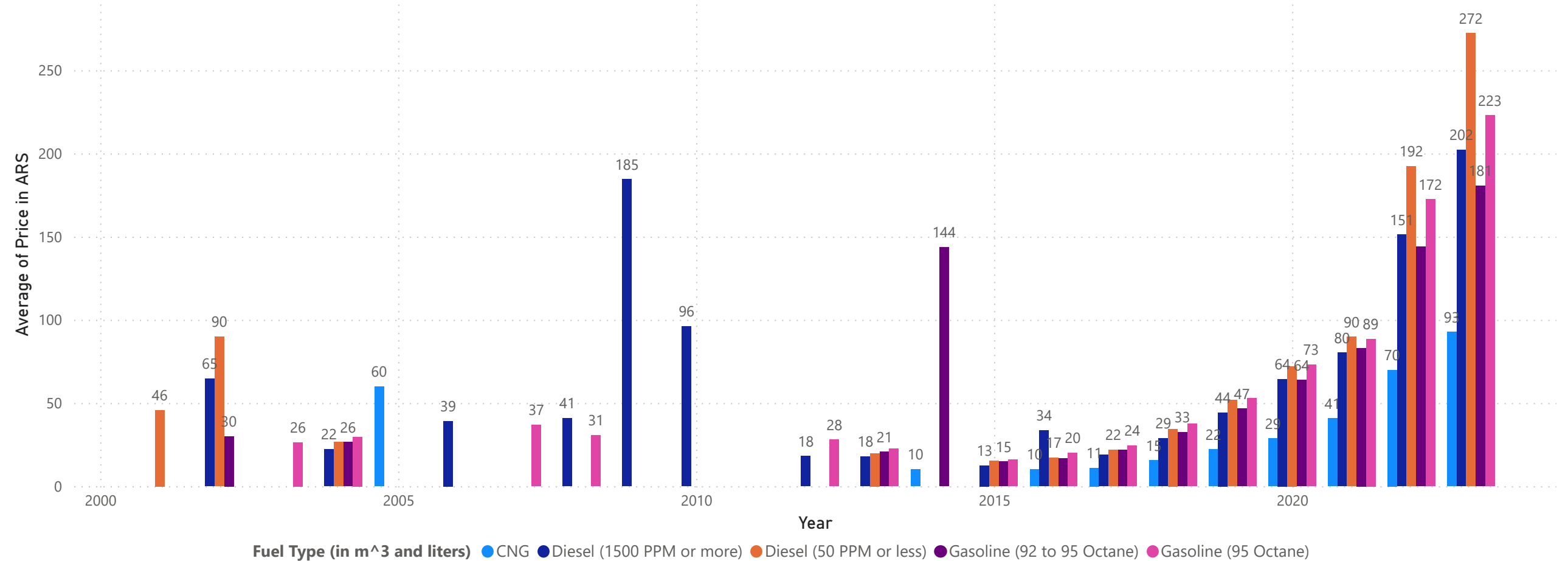
Participating Fuel Stations - Buenos Aires



**Fuel Type** ● CNG ● Diesel (1500 PPM or more) ● Diesel (50 PPM or less) ● Gasoline (92 to 95 Octane) ● Gasoline (95 Octane)



Price Average in ARS by Year and Fuel Type (2001 to 2023)



Price Average in ARS by Year and Fuel Type (2016 to 2023)

