

Ecommerce Sales Dashboard

Quarter

Qtr 1

Qtr 2

Qtr 3

Qtr 4

State

All

438K

Sum of Amount

5615

Sum of Quantity

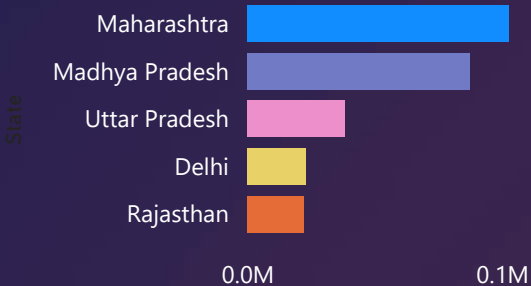
37K

Sum of Profit

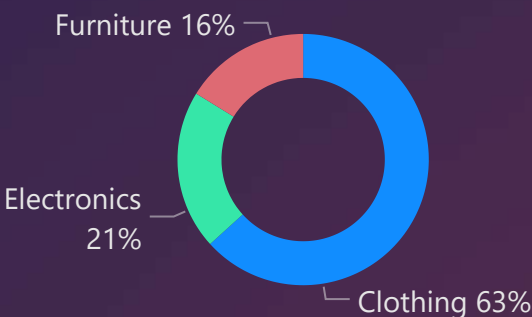
121K

Sum of AOV

Top States




Quantity by Category



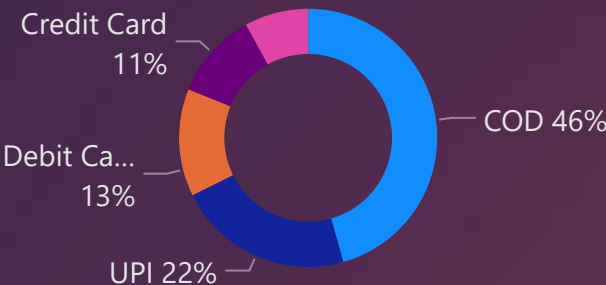
Profit by Month



Top Customers



Quantity by Payment Mode



Profit by Sub-Category

