

# Credit Card Transaction Report

Revenue

57M

Total Interest

8.0M

Trans Amount

45.5M

Trans Count

667.2K

Q4

Q3

Q2

Q1

Week Start Date

All

Low

Med

High

Gold

Silver

Blue

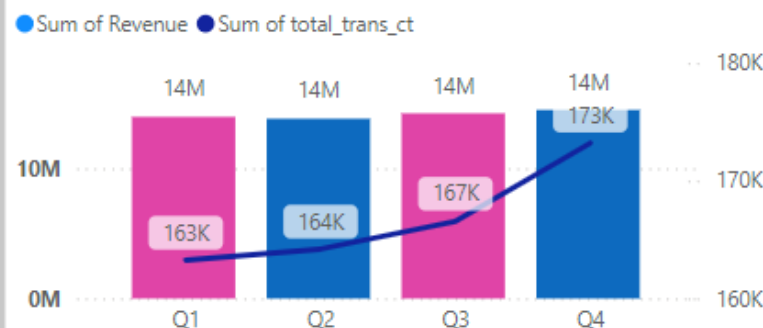
Platinum

F

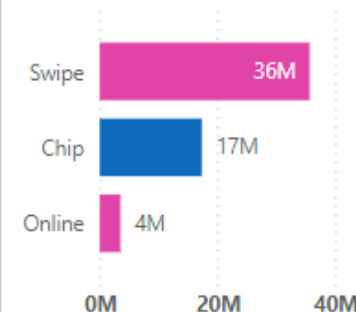
M

card_category	Sum of Revenue	Sum of total_trans_amt	Sum of interest_earned
Silver	5659109	4647596	821923
Platinum	1135608	953314	161629
Gold	2533682	2091362	384755
Blue	47188612	37840749	6614173
Total	56517011	45533021	7982480

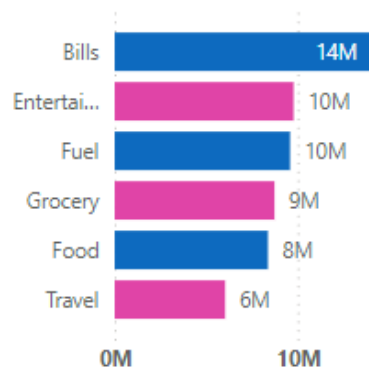
QTR Revenue and Total trans Count



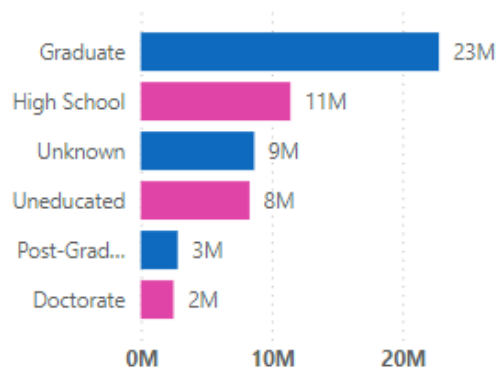
Revenue by Card\_Mode



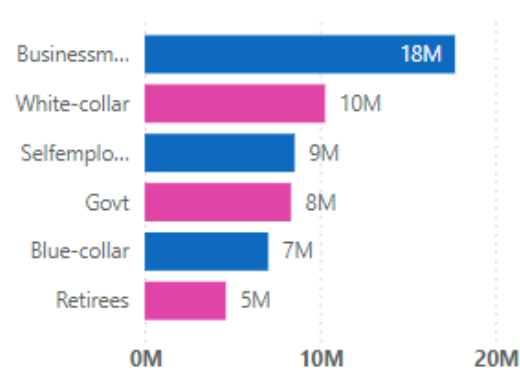
Revenue by Expenditure



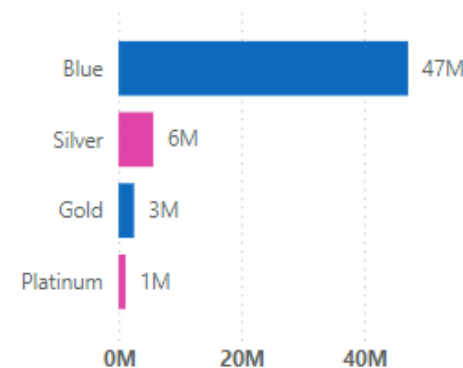
Revenue by Education



Revenue by Job



Revenue by Card



# Credit Card Customer Report

Revenue

57M

Total Interest

8.0M

Income

587.6M

CSS

3.19

Q4

Q3

Q2

Q1

All

Swipe

Online

Chip

M

F

31M

26M

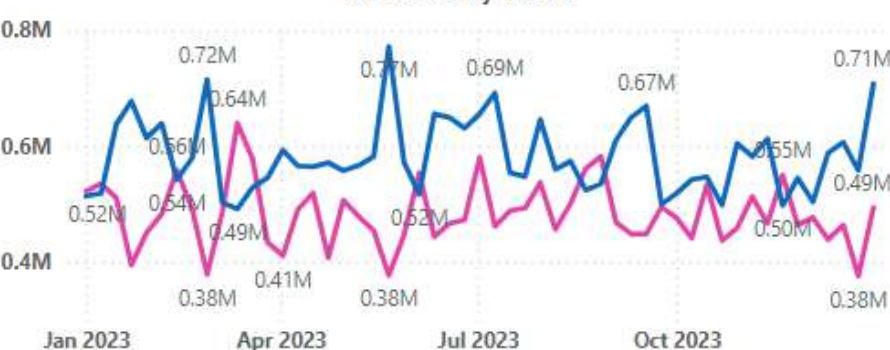
Gold

Silver

Blue

Platinum

Revenue by Week

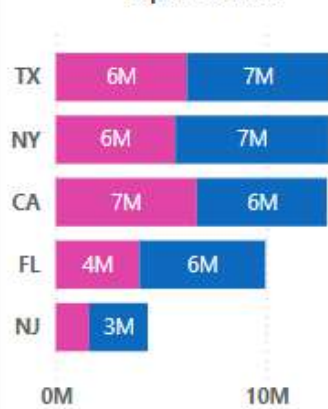


Revenue by Age Group

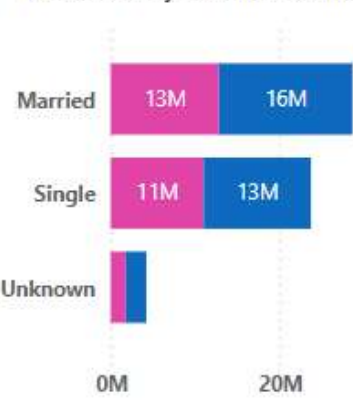


customer_job	Sum of Revenue	Sum of income	Sum of interest_earned
Retirees	4617448	49619308	641692
Blue-collar	7040606	73516911	967751
Govt	8335534	90834727	1182231
Selfemployeed	8542826	77659931	1141510
White-collar	10283124	105618475	1464691
Businessman	17697472	190350431	2584604
Total	56517011	587599783	7982480

Top 5 States



Revenue by Marital Staus



Revenue by Income



Revenue by Dependent count



Revenue by Education

