



# Shopee Code League Briefing Session

8 June 2020

*We will be starting at 6pm (GMT+7) / 7pm (GMT+8) sharply.*

# Agenda

**01** About Shopee Code League 2020

**02** Competitions

**03** Points System

**04** The Leaderboard

**05** Prizes for Each Category

**06** Training Workshops

**07** Weekly Announcements

**08** Telegram Channel

**09** Kaggle

**10** Hackerearth

**11** FAQs

**12** Live Q&A



# 01 | About Shopee Code League 2020

**2**

**Months from 8  
Jun to 1 Aug**

**8**

**Competitions  
Every Saturday**

**50+**

**Training  
Workshops**



# 02 | Competitions

## 8 Competitions | Problem Statements

Week	Start Date	Day	End Date	Day	Duration	Title	Type	Platform
1	13 June	Sat	13 June	Sat	3 hours	Order Brushing	Data Analytics	Kaggle
2	20 June	Sat	4 July*	Sat	2 weeks	Product Detection	Data Science	Kaggle
3	27 June	Sat	27 June	Sat	3 hours	Short Contest #1	Algorithm	HackerEarth
4	4 July	Sat	1 August*	Sat	3 weeks	Title Translation	Data Science	Kaggle
5	11 July	Sat	11 July	Sat	3 hours	Logistics	Data Analytics	Kaggle
6	18 July	Sat	1 August*	Sat	2 weeks	Sentiment Analysis	Data Science	Kaggle
7	25 July	Sat	25 July	Sat	3 hours	Marketing Analytics	Data Analytics	Kaggle
8	1 August	Sat	1 August	Sat	3 hours	Short Contest #2	Algorithm	HackerEarth

\*Data science competitions will end at 10.59pm (GMT+7) / 11.59pm (GMT+8).



# 02 | Competitions

## IMPORTANT NOTE:

- All competitions start at **1pm (GMT+7) / 2pm (GMT+8)**  
(GMT+7 = ID, TH, VN; GMT+8 = SG, MY, PH, TW, CN)
- Important **administrative briefing 1 hour before** the start of each competition
- Competition link (with the page and details) will be revealed on **Zoom chat real-time**
- Competition link (with the page and details) will be revealed on Telegram Group Chat thereafter



# 02 | Competitions

## HOW TO PREPARE?

### LIST OF RESOURCES IN ADMIN GUIDE

- Online Learning Platforms
- Understanding Data Science Models
- Engineering Algorithm Questions

### PAST COMPETITION RESOURCES

- I'm the Best Coder 2019!
- National Data Science Challenge 2019



# 02 | Competitions

## HOW TO TAKE PART?

### STEP 1

Look out for the competition admin details on our Weekly Announcement Newsletter



### STEP 2

Join us for the Competition Briefing Session for important information about the competition



### STEP 3

Make sure you are on Zoom briefing and Telegram Group Chat to receive the Competition link!



# 03 | Points System

## HOW TO GAIN POINTS?

- Each online competition carries **different points**.
- Each team's entry in respect of the online competitions and/or online algorithm questions will be evaluated and points are awarded accordingly.
- Participation in the various online competitions and/or online algorithm questions can increase accumulation of points of each team.





# 03 | Points System

## AN EXAMPLE

Competition #1: Order Brushing	
Tiers	Points
0 to 0.25	5
>0.25 to 0.5	10
>0.5 to 0.75	15
>0.75 to <1	20
1	25

- Each competition will have a **different range of tiers and points**
- Keep a lookout for our **weekly announcement newsletter** to be updated with the point system for each competition




# 04 | The Leaderboard

## HOW TO WIN?

Each team's **total accumulation of points** will determine its **team's ranking** on the Competition's leaderboard

### OPEN CATEGORY

TOP 10




4  
6  
8  
10

5  
7  
9

### STUDENT CATEGORY

TOP 10



4  
6  
8  
10

5  
7  
9



# 05 | Prizes for Each Category



Second Prize  
SGD 2,000



First Prize  
SGD 3,000



Third Prize  
SGD 1,000

4<sup>th</sup> SGD 800

5<sup>th</sup> SGD 800

6<sup>th</sup> SGD 800

7<sup>th</sup> SGD 800

8<sup>th</sup> SGD 500

9<sup>th</sup> SGD 500

10<sup>th</sup> SGD 500

Special cash prize of SGD 500 will be awarded to the top female coding team in each category!\*



# 05 | Prizes for Each Category

## IMPORTANT NOTE:

- Only a maximum of three teams (formed with Participants of same nationalities across all of teams) can qualify as part of the Top 10 teams in each category.
- Teams that are tied will be ranked jointly on the Competition's leaderboard. Subsequent rank(s) below will be left vacant depending on the number of teams ranked jointly.



# 06 | Training Workshops

**50**  
Over Training  
Workshops



{<coding:lab>



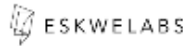
UpLevel



WE MAKE IT  
ZYMPLE



EdWINGS



**Training Workshops  
released each Week**

by our Training Partners  
across the region & Shopee  
Tech team



# 06 | Training Workshops

## HOW TO TAKE PART?

**STEP 1**

Look out for Training Workshop details released weekly on our website



**STEP 2**

Look out for the Training Workshops in our Weekly Announcements Newsletter sent every Tues and Thurs.



**STEP 3**

Sign up by Fri, 5pm (GMT+7) / 6pm (GMT+8). Wait for our confirmation email (at least 1 day before)\*.



**STEP 4**

Upskill and learn from our workshops!

\*Due to overwhelming response, it may close earlier. If you do not see the training workshops anymore on the registration form, this means that the training workshop is FULL.



# 07 | Weekly Announcements



- Contains important updates
  - Upcoming Competition Details
  - Training Workshops and Registration
  - Leaderboard
- Sent twice a week (Tues, Thurs)
- **DO NOT** unsubscribe



# 08 | Telegram Channel

Scan the QR Codes to join the channel according to your category.



JOIN CHANNEL



JOIN CHANNEL



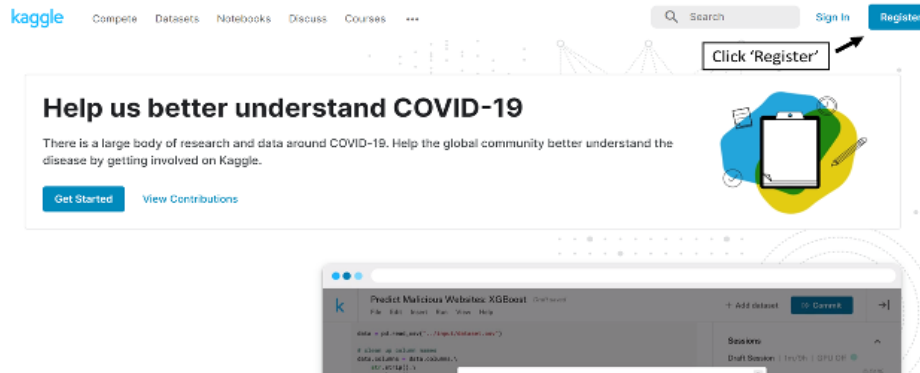
More detailed instructions on how to join us on Telegram can be found in our **Administrative Guide V2**





# 09 | Kaggle

**Register for Individual Kaggle Account**  
**1 individual = 1 Kaggle Account** <https://www.kaggle.com/>




Refer to the Kaggle Admin Guide in the Weekly Announcement Newsletter.



# 10 | Hackerearth

More details for Hackerearth Account will be released later.

**1 team = 1 Hackerearth Account**

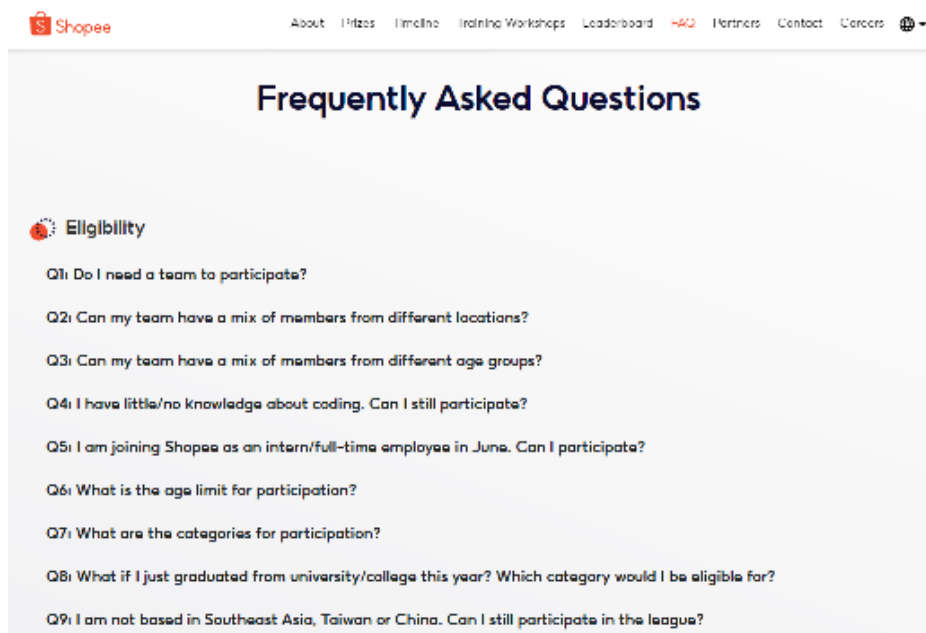


Refer to the Hackerearth Admin Guide in the Weekly Announcement Newsletter.



# 11 | Frequently-Asked Questions (FAQs)

Please visit: <https://careers.shopee.sg/codeleague/#faq>



The screenshot shows the Shopee Code League 2020 Frequently Asked Questions page. At the top, there is a navigation bar with links: About, Prizes, Timeline, Training Workshops, Leaderboard, FAQ (highlighted in red), Partners, Contact, and Careers. Below the navigation bar, the title "Frequently Asked Questions" is centered. Underneath, there is a section titled "Eligibility" with a list of nine questions (Q1-Q9) regarding team requirements, participation eligibility, and geographical restrictions.

**Shopee** About Prizes Timeline Training Workshops Leaderboard **FAQ** Partners Contact Careers

## Frequently Asked Questions

### Eligibility

- Q1: Do I need a team to participate?
- Q2: Can my team have a mix of members from different locations?
- Q3: Can my team have a mix of members from different age groups?
- Q4: I have little/no knowledge about coding. Can I still participate?
- Q5: I am joining Shopee as an intern/full-time employee in June. Can I participate?
- Q6: What is the age limit for participation?
- Q7: What are the categories for participation?
- Q8: What if I just graduated from university/college this year? Which category would I be eligible for?
- Q9: I am not based in Southeast Asia, Taiwan or China. Can I still participate in the league?



# 12 | Live Q&A

**COMPETITION DETAILS**

**TRAINING WORKSHOPS**

**OTHERS**



# 12 | Live Q&A - Competition Details

Q: Other than Python, can we use other programming languages?

A: Yes! The most popular languages (Python, Java, Javascript, C, C++, Golang, R) are supported for the competition. You may use any language you prefer where applicable.



# 12 | Live Q&A - Competition Details

Q: I already have Kaggle account. Can I use what I have? Will there be any username differences?

A: Yes! The individual username will not have any impact on the competition. However, the team name used in the competition must be the same as what you have registered.



# 12 | Live Q&A - Competition Details

Q: For each competition, do we need all team members to participate in the Competition together?

A: Not necessary! However, we encourage all team members to participate so that you can learn and have fun together. More brains coming together can also solve the problems faster!



# 12 | Live Q&A - Competition Details

Q: Is there a certification at the end of the competition?

A: Yes, an online certificate will be provided at the end of the Shopee Code League to all participants.





# 12 | Live Q&A - Competition Details

Q: I cannot find any details of the Competition on the website at the moment. How do I participate?

A: The competition link will only be released on zoom real-time and on the Telegram chat thereafter. The administrative details will be released in the Weekly Announcement Email.



# 12 | Live Q&A - Training Workshops

Q: What happens if I miss the training workshop?

A: Each training workshop is only conducted once. However, a similar topic provided by another training partner could be conducted later. So do look out for our Weekly Announcement Newsletter for the details and sign-ups!



# 12 | Live Q&A - Training Workshops

Q: Can we join more than one training workshop?

A: Yes! We encourage you to join as many training workshops as possible! The workshops are free.



# 12 | Live Q&A - Others

Q: Are we required to enable webcam and microphone during training workshop and/or competition?

A: No, you are not required to do so! Read our Terms & Conditions for more information. <https://careers.shopee.sg/codeleague/pdf/terms-and-conditions.pdf>



# 12 | Live Q&A - Others

Q: Can I still make amendments to the team registration?

A: Yes! Please send in all your amendment requests to [https://techatshopee.formstack.com/forms/shopee\\_code\\_league\\_amendments\\_form](https://techatshopee.formstack.com/forms/shopee_code_league_amendments_form). Please do so by 26 June.



# Final Recap

- 1) Check out our Weekly Announcement Newsletters
- 1) Join our Competitions happening every Saturday, at 1pm (GMT+7) / 2pm (GMT +8)
- 1) Attend as many Training Workshops as possible to upskill yourself





**Thank You &  
All the Best!**