

HR ANALYTICS DASHBOARD

TOTAL EMPLOYEES

1470

ATTRITION COUNT

237

ATTRITION RATE

16%

ACTIVE EMPLOYEES

1233

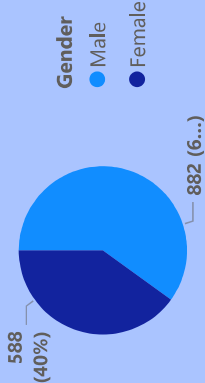
AVERAGE AGE

37

Female

Male

Count of Job Role by Gender



Divorced

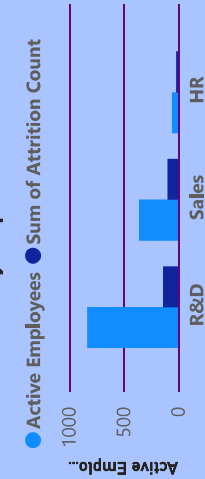
Married

Single

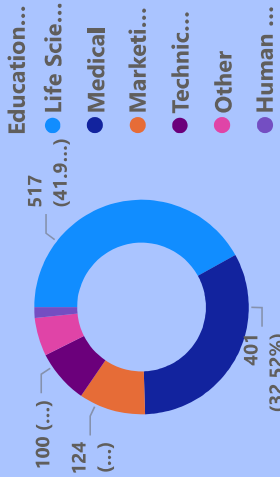
Average of Monthly Income by Job Role



Active Employees and Sum of Attrition Count by Department



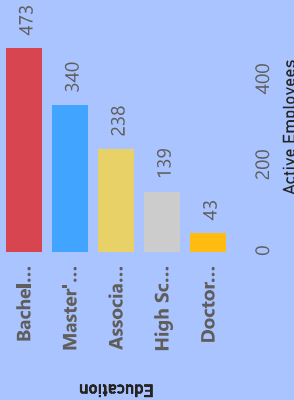
Active Employees by Education Field



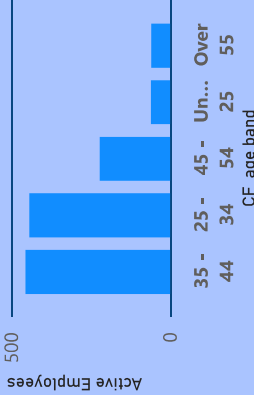
Performance Rating by Department



Active Employees by Education



Active Employees by CF_age band



JOB SATISFACTION RATING

Job Role	1	2	3	4	Total
Healthcare Representative	24	17	42	39	122
Human Resources	5	14	10	11	40
Laboratory Technician	36	40	54	67	197
Manager	20	19	26	32	97
Manufacturing Director	24	30	45	36	135
Research Director	15	15	26	22	78
Research Scientist	41	43	75	86	245
Total	223	234	369	407	1233