

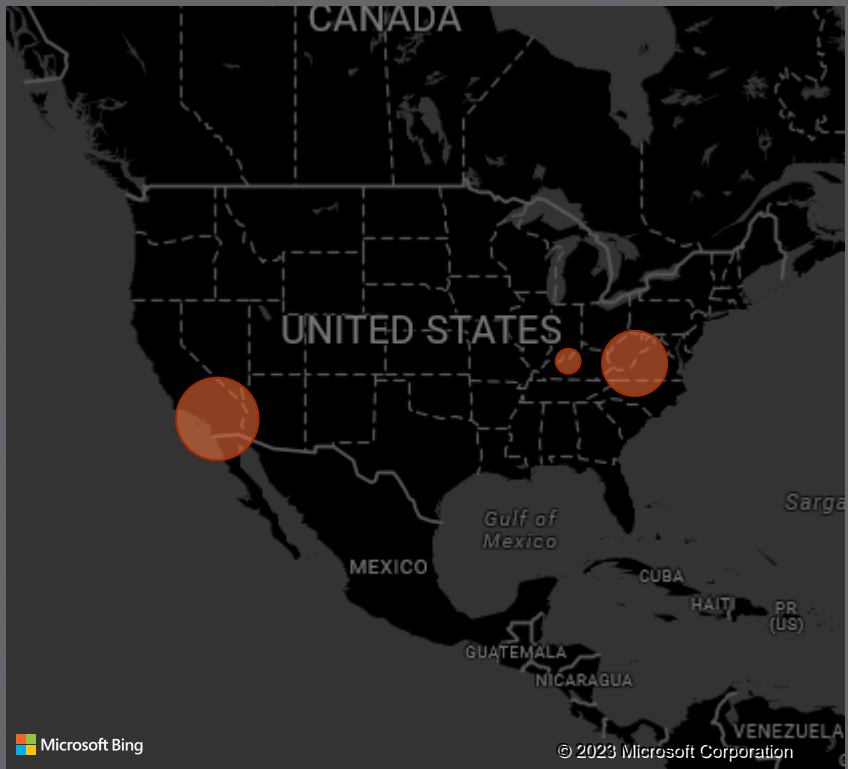
GLOBAL SUPERSTORE SALES REPORT

Sales by Region

A map of the United States with three orange circles of varying sizes representing sales volume in different regions. The largest circle is in the West, the medium circle is in the Northeast, and the smallest circle is in the Midwest. The map includes labels for Canada, United States, Mexico, Gulf of Mexico, Cuba, Haiti, PR (US), Guatemala, Nicaragua, and Venezuela.

Microsoft Bing

© 2023 Microsoft Corporation



A horizontal timeline bar with a dark grey background and rounded ends. It is divided into four equal segments by thin red vertical lines. The segments are labeled with the years 2012, 2013, 2014, and 2015. The year 2013 segment is highlighted with a dark grey background, while the others are white.

2012	2013	2014	2015
------	------	------	------

2012

2013

2014

2015

Return Orders

1079

Sum of Return ...

Sum of Return ...

Sales

\$15.7...

Sum of Sales

Sum of Sales

Quantity

13

Sum of Quantity

Sum of Quantity

Avg Delivery Daya

5


Average of Deli...

Average of Deli...

Sales by Segment

A pie chart titled "Sales by Segment" showing the distribution of sales across three segments. The segments are Consumer (0.15%), Corporate (0.01%), and Home Office (0%). The chart is set against a dark gray background with a light gray border. The segments are represented by blue, orange, and green slices respectively. The Consumer segment is the largest, followed by Corporate, and then Home Office.

Segment	Value	Percentage
Consumer	\$0M	0.15%
Corporate	\$0.01M	0.01%
Home Office	\$0M	0%

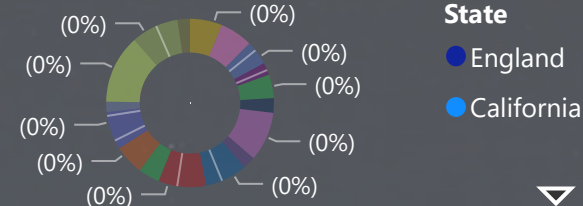


Sales by State and Profit

State


- England
- California

(0%) (0%) (0%) (0%) (0%) (0%) (0%) (0%) (0%) (0%) (0%) (0%) (0%) (0%) (0%) (0%)



Top 5 Loss Products

Product Name	Loss Amount
Chromcraft...	-1.5K
Hon Round...	-1.2K
Chromcraft...	-1.0K
Bevis Confe...	-1.8K



Top 5 Profit Products

Product Name	Profit (K)
Fellowes PB...	8.5
Okidata Ink...	4.5
Canon PC10...	4.5
Rogers Lock...	4.5



Top 10 Customers

Customer	Sum of Profit (K)
Ellis Ba...	3.4
Fred H...	3.2
Christo...	3.2
Susan ...	2.9
Harry ...	2.8
Shirley...	2.8
Mike G...	1.9
Natalie...	2.4
Joel Je...	2.3
Christi...	2.1

