

Ecommerce Sales Analytics Dashboard

438K

Sum of Amount

37K

Sum of Profit

5615

Sum of Quantity

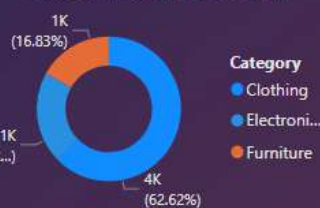
121.01K

Sum of AOV

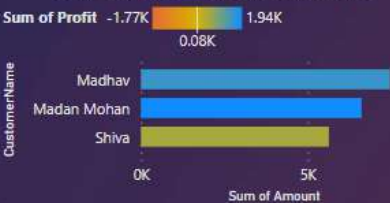
Sum of Amount by State



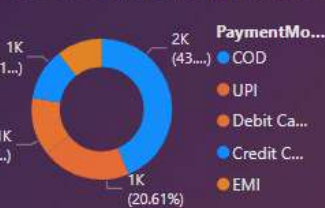
Sum of Quantity by Category



Sum of Amount by CustomerName



Sum of Quantity by PaymentMode



Sum of Profit by Month



Sum of Profit by Sub-Category

