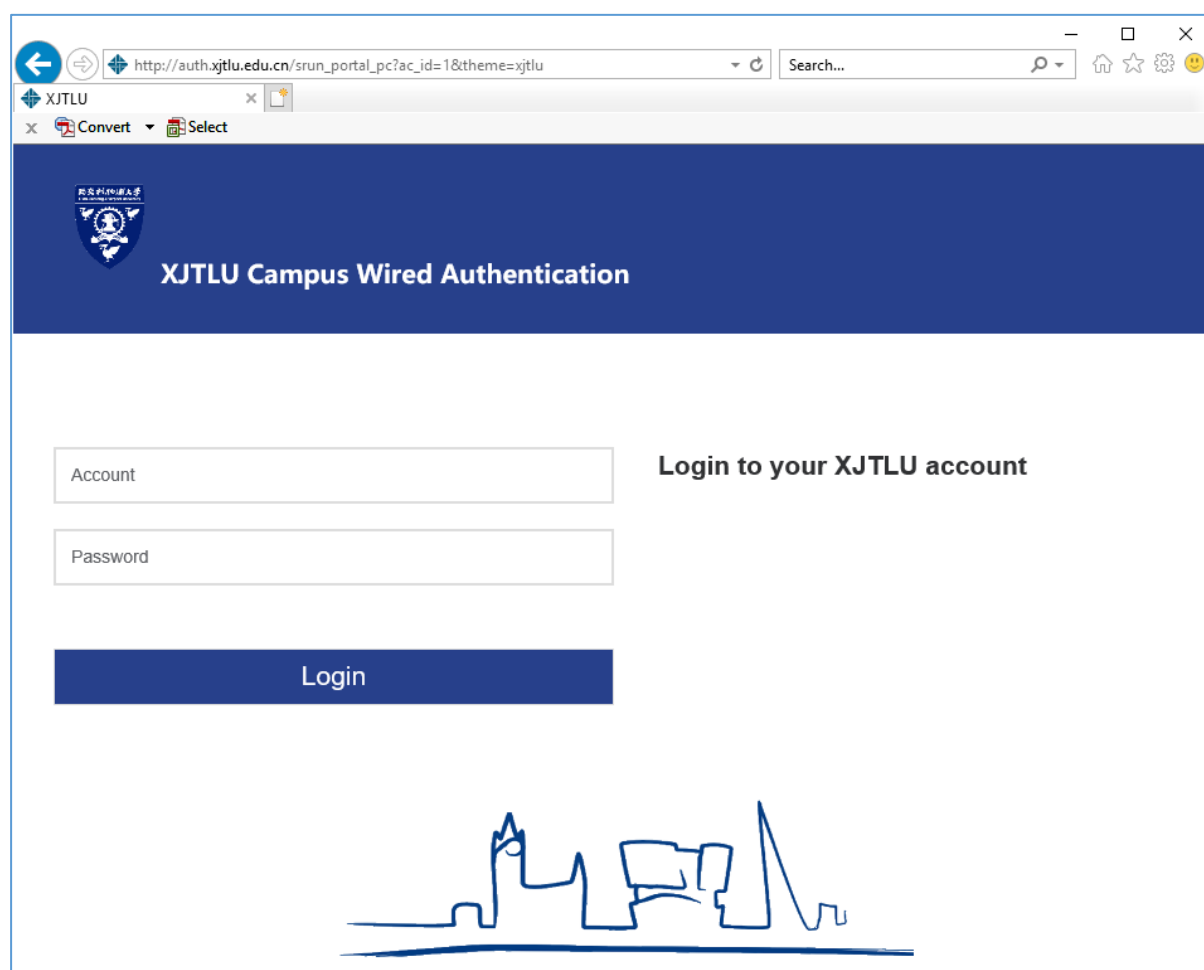


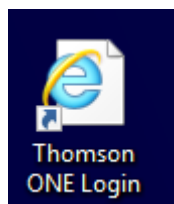
How to access ThomsonONE on this computer

1. Access <http://auth.xjtlu.edu.cn/> and login with your XJTLU account

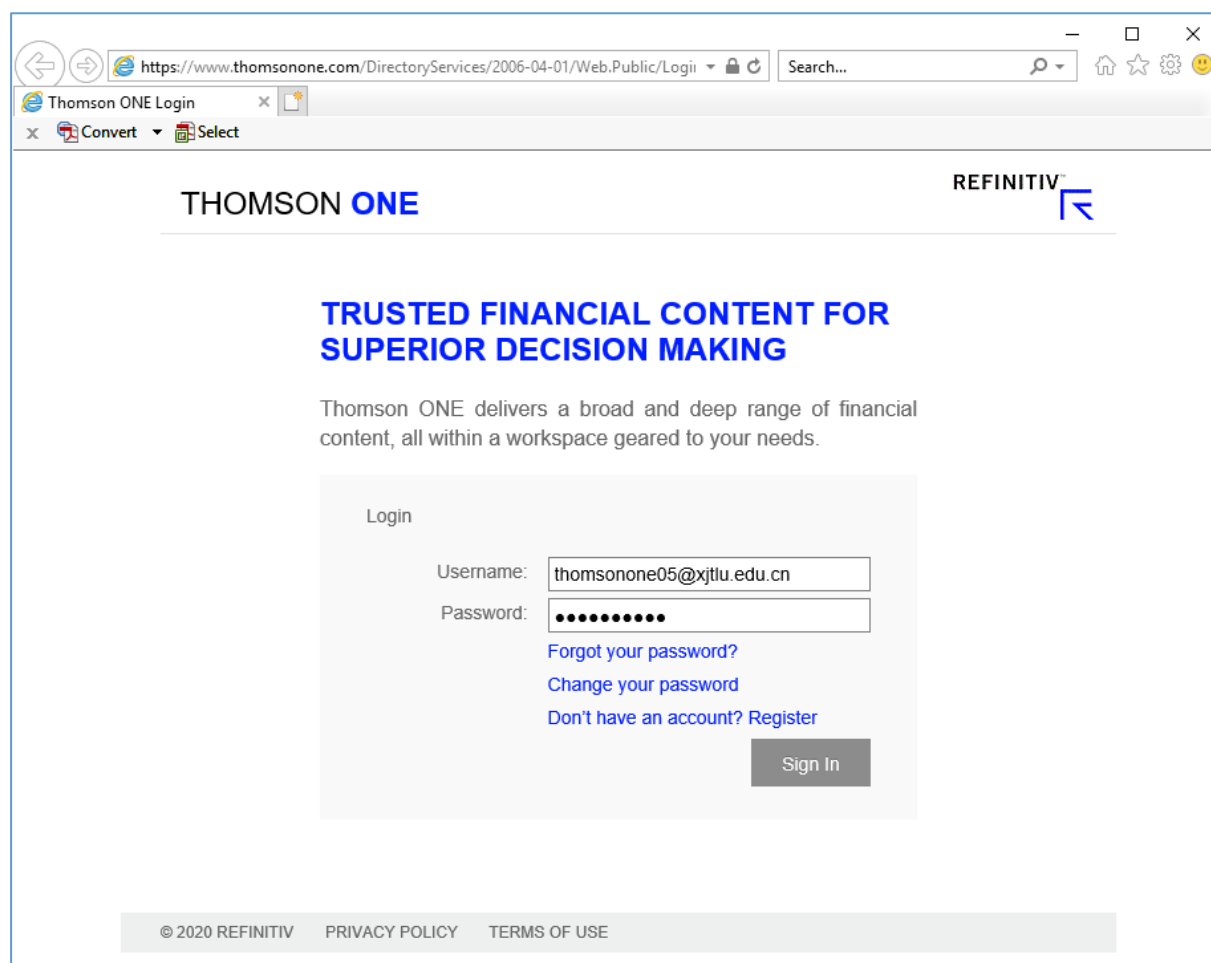


The screenshot shows a web browser window with the address bar displaying http://auth.xjtlu.edu.cn/srun_portal_pc?ac_id=1&theme=xjtlu. The page has a blue header with the XJTLU logo and the text "XJTLU Campus Wired Authentication". Below the header, there is a login form with two input fields: "Account" and "Password". To the right of the "Account" field, the text "Login to your XJTLU account" is displayed. Below the input fields is a blue "Login" button. At the bottom of the page, there is a blue line-art illustration of a city skyline.

2. Double click "Thomson ONE Login" shortcut on desktop

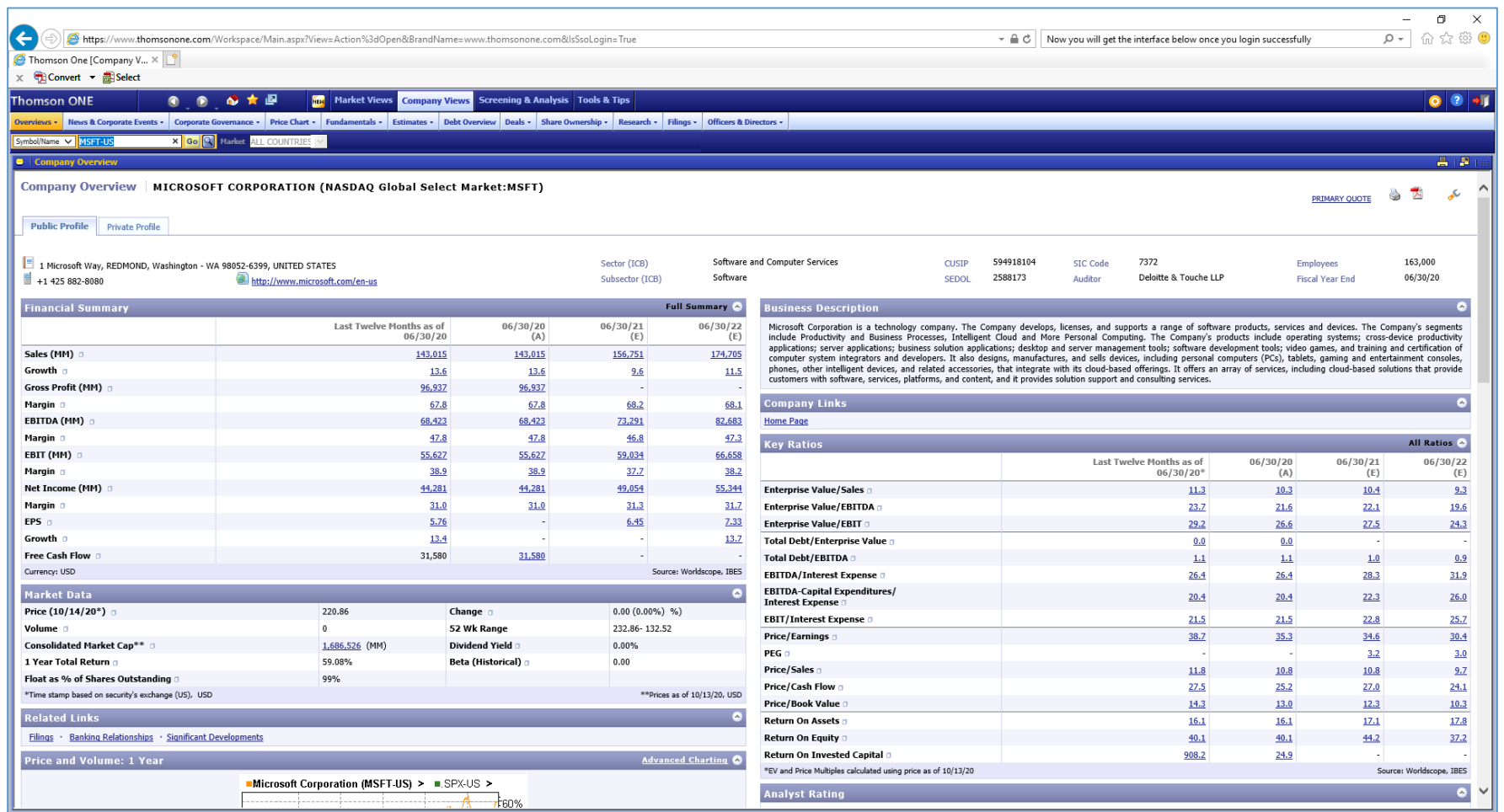


3. Keep the existing Username and Password then click "Sign In"



The screenshot shows a web browser window with the address bar displaying <https://www.thomsonone.com/DirectoryServices/2006-04-01/Web.Public/Login>. The page has a white header with the "THOMSON ONE" logo on the left and the "REFINITIV" logo on the right. Below the header, there is a blue banner with the text "TRUSTED FINANCIAL CONTENT FOR SUPERIOR DECISION MAKING". Below the banner, there is a paragraph of text: "Thomson ONE delivers a broad and deep range of financial content, all within a workspace geared to your needs." Below the text, there is a login form with a "Login" label. The form has two input fields: "Username:" with the value "thomsonone05@xjtlu.edu.cn" and "Password:" with a masked password "••••••••". Below the input fields, there are three links: "Forgot your password?", "Change your password", and "Don't have an account? Register". Below the links is a grey "Sign In" button. At the bottom of the page, there is a footer with the text "© 2020 REFINITIV PRIVACY POLICY TERMS OF USE".

4. Now you will get the interface below once you login successfully



5. Don't forget to log off Windows account once you finished using ThomsonONE on this PC.

Technical support from THOMSON REUTERS (for any issue about ThomsonONE usage)

Contact Phone: 400-881-1408

Could not access ThomsonONE account on this PC?

Contact MITS Office (call 0512-88161266 or send mail to Yubin.Gu@xjtlu.edu.cn)

