

Instructions for filling online Application Form of Civil Services (Preliminary) Examination –2023

Important

- All Candidates are advised that before filling the CS(P)/IFoS (P) Examination, 2023 application, they must register themselves through **ONE TIME REGISTRATION (OTR)** using the URL <https://www.upsconline.nic.in>
- Before applying for the CS(P)/IFoS (P) Examination, the candidates are requested to check their eligibility (w.r.t. minimum educational qualification, age etc.) given in the **Notice of the Examination** available on Commission's website.
- Candidate should have details of one Photo ID Card viz. Aadhaar Card/Voter Card/PAN Card/Passport/Driving License/Any other Photo ID Card issued by the State/Central Government. The details of this Photo ID Card will have to be provided by the candidate while filling up the online application form. This Photo ID Card will be used for all future referencing and the candidate is advised to carry this Photo ID Card while appearing for Examination/Personality Test.
- The candidates who are required to pay the examination fee must ensure that the fee is paid by them. The examination fees once paid, either for Civil Services Examination or Indian Forest Service Examination will not be refunded under any circumstances. It may also be noted that the fee once paid for one application is not allowed to be adjusted against another application.
- Candidates appearing in CS(P) Examination, 2023/Indian Forest Service (P) Examination, 2023 will be required to indicate information such as (a) detail of centers for Civil Services (Main) Examination and Indian Forest Service (Main) Examination (if opted) (b) Optional subject to be selected for the examination, (c) Medium of Examination for Civil Services (Main) Examination, (d) Medium of Examination for Optional Subject if he/she chooses any Indian Language as the Medium of Examination for Civil Services (Main) Examination and (e) compulsory Indian Language for Civil Services (Main) Examination at the time of the filling up online application itself.
- While filling in his/her Application Form, the candidate should carefully decide about his/her choice of centre for the Examination. If any candidate appears at a centre other than the one indicated by the Commission in his/her Admit Card, the papers of such a candidate will not be evaluated and his/her candidature will liable to cancellation.
- Suitable provisions for information regarding use of scribes by the Candidates (PwBD/PwD) who are eligible to avail the facility of scribe (as prescribed in the Rules) have been made in the online application at the time of the initial online application itself.
- Applicants are requested to note that before filling the online application they may have a careful look on the common reasons where an applicant's online application is being rejected by the Commission. Applicants are therefore advised to be careful enough so that chances of their applications being rejected are minimized to the best possible extent and their effort is not lost due to the reasons which can be avoided by them if they remain slightly more careful while submitting their application to the Commission.

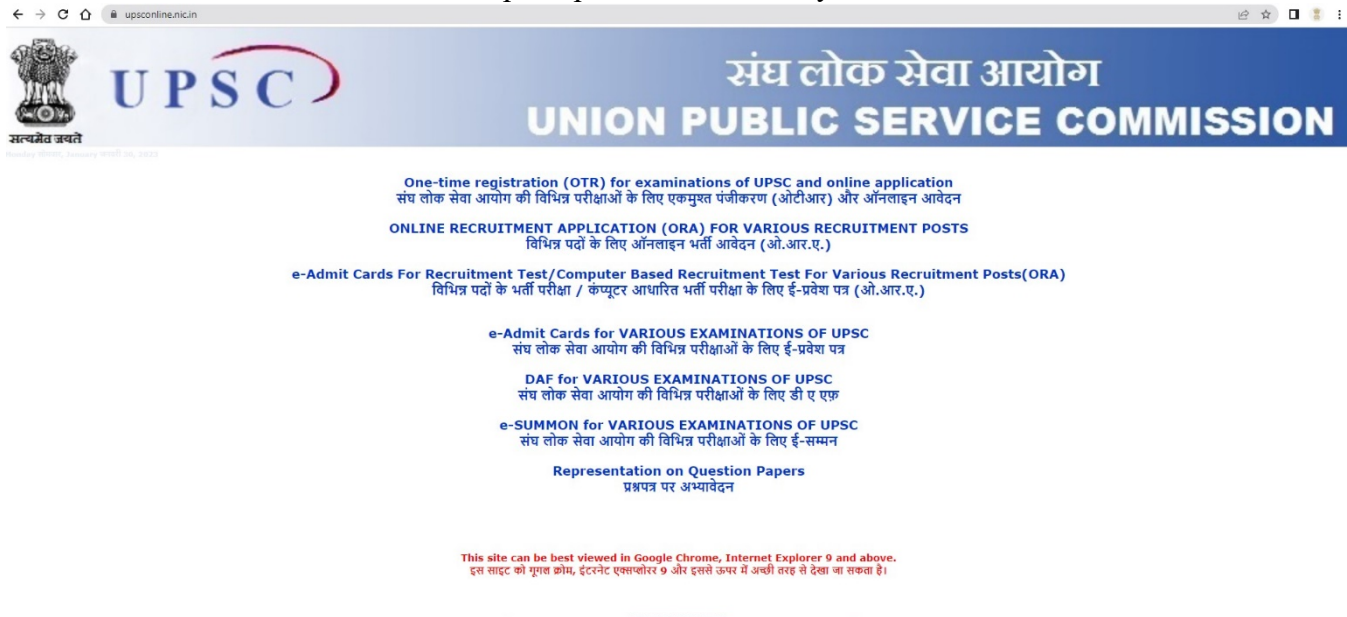
The Experience of Commission (UPSC) shows that major rejection happens due to the following reasons: -

- a) Application being rejected on the grounds of bad quality of submitted photograph.
- b) Application being rejected on the grounds of bad quality of submitted signature.
- c) Application being rejected on the grounds of swapping of photograph with that of signature.
- d) Only PART-I of the application is submitted to the Commission and thus their application is incomplete because of non-submission of PART-II.
- e) Fee Payment details against one application has been submitted to another application ID (Fee once paid against one application, is not allowed to be adjusted against another application*).
- f) Applicant having submitted PART-I, but failing to complete Part-II registration. Applicant must complete Part-II registrations by uploading appropriate photograph and signature, paying admissible fee and giving his choice of examination centre for CSP.
- g) Application being rejected on the grounds of non-submission of payment proof to the Commission within specified time in case of fictitious payment
*cases (which are intimated to the applicant through e-mail as well as published on the website of the Commission within 2 weeks after the last date of receipt of online application).

*Fictitious payment cases are those cases for which the Commission does not receive any information from the bank authorities to which the applicant has claimed to have deposited his/her fees.

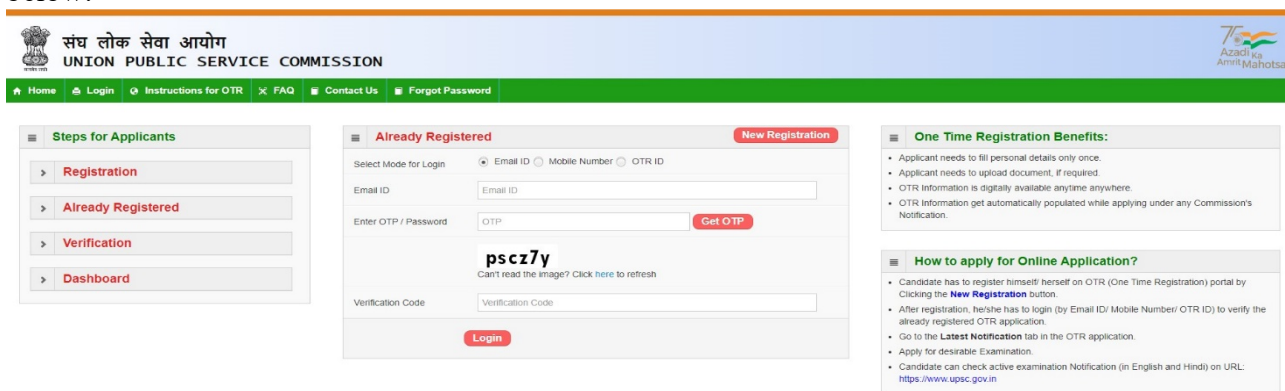
Instructions For Filling Online Application Form for CIVIL SERVICES (PRELIMINARY) Examination 2023

1. Applicants are advised to carefully go through the detailed Notice No.05/2023- CSP & 06/2023-IFS, which can be viewed on the website of the Commission (<https://www.upsc.gov.in/>) as well as on the website <https://upsconline.nic.in/>
2. Go to Website / URL <https://upsconline.nic.in> in your browser.



(Sample Image)

3. Click on “ONE-TIME REGISTRATION (OTR) FOR EXAMINATIONS OF UPSC AND ONLINE APPLICATION” link. This will take to the sample screen displayed below:



(Sample Image)

4. If you have **NOT** registered, then go to the “**New Registration**” button and register yourself with personal details & verify the same as given below:
 - 4.1 Name as recorded in the Matriculation/Secondary Examination Certificate. Please do not use any prefix such as Mr. or Ms. etc. unless it consists of only 3 letters as 4 letters are mandatory for NAME field.
 - 4.2 When you enter your name having more than 30 characters in the name column, then Full Name column is automatically displayed below to facilitate the abbreviation of name. Now you can abbreviate your name within 30 characters and fill the abbreviate name in Name column. Do not forget to send a signed written request to Joint Secretary (Examination), UPSC, Dholpur House, Shahjahan Road, New Delhi 110069 by Speed-post or by Fax (011-23387310) giving details of the full name and reasons for abbreviation in this regard; otherwise, your application/candidature may be rejected at a later stage.
 - 4.3 **Gender:** Select from Male/Female/Transgender.
 - 4.4 **Date of Birth:** Date of Birth as recorded in the Matriculation/Secondary Examination Certificate should be filled carefully.

Note: - Candidate should note that only the date of birth as recorded in the Matriculation/Secondary Examination certificate or an equivalent certificate on the date of submission of application will be accepted by the Commission, and no subsequent request for its change will be considered or granted.
 - 4.5 **Father's Name:** Please do not use any prefix such as Shri or Dr. etc.
 - 4.6 **Mother's Name:** Please do not use any prefix such as Smt or Dr. etc.
 - 4.7 **Primary and Alternate Mobile Number & E-Mail ID.**
 - 4.8 **10th Class Roll No. & Security Questions.**
 - 4.9 **After Completion of registration, you will get One Time Registration (OTR)-ID on your Mobile Number and E-Mail ID.**

संघ लोक सेवा आयोग
UNION PUBLIC SERVICE COMMISSION

Home Login Instructions for OTR FAQ Contact Us Forgot Password

New Registration

Provide your basic Information under One Time Registration (OTR)

► Name* Name

► Verify Name* Verify Name

► Full Name Full Name

► Gender* Gender

► Verify Gender* Verify Gender

► Date of Birth* DD/MM/YYYY [DD/MM/YYYY]

► Verify Date of Birth* DD/MM/YYYY [DD/MM/YYYY]

► Father's Name* Father's Name

► Verify Father's Name* Verify Father's Name

► Mother's Name* Mother's Name

► Verify Mother's Name* Verify Mother's Name

► Minority status* Minority status

► Mobile Number* Mobile Number

1. Registration 2. Already Registered 3. Verification 4. Dashboard

Important Instructions For filling Registration Form:

Applicant can submit his/her following details:

- Name and Verify Name
- Full Name, if any
- Gender and Verify Gender
- Date of Birth and Verify Date of Birth
- Father's Name and Verify & Father's Name
- Mother's Name and Verify & Mother's Name
- Minority Status
- Valid Mobile Number (to be used as Login ID)
- Alternate Mobile Number, if any
- Valid Email ID (to be used as Login ID)
- Alternate Email ID, if any
- Board Examination Roll No (Class Xth)
- Security Questions

(Sample Image)

5. If you are already registered then Login with given mode (E-Mail or Mobile with OTP / OTR ID with Password) as displayed below:

The screenshot shows the UPSC login interface. On the left, a sidebar lists 'Steps for Applicants' including Registration, Already Registered, Verification, and Dashboard. The central 'Already Registered' section contains a login form with options for Email ID, Mobile Number, or OTR ID, a password field, a CAPTCHA, and a 'Login' button. On the right, there are sections for 'One Time Registration Benefits' and 'How to apply for Online Application?' with detailed instructions and links.

(Sample Image)

6. After Login Successfully, “**Dashboard**” page will be displayed below:

The screenshot shows the UPSC dashboard after a successful login. The top navigation bar includes links for Dashboard, Withdrawal, Latest Notification, Application Status, Application History, View Profile, and Update/Edit Profile. The main content area is divided into two sections: 'Important Instructions to fill Online Application Form' and 'Recent Activity'.

(Sample Image)

7. For apply examination of CSP, 2023 & IFoS, 2023, click on “**Latest Notification**” tab displayed below:

QTR ID : XXXXXXXXXXXXXXXX69 Welcome, RAM RAM71 (Last Login : 30/01/2023 12:38:08) Latest DAF Change Password Logout

संघ लोक सेवा आयोग
UNION PUBLIC SERVICE COMMISSION

Dashboard Withdrawal Latest Notification Application Status Application History View Profile Update/Edit Profile

Please choose the below Examination applying for:

Examination परीक्षा	Year वर्ष	Notice Number नोटिस संख्या	Notice Date नोटिस की तिथि	Closing Date अंतिम तिथि	Part-I Registration भाग-I पंजीकरण	Part-II Registration भाग-II पंजीकरण
Civil Services (Preliminary) Examination - 2023 (सिविल सेवा (प्रारंभिक) परीक्षा - 2023 (for Civil Services and Indian Forest Service Examinations सिविल सेवा और भारतीय वन सेवा परीक्षाओं के लिए)	2023	05/2023-CSP 06/2023-IFoS	01-02-2023	21-02-2023 UNTIL 1800 hrs / 1800 बजे तक	Update / Edit OTR (One Time Registration) Profile Click Here for PART I / भाग-I के लिए यहां क्लिक करें	Not Active *
* Part-I Registration has not been done yet.		Instructions to the Candidate	English Notification	Hindi Notification		

(Sample Image)

8. “**Click Here for Part I**” registration given against Notice no 05/2023-CSP& 06/2023-IFS. This will lead you to the Part-I Registration Form. The candidates must read the instructions carefully and must agree that he/she has read them. The Part-I Registration is done in 2 steps in which the applicants have to fill in the requisite information, particulars and details asked for.

संघ लोक सेवा आयोग
UNION PUBLIC SERVICE COMMISSION

75
Azadi Ka
Amrit Mahotsav

Civil Services (Preliminary) Examination - 2023
सिविल सेवा (प्रारंभिक) परीक्षा - 2023

Important Instructions to fill Online Application Form
ऑनलाइन आवेदन - प्रपत्र भरने के बारे में महत्वपूर्ण अनुदेश

- Candidates are advised to go through the instructions carefully before filling up the application form.
उम्मीदवारों को सुझाव दिया जाता है कि वे आवेदन प्रपत्र भरने से पूर्व अनुदेशों को ध्यानपूर्वक पढ़ लें।
- Online submission of application can only be made at website <https://upsconline.nic.in>. Detailed instructions are available at the site. Candidate should read the instructions carefully before making any entry or selecting options. Candidate should supply all the required details while filling up the online form. Mandatory fields are marked with * (asterisk) sign.
आवेदन पत्र को केवल <https://upsconline.nic.in> वेबसाइट पर ऑनलाइन जमा किया जा सकता है। विस्तृत अनुदेश वेबसाइट पर उपलब्ध हैं। उम्मीदवार को कोई भी प्रविष्टि करने अथवा विकल्पों का चुनाव करने से पूर्व अनुदेशों को ध्यानपूर्वक पढ़ लेना चाहिए। ऑनलाइन आवेदन पत्र भरते समय उम्मीदवार को सभी आवश्यक विवरण देने चाहिए। अनिवार्य विवरणों को * (तारांकित) चिह्न से अंकित किया गया है।
- Candidates may please note that changes are not allowed in the online application, once it is submitted. If you wish to make any changes, you may submit a fresh application with requisite revision by the last date for receipt of application i.e. 21-02-2023 (6:00 P.M.). Your registration-id for latest completely submitted application will be considered for processing and all earlier submitted applications will stand cancelled. It is also advised that the email-id and mobile number must be retained for future references.
उम्मीदवार कृपया ध्यान दें कि ऑनलाइन आवेदन जमा करने के बाद इसमें बदलाव की अनुमति नहीं है। यदि आप कोई परिवर्तन करना चाहते हैं, तो आप आवेदन की प्राप्ति के लिए अंतिम तिथि यानी 21-02-2023 (शाम 6:00 बजे) के पहले एक नया आवेदन जमा कर सकते हैं। नवीनतम पूरी तरह से प्रस्तुत आवेदन के लिए आपका पंजीकरण-आईडी प्रसंस्करण के लिए माना जाएगा और पहले प्रस्तुत किए गए सभी आवेदन रद्द हो जाएंगे। यह भी सलाह दी जाती है कि भविष्य के संदर्भों के लिए ईमेल-आईडी और मोबाइल नंबर को बरकरार रखा जाना चाहिए।
- Online Application Form is available in English and in Hindi Language but it can only be filled in English Language.
ऑनलाइन आवेदन पत्र अंग्रेजी एवं हिंदी भाषा में उपलब्ध है, लेकिन यह केवल अंग्रेजी भाषा में भरा जा सकता है।
- The filling of online application contains two parts.
ऑनलाइन आवेदन पत्र दो भागों में भरा जाता है।
- In Part I registration, candidate will have to fill basic information. On submission of details, candidate will be prompted to check the details and make correction, if any, in the application.
पंजीकरण के भाग-I में, उम्मीदवार को सामान्य जानकारी देनी होगी। विवरण प्रस्तुत करने पर, उम्मीदवार से दिए गए विवरण की जांच करने और आवेदन में संशोधन, यदि कोई हो, करने के लिए कहा जाएगा।
- Part-II Registration consists of following Stages.
भाग-II पंजीकरण में निम्न चरण होते हैं।

(Sample Image)

The candidates will be taken to the next screen to fill up their personal details when they have read the instructions to fill Online Application Form.

संघ लोक सेवा आयोग
UNION PUBLIC SERVICE COMMISSION

75
Azadi Ka
Amrit Mahotsav
Latest Notification

Application Form For Civil Services (Preliminary) Examination - 2023
सिविल सेवा (प्रारंभिक) परीक्षा-2023 के लिए आवेदन पत्र

Part I Registration भाग I पंजीकरण Payment भुगतान Photo, Sign & Photo Identity Card Upload फोटो, साइन व फोटो पहचान पत्र अपलोड Center Selection & Agreeing to Declaration केंद्र चयन व घोषणा सहमति करना

[Click here to update OTR \(One Time Registration\) Profile](#)

PART-I REGISTRATION / भाग-I पंजीकरण

OTR (One Time Registration) Profile / ओटीआर (वन टाइम रजिस्ट्रेशन) प्रोफाइल

Name / नाम :
Full Name / पूरा नाम :
Gender / लिंग :
Date Of Birth / जन्म तिथि :
Father's Name / पिता का नाम :
Mother's Name / माता का नाम :
Do you belong to Minority / क्या आप अल्पसंख्यक हैं :
Mobile No. / मोबाइल नं. :
e-mail / ई-मेल :

Examination Application Details (Other than OTR Profile)

Nationality / राष्ट्रियता : Indian / भारतीय
Marital Status / वैवाहिक स्थिति : Select Marital Status
Candidate belongs to PwBD/PwD category : No
Community / समुदाय : Select Community
Fee Remission Allowed / शुल्क माफ किया गया है : No
[Fee exemption is admissible only to SC/ST and Female candidates]

(Sample Image)

9. Applicant must fill all the required fields except OTR details. Fields with red STAR (*) marks are mandatory and essential to be filled in by the applicant.

9.1 Nationality: Should opt from Indian/Others. Applicant should note that only Indian citizens are eligible for Indian Administrative Service/Indian Foreign Service/Indian Police Service.

9.2 Marital Status: Should choose from Unmarried /Married /Widow/ Widower/Divorcee.

9.3 PwBD (Persons with Benchmark Disability): Applicant should indicate by Yes/No.

9.4 PwBD Category: There are five categories i.e (a) blindness and low vision; (b) deaf and hard of hearing; (c) locomotor disability including cerebral palsy, leprosy cured, dwarfism, acid attack victims and muscular dystrophy; (d) autism, intellectual disability, specific learning disability and mental illness; and (e) multiple disabilities from amongst persons under clauses (a) to (d) including deaf- blindness.

Applicants with less than 40% disability will be considered as PWD candidates and are not eligible for age relaxation and fee exemption under the rules. For other details, Applicant may refer to the Detailed Notice of the Examination.

9.5 Certificate of Disability date: Date of issue of the Certificate.

9.6 Community: Fill the appropriate category

from EWS/General/OBC/SC/ST. Applicants who belongs to OBCs but come in the 'Creamy Layer' are not entitled to OBC reservation as per rules. Such type of applicants will be treated as unreserved.

9.7 If you belong to Minority: In case of yes, must choose appropriate minority option.

9.8 Fee Remission Claimed: Fee exemption is admissible only to SC/ST, PwBD and Female candidates.

9.9 Educational Qualification: Applicant must fill the appropriate information.

9.10 Address: An applicant must fill the correct information regarding address.

10. Click on “Continue” button at bottom of the page to go to the next step. This takes you page asking for claiming Age relaxation

The screenshot shows the UPSC application form interface. At the top, there is a header with the UPSC logo and the text 'संघ लोक सेवा आयोग UNION PUBLIC SERVICE COMMISSION'. To the right, there is a logo for '75 Azadi Ka Amrit Mahotsav'. Below the header, the title of the form is 'Application Form For Civil Services (Preliminary) Examination - 2023' and 'सिविल सेवा (प्रारंभिक) परीक्षा-2023 के लिए आवेदन पत्र'. A progress bar shows four steps: 'Part I Registration भाग I पंजीकरण', 'Payment भुगतान', 'Photo, Sign & Photo Identity Card Upload फोटो, साइन व फोटो पहचान पत्र अपलोड', and 'Center Selection & Agreeing to Declaration केंद्र चयन व घोषणा स्वीकृति करना'. The 'Other Details / अन्य विवरण' section is highlighted, showing a dropdown menu for 'Claiming age relaxation / आयु में छूट का दावा' with a 'Select' button. Below this, there is a 'Continue / जारी करें' button. A note at the bottom states: '(*) - Star marked fields are essentially to be filled by the candidate. / उम्मीदवार (*) चार किंग फ़ोल्ड स्थलों को भरना पड़ेगा।'

(Sample Image)

11. Here the system asks if the candidate wishes to apply for 'Age Relaxation'. The candidate will be given the option to select the category under which he/she is applying for age relaxation. (Candidates are advised to refer to the detailed Notice No. 05/2023-CSP & 06/2023-IFS which is available in the website <https://upsconline.nic.in/> as well as on the website of the Commission <https://upsc.gov.in>)

12. After filling Claiming Age Relaxation, Applicant must click on “Continue” button at bottom of the page to proceed to the next step. The candidate should provide the details of Photo ID like Voter ID /Aadhaar /Driving License etc.

12.2 The candidate should provide Photo ID number and confirm it.

Application Form For Civil Services (Preliminary) Examination - 2023
सिविल सेवा (प्रारंभिक) परीक्षा-2023 के लिए आवेदन पत्र

Part I Registration
भाग I पंजीकरण

Payment
भुगतान

Photo, Sign & Photo Identity Card Upload
फोटो, साइन व फोटो पहचान पत्र अपलोड

Center Selection & Agreeing to Declaration
केंद्र चयन व घोषणा सहमति करना

Photo Identity Card / फोटो पहचान पत्र * :
Note: (Do not enter special characters like (_ , \ , / etc.) सिर्फ अक्षर भरें (_ , \ , / आदि) दर्ज न करें।)

Photo Identity Card Number / फोटो पहचान पत्र संख्या * :
Confirm Photo Identity Card Number / फोटो पहचान पत्र संख्या की पुष्टि करें * :
Note: Please provide the photo identity card number in Online Application Form and remember to carry the same at the time of Personality Test/Examination venue.

Please Indicate your percentage at the Graduation level / कृपया स्नातक स्तर पर अर्जित प्रतिशत दर्शाएं * : %
Note: In case of 'CGPA' Please refer to S.No. 9 of the instructions for filling up the online application form.
नोट: 'सीपीए' के मामले में कृपया ऑनलाइन आवेदन पत्र भरने के लिए निर्देश के अ.सं. 9 को देखें।

No Of Attempts already made in Civil Services Examination
सिविल सेवा में किये गए प्रयासों की संख्या * :
(Enter '0', if not appeared earlier / यदि पहले प्रयास नहीं किया है, तो '0' दर्ज करें)

Specific Details for Civil Services (Main) Examination (NO CHANGES ALLOWED in Specific Details for CS(M))
सिविल सेवा (मुख्य) परीक्षा के लिए विशिष्ट विवरण (सी एस एम) के विशिष्ट विवरण में परिवर्तन की अनुमति नहीं)

Centre for CSM Examination / सीएसएम परीक्षा के लिए केंद्र * :
Language Medium for Examination for Paper I to Paper V * :
पेपर I से पेपर V की परीक्षा के लिए भाषा का माध्यम * :
Optional Subject for Paper VI & VII / छठे और सातवें पेपर के लिए वैकल्पिक विषय * :
Language Medium of Optional Subject for Paper VI & VII * :
छठे और सातवें पेपर के वैकल्पिक विषय का भाषा माध्यम * :
Do you hail from Arunachal Pradesh/Manipur/Meghalaya/Mizoram/Nagaland/Sikkim ?
क्या आप अरुणाचल प्रदेश/मणिपुर/मेघालय/मिज़ोरम/नागालैंड/सिक्किम के रहने वाले हैं ?

(Sample Image)

13. Percentage at Graduate level must be filled correctly. The system asks for the % age of marks obtained at the Graduation Level. This information is for statistical purposes only. In cases where grades/CGPA is awarded by the University, the equivalent percentage of marks, as per University guidelines, may be filled. In cases where there are no guidelines on this issue, the indicative percentage of marks may be calculated based on the CGPA. For example, if a candidate obtained a CGPA of 7.0 out of 10, then the percentage may be filled as 70%.

14. Number of Attempts already made in Civil Services Examination: Must be filled correctly.

15. **Specific Details for Civil Services (Main) Examination, viz,** (a) detail of centers for Civil Services (Main) Examination and Indian Forest Service (Main) Examination (b) Optional subject to be selected for the examination, (c) medium of examination for Civil Services (Main) Examination, (d) Medium of Examination for Optional Subject if he/she chooses any Indian Language as the Medium of Examination for Civil Services (Main) Examination and (e) compulsory Indian Language for Civil Services (Main) Examination. **These fields must be filled carefully since No request for change will be considered by the Commission at any later stage except during the correction window**

15.1 Centre for Civil Services (Main) Examination and Indian Forest Service (Main) Examination (if opted): To be selected from the given list in drop down menu.

15.2 Optional Subject for Paper VI & VII (in case of CSE) and Paper III&IV (in case of IFoS Examination): To be selected from the given list in dropdown menu.

15.3 Language Medium for CS(M) Examination for Paper I to Paper VII: To be selected from the dropdown menu carefully. Also, the Medium of CS(M) Examination for Optional Subject if he/she chooses any Indian Language as the Medium of

Examination for Civil Services (Main) Examination to be selected.

15.4 Information regarding hailing from Arunachal Pradesh/ Manipur /Meghalaya /Mizoram/Nagaland /Sikkim and claiming exemption from appearing in INDIAN LANGUAGE FOR PAPER A should be selected either Yes or No.

15.4.1 The paper A on Indian Language will not, however, be compulsory for candidates of Persons with Benchmark Disability (**only Hearing Impaired**) provided that they have been granted such exemption from 2nd or 3rd language courses by the concerned education Board/University. The candidate needs to provide an undertaking/self-declaration in this regard in order to claim such exemption.

15.5. Applicants selecting No in para 11.4, have to select the Language for Paper A.

16. Specific Details for Indian Forest Service's Examination: viz, Centre for IFoS (Main) Examination, First Optional Subject and Second Optional Subject: Applicants must fill these fields carefully since No request for change in this information except during the correction window at any later stage (i.e. DAF-I) will be considered.

16.1 Centre for IFoS (Main) Examination: To be selected from the given list in Drop-down menu.

16.2 First Optional Subject: To be selected from the given list in dropdown menu.

16.3 Second Optional Subject: To be selected from the given list in drop down menu. List of other optional subjects comprise only those subjects which are permissible along with the optional subject already chosen.

16.4 Attempts Already made in IFoS Examination: To be filled correctly.

17. Click on “**Continue**” button at bottom of the page to proceed to the next step. Here the system displays all the information provided by the candidate in the application form for verification. ‘**Update**’ button is also provided therein at the bottom of the Online Application details to move back and make any correction in the information filled in. The candidates are advised to check the filled in details and satisfy themselves that all information is correctly filled up. No change in information filled in by the candidates would be allowed at any subsequent stage of the examination process except during the correction window.

Phone No. / फ़ोन नं.	42345 4234525
Claiming age relaxation / आयु में छूट का दावा किया है	No
Educational Qualification / शैक्षणिक योग्यता	Already passed the degree or equivalent Examination.
Degree Subject in Graduation / स्नातक स्तर की पढ़ाई में डिग्री विषय	Degree in Agriculture
For which examination you like to be considered आप किस परीक्षा के लिए सम्मिलित होना चाहते हैं	Civil Services Note: Candidates should note that No change will be allowed in the Specific Details like the center of Examination, Optional Subjects, Medium of Examination, Compulsory Indian Language for Civil Services (Main) Examination once submitted. Hence, you are advised to be careful while filling these details.
Photo Identity Card / फोटो पहचान पत्र :	Driving Licence - X2345 Note: Please provide the photo identity card number in Online Application Form and remember to carry the same at the time of Personality Test/Examination venue.
Your percentage at the Graduation level स्नातक में अंशों का प्रतिशत	88%
Number of Attempts Already Made In Civil Services / सिविल सेवा में किये गए प्रयासों की संख्या	2

Specific Details for Civil Services (Main) Examination (NO CHANGES ALLOWED IN Specific Details for CS(M)) सिविल सेवा (मुख्य) परीक्षा के लिए विशिष्ट विवरण (सी एस (एम) के विशिष्ट विवरण में परिवर्तन को अनुमति नहीं) :	
Centre for CSM Examination / सीएसएम परीक्षा के लिए केंद्र	Jaipur
Language Medium for Examination for Paper I to Paper V पेपर I से पेपर V की परीक्षा के लिए भाषा का माध्यम	ENGLISH
Optional Subject for Paper VI & VII / छठे और सातवें पेपर के लिए वैकल्पिक विषय	LITERATURE OF BENGALI LANGUAGE
Language Medium of Optional Subject for Paper VI & VII छठे और सातवें पेपर के वैकल्पिक विषय का माध्यम	BENGALI
Do you hail from Arunachal Pradesh/ Manipur/ Meghalaya/ Mizoram/ Nagaland/ Sikkim? क्या आप अरुणाचल प्रदेश/ मणिपुर/ मेघालय/ मिज़ोरम/ नागलैंड/ सिक्किम के रहने वाले हैं ?	Yes
Do you claim for exemption from appearing in INDIAN LANGUAGE "PAPER A"? क्या आप 'पेपर अ' हिंदु भारतीय भाषा प्रश्न पत्र देने से छूट का दावा करते हैं?	No
Language for Paper A / पेपर अ के लिए भाषा	MANIPURI
Halling certificate number / मूलनिवास प्रमाण पत्र संख्या	QEWK
Halling certificate issuing authority designation / मूलनिवास प्रमाण पत्र जारी करने वाले अधिकारी का पदनाम	ADF
Halling certificate date / मूलनिवास प्रमाणपत्र की तारीख	24-01-2023

If you want to update/change any of the information you have filled so far, click on **Update** button.
यदि आप अभी तक दी गई जानकारी को परिवर्तित करना चाहते हैं, तो कृपया बटन पर क्लिक करें। **Update / सुधार**

Confirm Random Image / दृष्टांत रंगीं हमेंज़ की पुष्टि करें : Refresh Captcha / कैप्चा रीफ्रेश करें

I Do not Agree / मैं सहमत नहीं हूँ **I Agree / मैं सहमत हूँ**

(Sample Image)

18. Declaration box: In case the candidate opts to “I Do not Agree”, the application will be dropped and the procedure will be terminated. **Accepting to “I Agree” only will submit the candidate’s Online Application.**

संघ लोक सेवा आयोग
UNION PUBLIC SERVICE COMMISSION

Latest Notification

Application For Civil Services (Preliminary) Examination - 2023
सिविल सेवा (प्रारंभिक) परीक्षा-2023 के लिए आवेदन पत्र

Registration-Id / पंजीकरण संख्या	12900002515
Name / नाम	RAM RAM71
Father's Name / पिता का नाम	F ANAME
Mother's Name / माता का नाम	M NAME
Date of Birth / जन्म तिथि	02-08-1983
Address / पता	asdf asdf District/City : Poonch State/UT : Jammu & Kashmir Pincode : 145235

You have completed the PART-I Registration of the Online Application Procedure.
आपने ऑनलाइन आवेदन प्रक्रिया के पंजीकरण का भाग-I पूरा कर लिया है।

Note 1: Please note down the Registration-Id given above, which will be required for further communication with UPSC.
नोट 1 : कृपया ऊपर दिए गए पंजीकरण संख्या को नोट कर लें। संघ लोक सेवा आयोग से आगे पत्र-व्यवहार करने के लिए इसकी आवश्यकता होगी।

Note 2: Your Application will be treated as INCOMPLETE AND REJECTED UNLESS YOU COMPLETE PART-II REGISTRATION. Part-II Registration consists of FOUR Stages (i) filling up Payment details (except for fee exempted candidates), (ii) Selection of Examination Centre, (iii) Uploading of Photograph, Signature and Photo Identity Card Document (iv) Agreeing to Declaration.*
नोट 2 : यदि आपने भाग-II पंजीकरण पूरा नहीं किया है तो आपके आवेदन पत्र को अपूर्ण और अस्वीकृत माना जाएगा। भाग-II पंजीकरण के चार चरण हैं :- (i) भुगतान का विवरण प्रदान करना (शुल्क छूट प्राप्त अभ्यर्थियों को छोड़कर), (ii) परीक्षा केंद्र का चयन करना, (iii) फोटोग्राफ, हस्ताक्षर और फोटो पहचान पत्र दस्तावेज़ अपलोड करना, (iv) घोषणा के लिए सहमति देना।*

* For payment of exam fee, Selection of Exam Centre, uploading of Photograph, Signature and Photo Identity Card Document, proceed to PART-II Registration.
परीक्षा शुल्क के भुगतान, परीक्षा केंद्र के चयन, फोटोग्राफ, हस्ताक्षर और फोटो पहचान पत्र दस्तावेज़ की अपलोडिंग के लिए, भाग II पंजीकरण करने के लिए आगे बढ़ें।

Print Slip / प्रिंट स्लिप

An acknowledgement has been sent to your Email id. / आपको ई-मेल आईडी पर पावेली भेज दी गई है।

(Sample Image)

19. When an applicant clicks on “I Agree” button, his/her eligibility for age relaxation and other criteria is automatically checked by the system. With the correct eligibility, the system Displays the system generated unique ‘Registration ID’ along with the essential identification information about the

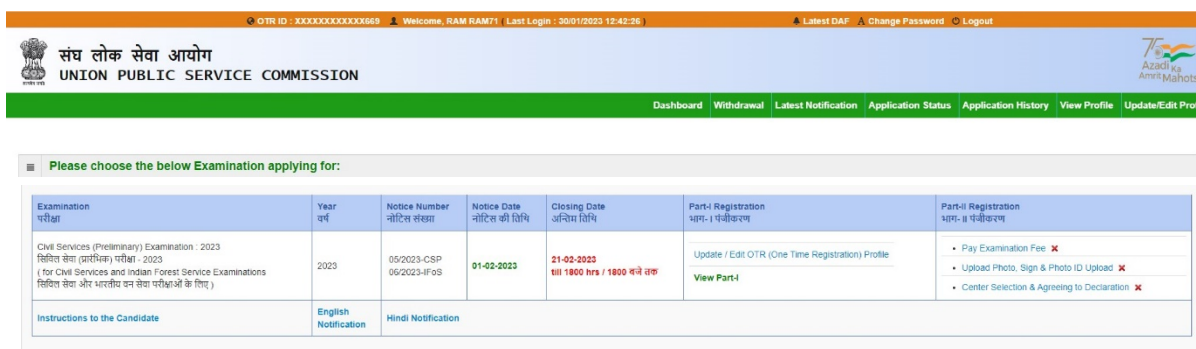
candidate viz. 'Name', 'Father's Name', 'Mother's name', 'DOB', 'Address', 'Examination Centre' etc. opted by the candidate.

20. The candidate is also intimated that he has completed PART-I of the Registration of Online Application procedure. **The candidates may however note that Application would be treated as incomplete and rejected unless accompanied with Part-II Registration.**

21. **CANDIDATES ARE ADVISED TO TAKE A PRINT OF THIS PAGE BY CLICKING ON THE "Print Slip" OPTION AVAILABLE BELOW THEREIN.**

PART-II Registration:

22. **Once PART-I of the Online Application procedure is completed, an applicant has to complete the PART-II Registration by clicking on the "Latest Notification" for submission of Online Application successfully.**



Examination परीक्षा	Year वर्ष	Notice Number नोटिस संख्या	Notice Date नोटिस की तिथि	Closing Date अंतिम तिथि	Part-I Registration भाग- I पंजीकरण	Part-II Registration भाग- II पंजीकरण
Civil Services (Preliminary) Examination - 2023 सिविल सेवा (प्रारंभिक) परीक्षा - 2023 (for Civil Services and Indian Forest Service Examinations सिविल सेवा और भारतीय वन सेवा परीक्षाओं के लिए)	2023	09/2023-CSP 06/2023-IFoS	01-02-2023	21-02-2023 till 1800 hrs / 1800 बजे तक	Update / Edit OTR (One Time Registration) Profile View Part-I	<ul style="list-style-type: none">Pay Examination Fee ✖Upload Photo, Sign & Photo ID Upload ✖Center Selection & Agreeing to Declaration ✖
Instructions to the Candidate	English Notification	Hindi Notification				

(Sample Image)

23. PART-II REGISTRATION COMPRISES THREE STEPS: -

1. FEE PAYMENT (Female / SC, ST & PwBD Candidates are exempted from payment of fee)
2. EXAMINATION CENTRE for Civil Services (Prelims) HAS TO BE CHOSEN FROM THE AVAILABLE DROP-DOWN MENU.
3. UPLOADING OF PHOTOGRAPH, SIGNATURE, PHOTO ID and RELEVANT DOCUMENTS.

23.1 Applicants have to upload images of their photograph and signature # in .jpg format. Scanned photograph should be in JPG format and must be uploaded first. The digital size of file should not exceed 300 KB each and must not be less than 20 KB and resolution 350 pixels (Width) X 350 pixels (Height) minimum, 1000 pixels (Width) X 1000 pixels (Height) maximum and Bit Depth of image file should be 24 bit.

23.2 Scanned signature should be in JPG format and must be uploaded. The digital size of each file should not exceed 300 KB each and must not be less than 20 KB and resolution 350 pixels (Width) X 350 pixels (Height) minimum, 1000 pixels (Width) X 1000 pixels (Height) maximum and Bit Depth of image file should be 24 bit.

23.3 Photo identity card document in PDF format must be uploaded. The digital size of PDF file should not exceed 300 KB and must not be less than 20 KB.

24. After uploading a fresh page shows the preview of the uploaded images by the candidate. **Here the candidate is advised to see his/her uploaded photograph that the photograph is clearly visible/identifiable in the upper row and the specimen signature in the lower row.** In no case these rows should be swapped and uploaded photograph and specimen signature must be clearly identifiable / visible, otherwise the candidature of the candidate is liable to be cancelled by the commission and no representation from the candidate will be entertained by the commission regarding any change for the wrong data uploaded /filled up by the candidate. If the candidate is satisfied with the uploaded images, he may CONFIRM the uploading of photograph and signature by clicking on **Confirm Upload** button. **If by any reason uploaded images are not up to the mark then the candidate can RELOAD these images by clicking on the Reload Photograph and/or Reload Signature button.** They can view reloaded Photograph/signature by clicking on **"Image refresh"** button. The software will not save photograph and signature of the candidate unless he confirms the upload by clicking on **Confirm Upload** button.

Note: Candidates should satisfy themselves about the quality of photograph &signature files upload. Applications having poor quality photo or signature files are liable to be rejected.

25. At the bottom of the page there is a 'Declaration' for the candidates. Candidates are advised to go through the contents of the Declaration carefully. Candidate has the option to either agree or disagree with the contents of Declaration by clicking on **"I have read Declaration & Agree"** or **"I Do Not Agree"** buttons. In-case the candidate opts to **'I Do Not Agree'**, the application will be dropped and the procedure will be terminated. **Accepting to "I have read Declaration & Agree" only will submit the candidate's Online Application Finally.**

26. FOR FEE PAYMENT CANDIDATES HAVE THREE OPTIONS: -

- 26.1 THEY CAN PAY CASH AT ANY BRANCH OF STATE BANK OF INDIA THROUGH THE PAY-IN-SLIP GENERATED BY THE ONLINE APPLICATION PROCESS.
- 26.2 THEY CAN PAY ONLINE USING THE INTERNET BANKING FACILITY OF THE STATE BANK OF INDIA.
- 26.3 THEY CAN PAY ONLINE USING ANY **VISA/MASTER CARD Debit OR Credit Card/UPI** ISSUED BY ANY BANK/INSTITUTION.

27. Applicants who opt for "Pay by Cash" mode should print the system generated Pay-in-slip during part II registration and deposit the fee at the counter of SBI Branch on the next working day only. "Pay by Cash" mode will be deactivated at 11.59 P.M. of 21.02.2023 i.e. one day before the closing date; however applicants who have generated their Pay-in- Slip

before it is deactivated may pay at the counter of SBI Branch during banking hours on the closing date. After receipt of cash, the Bank would stamp the pay-in-slip and also provide a “TRANSACTION ID” as indicated on the Challan Form as SBI Journal Number. After paying fee through Cash Mode, the candidate would have to go to the website (www.upsconline.nic.in) again and fill the transaction id and other details with PART-II Registration process.

28. After filling fee details (in case of cash payment) or paying fee through other than Cash mode, the application must click on the Continue button provided at the bottom of the page.
29. In next step, Applicant must fill in the Centre of Examination for Civil Services (Prelims) and click on the submit button given at the bottom of the page.
30. In a next step, through a fresh page the applicant is intimated that their application has been submitted successfully. This page has also a link to view the complete application. Applicants are advised to take printout of their completed application right after they have completed the application process.
31. To view the application submitted by the candidate a link View/Print Application is also given on the home page.
32. **Candidates applying online need NOT send hard copy of the Online Application filled by them online or any other document/certificate/testimonial to the Union Public Service Commission. However, they are advised to take printout of the Online Application and retain it for further communication with the Commission.**
33. The Candidates applying for the examination should ensure that they fulfill all eligibility conditions for admission to examination. Their admission at all the stages of the examination will be purely provisional subject to satisfying the prescribed eligibility conditions.
34. **Mere issue of admission certificate to the candidate will not imply that his candidature has been finally cleared by the Commission. The Commission takes up verification of eligibility conditions with reference to original documents at subsequent stages of examination process.**

LAST DATE FOR RECEIPT OF APPLICATIONS:

Online Application process must be completed (including filling up of Part-I and Part-II of the Form) before 1800 HRS of 21st February, 2023.