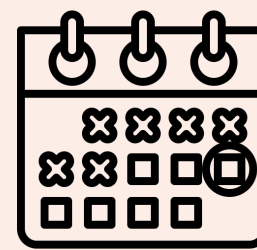





HOSPITALITY ANALYSIS



Overview Analysis



Monthly Analysis



Info



Property Name

All

City

All

Booking Status

All

Month

All

Week

All

Home

Overview Analysis

Monthly Analysis

Info

1709M

Revenue

57.9%

Occupancy %

Average Rattings

0.00

3.62

5.00

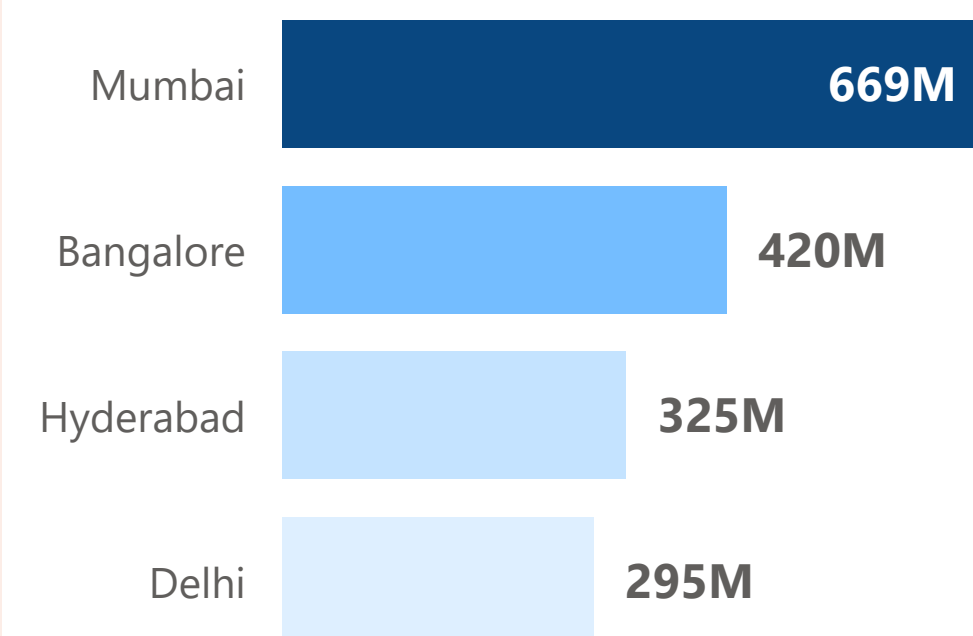
24.8%

Cancellation %


135K

Total Bookings

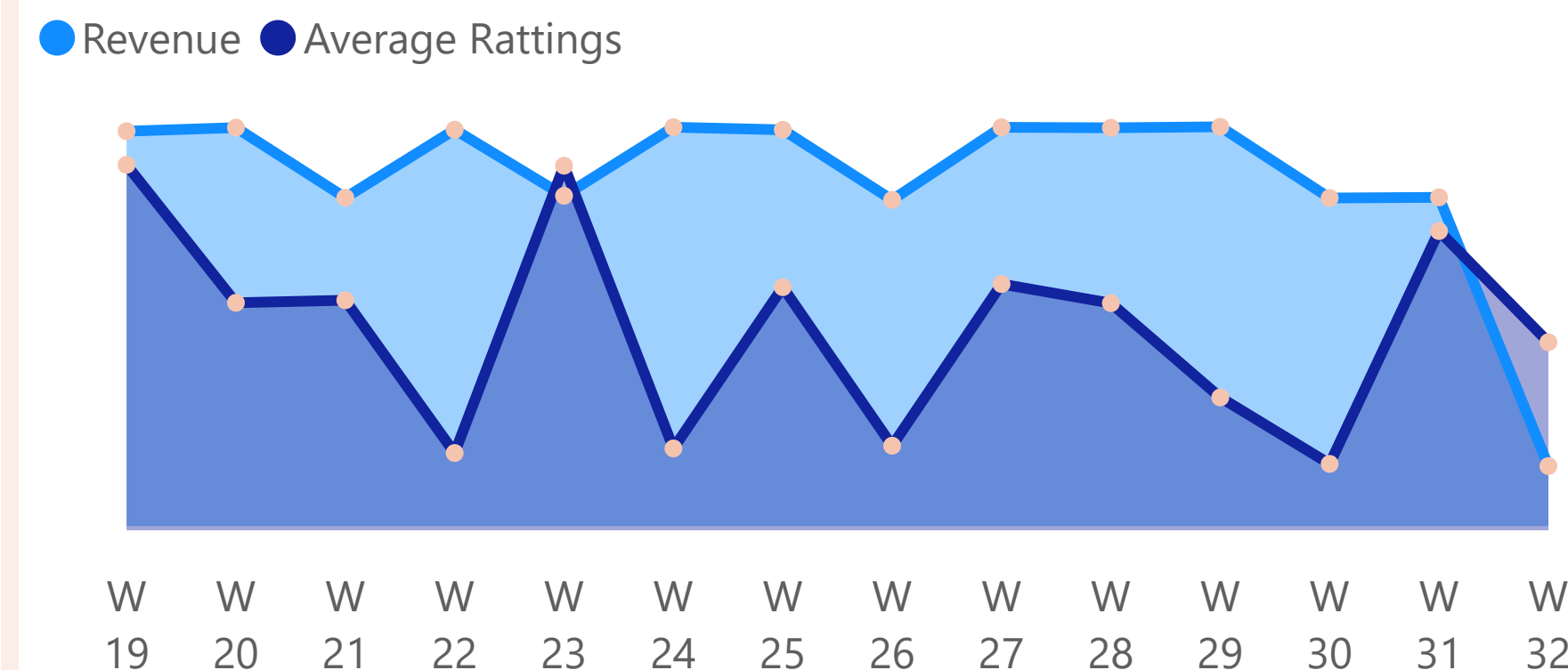
Revenue by City



Occupancy by City

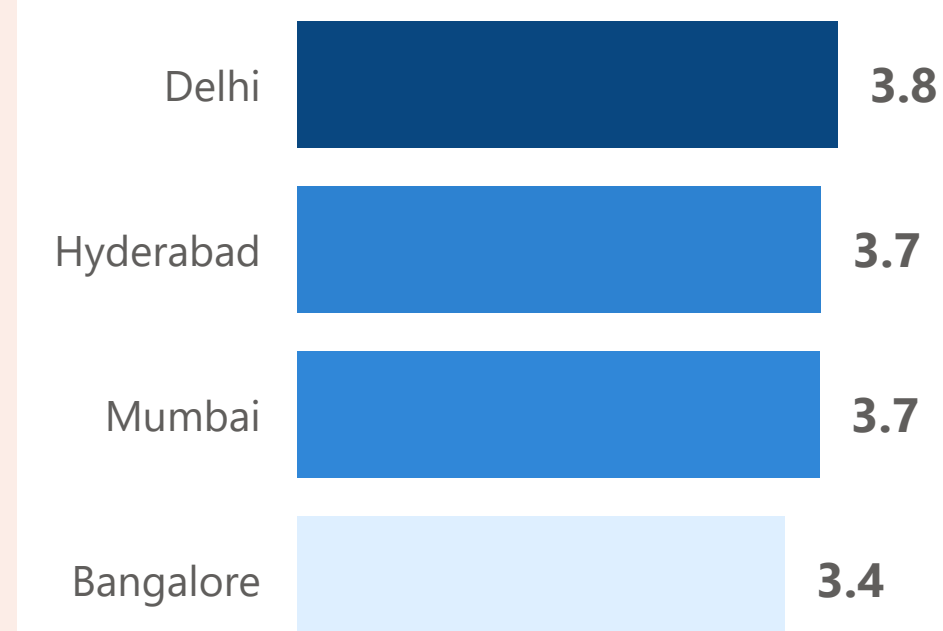


Week Trends

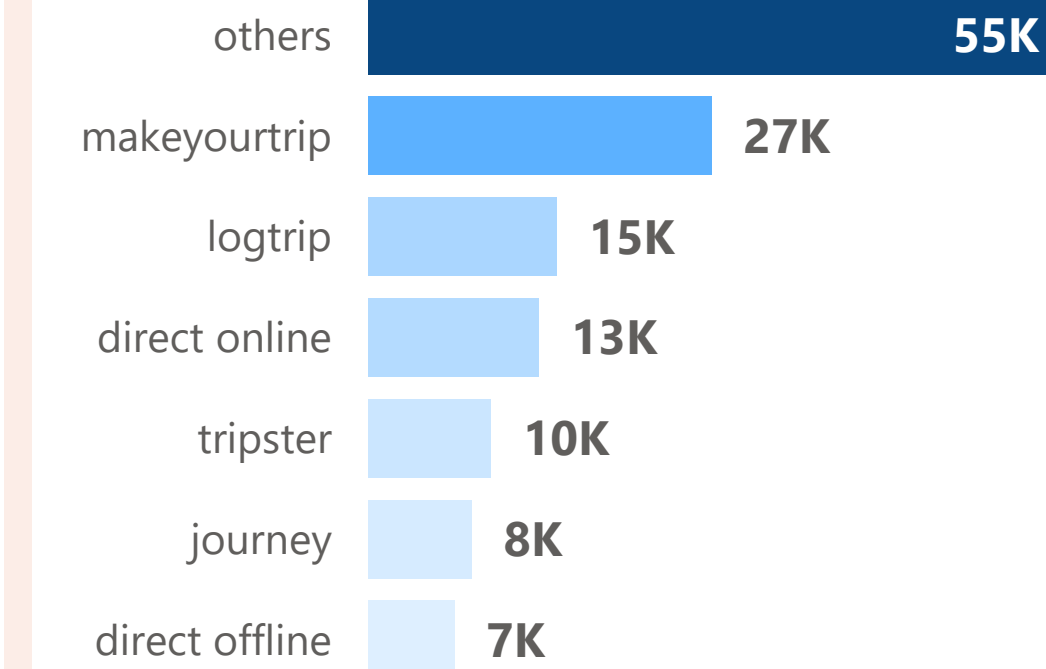


property_name	Revenue	Average Rattings	Occupancy %	Total Bookings	Total Capacity
Atliq Seasons	66M	2.29	44.6%	3982	8924
Atliq Grands	212M	3.10	52.6%	17035	32384
Atliq Bay	260M	3.71	58.4%	21389	36616
Atliq Blu	261M	3.96	62.0%	21795	35144
Atliq City	286M	3.69	59.5%	23323	39192
Atliq Exotica	320M	3.62	57.3%	23441	40940
Atliq Palace	304M	3.75	60.0%	23625	39376
Total	1,709M	3.62	57.9%	134590	232576

Avg. Rattings by City



Avg. Rattings by City





Home

Overview Analysis

Monthly Analysis

Info

553.93M!

LM: 581.93M (-4.81%)

Revenue

57.6%!

LM: 58.55% (-1.62%)

Occupancy %

Average Rattings



25.1%✓

LM: 24.95% (+0.57%)

Cancellation %

43.68K!

LM: 45.88K (-4.79%)

Total Bookings

Month Name

May

June

July

Property Name

All

City

All

Booking Status

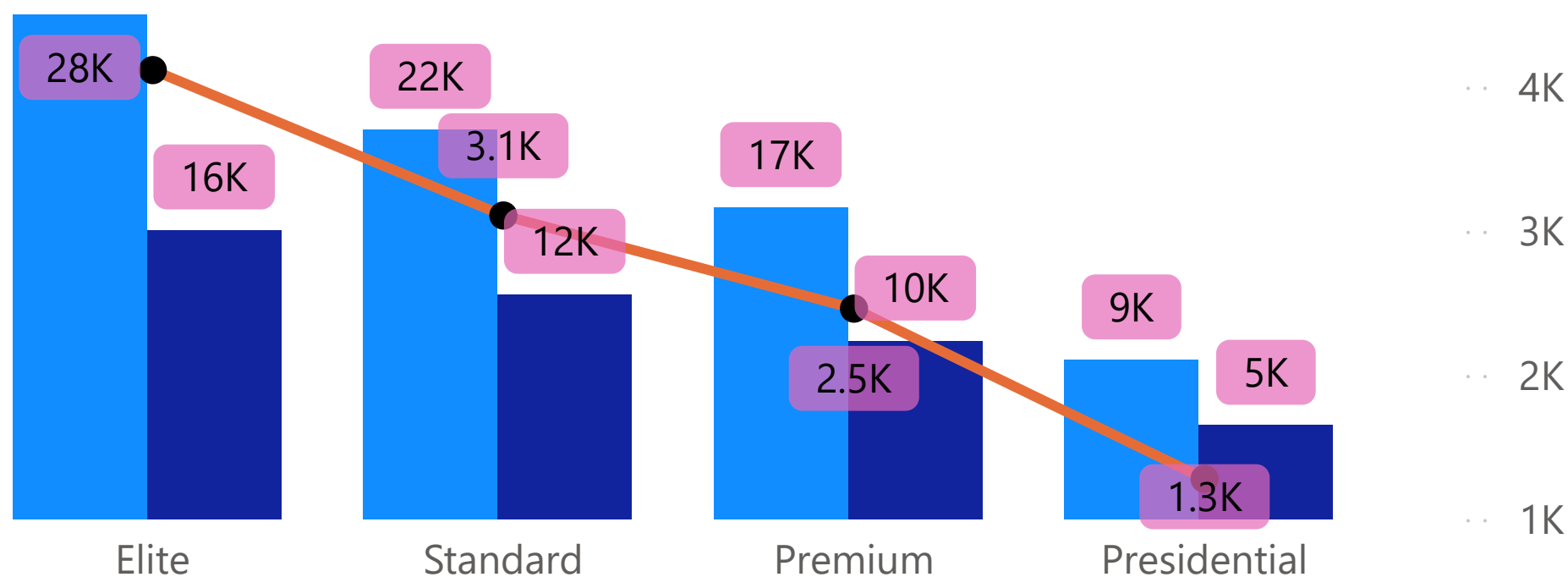
All

Week

All

Capacity vs Booking vs Cancelled Bookings

● Total Capacity ● Total Bookings ● Total cancelled Bookings



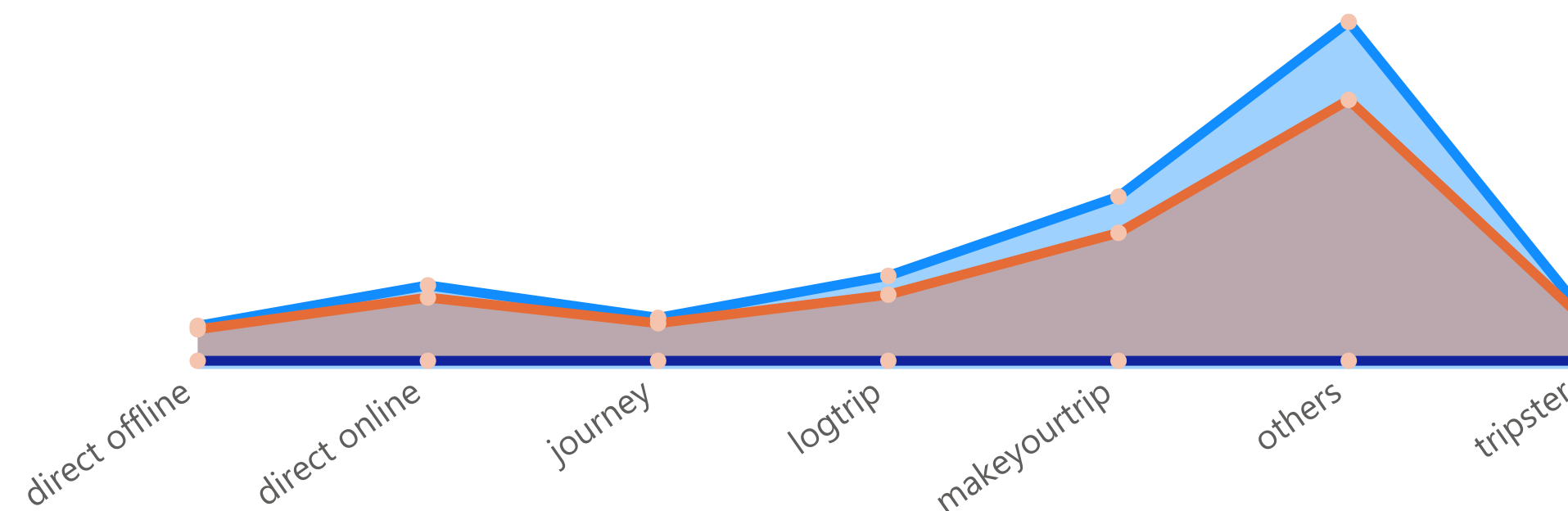
Days Based on Revenue

week no	Friday	Monday	Saturday	Sunday	Thursday	Tuesday	Wednesday
W 23	3		4		2		1
W 24	10	6	11	5	9	7	8
W 25	17	13	18	12	16	14	15
W 26	24	20	25	19	23	21	22
W 27		27		26	30	28	29

property_name	Revenue	Average Rattings	Occupancy %	Total Bookings	Total Capacity
Atliq Blu	84M	3.98	61.8%	7077	11460
Atliq Palace	99M	3.76	59.9%	7689	12840
Atliq Bay	84M	3.71	58.0%	6921	11940
Atliq City	93M	3.68	59.1%	7549	12780
Atliq Exotica	104M	3.60	57.2%	7639	13350
Atliq Grands	68M	3.09	52.2%	5509	10560
Atliq Seasons	22M	2.26	44.6%	1299	2910
Total	554M	3.62	57.6%	43683	75840

Platforms (Bookings vs Cancelled Bookings)

● Total Bookings ● Average Rattings ● Total cancelled Bookings



[Home](#)[Overview Analysis](#)[Monthly Analysis](#)[Info](#)

This Dashboard is build as a part of Resume Challenge. This Challenge was given by Codebasics. Anyone can participate in this challenges. [Link for the Challenge](#).

Dataset consists of three months bookings details of AtliQ Hotels from different cities. It is a real problem but dataset is different because of Privacy.

Attributes,

All ICONS are from - [Flaticon](#)

Let's Connect: [LinkedIn](#)

Github: [Github Repo](#)

NovyPro: [My NovyPro](#)