

## HTML CSS Assignment 9

```
.maincontainer {
  margin: auto;
  overflow: scroll;
}

/*Navbar styling*/
.navbar {
  display: flex;
  background-color: #eae8e8;
}

/*Navbar Menu Items styling*/
.menuItems {
  display: flex;
  list-style-type: none;
  justify-content: space-between;
  width: 350px;
  font-family: Arial;
  letter-spacing: 1.5px;
}

/*Navbar language dropdown styling*/
#languageselection {
  margin-left: 60%;
  border: 0px;
  background-color: #eae8e8;
  font-family: Arial;
  color: #3e3e3e;
  font-size: medium;
  letter-spacing: 1.5px;
}

/*Navbar hyperlink styling*/
a.navlinks {
  text-decoration: none;
  color: #3e3e3e;
}

/*Navbar hyperlink hover styling*/
a.navlinks:hover {
  text-decoration: underline;
  text-decoration-color: #22222c;
  text-decoration-thickness: 2px;
}

/*Main options container styling*/
.optionsnav {
  display: flex;
  justify-content: space-evenly;
  width: 1300px;
  margin-left: 100px;
  margin-top: 50px;
}

/*Main options button styling*/
.optbtn {
  border-width: 1px;
  padding: 15px;
  font-size: larger;
  font-weight: 400;
  border-color: #eae8e8;
  color: #3e3e3e;
  background-color: #eae8e8;
  height: 55px;
  width: 400px;
}

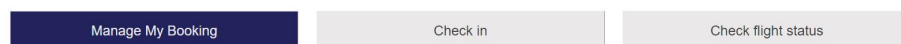
<body class="maincontainer">
  <div class="container">
    <div class="navbar">
      <ul class="menuItems">
        <li><a class="navlinks" href="#">Discover</a></li>
        <li><a class="navlinks" href="#">Book</a></li>
        <li><a class="navlinks" href="#">Manage</a></li>
        <li><a class="navlinks" href="#">Help</a></li>
      </ul>
      <select name="languageselection" id="languageselection">
        <option value="India-English">India-English</option>
      </select>
    </div>
```

OUTPUT:

## HTML CSS Assignment 9

```
51  /*Main options container styling*/
52  .optionsnav {
53      display: flex;
54      justify-content: space-evenly;
55      width: 1300px;
56      margin-left: 100px;
57      margin-top: 50px;
58  }
59
60  /*Main options button styling*/
61  .optbtn {
62
63      border-width: 1px;
64      padding: 15px;
65      font-size: larger;
66      font-weight: 400;
67      border-color: #eae8e8;
68      color: #3e3e3e;
69      background-color: #eae8e8;
70      height: 55px;
71      width: 400px;
72  }
73  /*Main options button hover styling*/
74  button.optbtn:hover {
75      background-color: #22225c;
76      color: #eae8e8;
77  }
78
79  <div class="optionsnav">
80      <button class="optbtn" name="managemybooking" value="managemybooking">Manage My Booking</button>
81      <button class="optbtn" name="checkin" value="checkin">Check in</button>
82      <button class="optbtn" name="checkflightstatus" value="checkflightstatus">Check flight status</button>
83  </div>
```

OUTPUT:



## HTML CSS Assignment 9

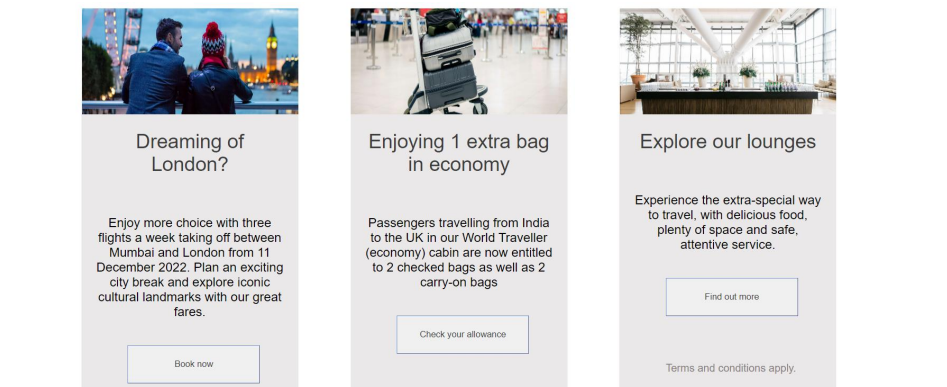
```
79  /*Cards container styling*/
80  .cardscontainer {
81      display: flex;
82      justify-content: space-evenly;
83      width: 1300px;
84      margin-left: 100px;
85      margin-top: 50px;
86  }
87  /*Card styling*/
88  .card {
89      width: 328px;
90      height: 580px;
91      border-width: 2px;
92      font-family: Arial, Helvetica, sans-serif;
93      background-color: #eae8e8;
94  }
95  }
96  /*Card image styling*/
97  .cardimg {
98      width: 328px;
99      height: 160px;
100 }
101 /*Card text styling*/
102 .cardcontent {
103     padding: 20px;
104     text-align: center;
105     font-size: 20px;
106 }
107 }
108 /*Card header styling*/
109 #cardhead {
110     font-size: 30px;
111     text-align: center;
112     color: #3e3e3e;
113 }
114
115 /*Card button styling*/
116 .btncard {
117     padding: 20px;
118     width: 200px;
119     margin-left: 70px;
120     border-color: #7194e0;
121     border-width: 1px;
122     color: #3e3e3e;
123 }
124 /*Card anchor styling*/
125 a.cardcontent {
126     display: flex;
127     margin-left: 50px;
128     margin-top: 50px;
129     text-decoration: none;
130     color: #898181;
131     font-size: 1rem;
132 }
133 /*Card paragraph styling*/
134 p.cardcontent {
135     margin-top: 20px;
136     font-family: arial;
137     font-size: larger;
138 }
139 /*Card button hover styling*/
140 .btncard:hover {
141     background-color: #22225c;
142     color: #eae8e8;
143 }
144 </style>
</head>
```

```

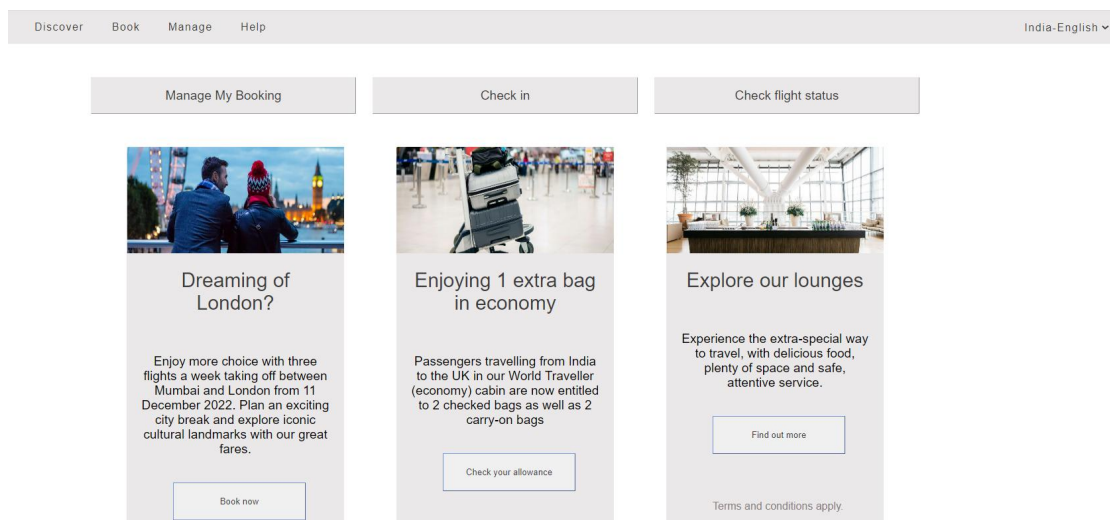
164     <div class="cardscontainer">
165         <div class="card">
166             
167             <div class="cardcontent" id="cardhead">Dreaming of London?</div>
168             <p class="cardcontent">Enjoy more choice with three flights a week taking off between Mumbai and London
169                 from 11 December
170                 2022.
171                 Plan an exciting city break and explore iconic cultural landmarks with our great fares.</p>
172             <button class="btncard" name="booknow" value="booknow">Book now</button>
173         </div>
174         <div class="card">
175             
176             <div class="cardcontent" id="cardhead">Enjoying 1 extra bag in economy</div>
177             <p class="cardcontent">Passengers travelling from India to the UK in our World Traveller (economy) cabin
178                 are now entitled to
179                 2
180                 checked bags as well as 2 carry-on bags</p>
181             <button class="btncard" name="checkyourallowance" value="checkyourallowance">Check your
182                 allowance</button>
183         </div>
184         <div class="card">
185             
186             <div class="cardcontent" id="cardhead">Explore our lounges</div>
187             <p class="cardcontent">Experience the extra-special way to travel, with delicious food, plenty of space
188                 and safe, attentive
189                 service.</p>
190             <button class="btncard" name="findoutmore" value="findoutmore">Find out more</button>
191             <a class="cardcontent" href="#">Terms and conditions apply.</a>
192         </div>
193     </div>
194 </div>

```

## OUTPUT:



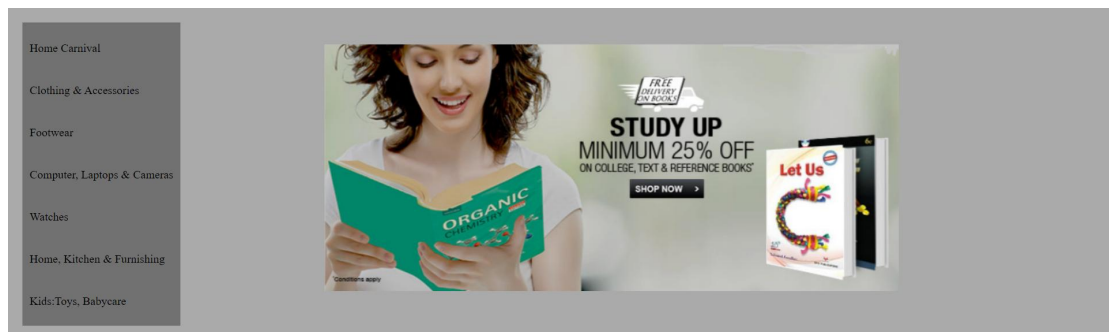
## OVERALL PAGE:



## HTML CSS Assignment 6 - 13<sup>th</sup>

```
1 <!DOCTYPE HTML>
2 <html lang="en">
3
4 <head>
5   <title>13 CSS Assignment</title>
6   <style>
7     .container {
8       margin: auto;
9     }
10
11     .box {
12       padding: 20px;
13       display: flex;
14       background-color: #aaaaaa;
15     }
16
17     .categorylist {
18       background-color: #717171;
19       height: 420px;
20     }
21
22     .category {
23
24       list-style: none;
25       padding-bottom: 40px;
26     }
27
28     #imgid {
29       margin-left: 200px;
30       margin-top: 30px;
31     }
32
33     .ulclass {
34       padding: 10px;
35     }
36
37   </style>
38 </head>
39
40 <body class="container">
41   <div class="box">
42     <div class="categorylist">
43       <ul class="ulclass">
44         <li class="category">Home Carnival</li>
45         <li class="category">Clothing & Accessories</li>
46         <li class="category">Footwear</li>
47         <li class="category">Computer, Laptops & Cameras</li>
48         <li class="category">Watches</li>
49         <li class="category">Home, Kitchen & Furnishing</li>
50         <li class="category">Kids:Toys, Babycare</li>
51       </ul>
52     </div>
53     <div class="img">
54       
55     </div>
56   </div>
57 </body>
58 </html>
```






## OUTPUT



## HTML CSS Assignment 7 - 10th

```
1 <!DOCTYPE html>
2 <html lang="en">
3 <head>
4 <title>10 CSS Assignment</title>
5 <style>
6 .container{
7   margin:auto;
8   display: flex;
9   justify-content: space-evenly;
10  flex-wrap: wrap;
11  height: 100px;
12  width: 1300px;
13  padding: 20px;
14 }
15 .box{
16   height: 250px;
17   width: 300px;
18 }
19 </style>
20 </head>
21 <body class="container">
22 <div class="box" id="1stbook">
23   <div class="bookhead">IAS Mains<strong>RS150</strong></div>
24   
25 </div>
26 <div class="box" id="2ndbook">
27   <div class="bookhead">IAS Mains<strong>RS150</strong></div>
28   
29 </div>
30 <div class="box" id="3rdbook">
31   <div class="bookhead">IAS Mains<strong>RS150</strong></div>
32   
33 </div>
34 <div class="box" id="4thbook">
35   <div class="bookhead">IAS Mains<strong>RS150</strong></div>
36   
37 </div>
38 <div class="box" id="5thbook">
39   <div class="bookhead">IAS Mains<strong>RS150</strong></div>
40   
41 </div>
42 <div class="box" id="6thbook">
43   <div class="bookhead">IAS Mains<strong>RS150</strong></div>
44   
45 </div>
46 <div class="box" id="7thbook">
47   <div class="bookhead">IAS Mains<strong>RS150</strong></div>
48   
49 </div>
50 <div class="box" id="8thbook">
51   <div class="bookhead">IAS Mains<strong>RS150</strong></div>
52   
53 </div>
54 </div>
55 </body>
56 </html>
```

## OUTPUT

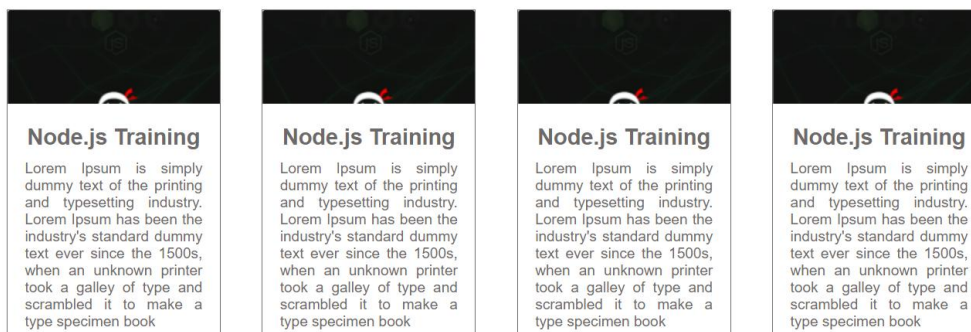




## HTML CSS Assignment 8 - 11th

```
11CSSAssignment.html > html > head > style > bookdesc
1 <!DOCTYPE html>
2 <html lang="en">
3
4 <head>
5   <title>11 CSS Assignment</title>
6   <style>
7     .container {
8       margin: auto;
9       display: flex;
10      justify-content: space-evenly;
11      width: 1100px;
12    }
13    .box {
14      height: 340px;
15      width: 220px;
16      margin-top: 20px;
17      text-align: justify;
18      font-family: Arial, Helvetica, sans-serif;
19      color: #6f6a6a;
20      border: 1px solid #6f6a6a;
21    }
22    .gridimage {
23      width: 220px;
24      padding: 0px;
25    }
26    .bookhead {
27      font-size: 23px;
28      text-align: center;
29    }
30    .bookdesc {
31      margin-top: 10px;
32      font-size: .95em;
33      text-align: justify;
34    }
35
36    .innerbox {
37      padding: 18px;
38    }
39  </style>
40 </head>
41 <body class="container">
42   <div class="box">
43     
44     <div class="innerbox">
45       <div class="bookhead"><strong>Node.js Training</strong></div>
46       <div class="bookdesc">Lorem Ipsum is simply dummy text of the printing and typesetting industry. Lorem Ipsum
47         has been the industry's standard dummy text ever since the 1500s, when an unknown printer took a galley
48         of type and scrambled it to make a type specimen book</div>
49     </div>
50   </div>
51   <div class="box">
52     
53     <div class="innerbox">
54       <div class="bookhead"><strong>Node.js Training</strong></div>
55       <div class="bookdesc">Lorem Ipsum is simply dummy text of the printing and typesetting industry. Lorem Ipsum
56         has been the industry's standard dummy text ever since the 1500s, when an unknown printer took a galley
57         of type and scrambled it to make a type specimen book</div>
58     </div>
59   </div>
60   <div class="box">
61     
62     <div class="innerbox">
63       <div class="bookhead"><strong>Node.js Training</strong></div>
64       <div class="bookdesc">Lorem Ipsum is simply dummy text of the printing and typesetting industry. Lorem Ipsum
65         has been the industry's standard dummy text ever since the 1500s, when an unknown printer took a galley
66         of type and scrambled it to make a type specimen book</div>
67     </div>
68   </div>
69   <div class="box">
70     
71     <div class="innerbox">
72       <div class="bookhead"><strong>Node.js Training</strong></div>
73       <div class="bookdesc">Lorem Ipsum is simply dummy text of the printing and typesetting industry. Lorem Ipsum
74         has been the industry's standard dummy text ever since the 1500s, when an unknown printer took a galley
75         of type and scrambled it to make a type specimen book</div>
76     </div>
77   </div>
78 </body>
79
80 </html>
```

## OUTPUT



## HTML CSS Assignment 9 - 12th

```
1 <!DOCTYPE html>
2 <html lang="en">
3
4 <head>
5   <title>12 CSS Assignment</title>
6   <style>
7     .maincontainer {
8       margin: auto;
9     }
10    .container {
11      margin-top: 20px;
12    }
13    .header {
14      text-align: center;
15      font-size: 50px;
16      font-family: Arial;
17      color: #6c6b6b;
18    }
19    .buttongrp {
20      display: flex;
21      width: 1000px;
22      margin-left: 350px;
23      margin-top: 30px;
24    }
25    .menubtn {
26      height: 40px;
27      width: 200px;
28      color: #3092f3;
29      border-color: #ffffff;
30      background-color: #ffffff;
31      border-radius: 5px;
32      border: none;
33      cursor: pointer;
34    }
35    .menubtn:hover {
36      background-color: #3092f3;
37      color: #ffffff;
38    }
39    #nnbox #wwbox #ccbox #aabox .menubtn:active {
40      background-color: #3092f3;
41      color: #ffffff;
42      visibility: visible;
43    }
44  }
45  .menudeschead {
46    font-size: 40px;
47    font-family: Arial, Helvetica, sans-serif;
48    color: #6c6b6b;
49  }
50  .menudescpara {
51    font-size: 15px;
52    font-family: Arial, Helvetica, sans-serif;
53    color: #6c6b6b;
54    line-height: 30px;
55  }
56 </style>
57 </head>
58 <body class="maincontainer">
59   <div class="container">
60     <div class="header">
61       Meet the Speakers
62     </div>
63     <div class="buttongrp">
64       <button class="menubtn" name="netninja" value="netninja">The Net Ninja</button>
65       <button class="menubtn" name="webwiz" value="webwiz">The Web Wizard</button>
66       <button class="menubtn" name="capcode" value="capcode">Captain Code</button>
67       <button class="menubtn" name="angavg" value="angavg">Angular Avenger</button>
68     </div>
69     <div class="menudesc">
70       <div class="menudeschead">
71         The Net Ninja
72       </div>
73       <div class="menudescpara">
74         Lorem Ipsum has been the industry's standard dummy text ever since the 1500s, when an unknown
75         printer took a galley of type and scrambled it to make a type specimen book.<br>
76         Lorem Ipsum has been the industry's standard dummy text ever since the 1500s, when an unknown
77         printer took a galley of type and scrambled it to make a type specimen book.
78       </div>
79     </div>
80   </div>
81 </body>
82 </html>
```

## OUTPUT

### Meet the Speakers

The Net Ninja

The Web Wizard

Captain Code

Angular Avenger

#### The Net Ninja

Lorem Ipsum has been the industry's standard dummy text ever since the 1500s, when an unknown printer took a galley of type and scrambled it to make a type specimen book.  
Lorem Ipsum has been the industry's standard dummy text ever since the 1500s, when an unknown printer took a galley of type and scrambled it to make a type specimen book.