

8

Active deals

VIEW MORE

2

New deals

VIEW MORE

48 M

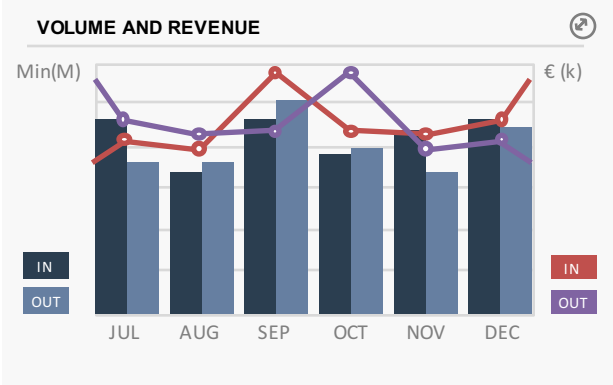
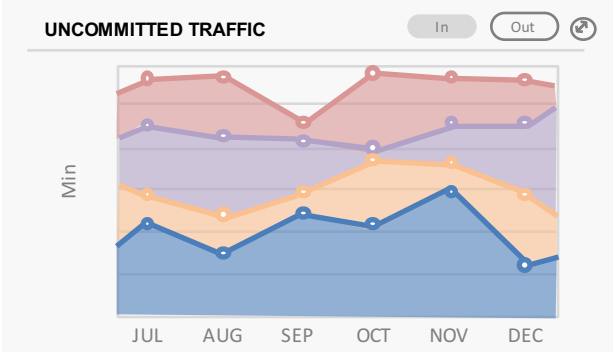
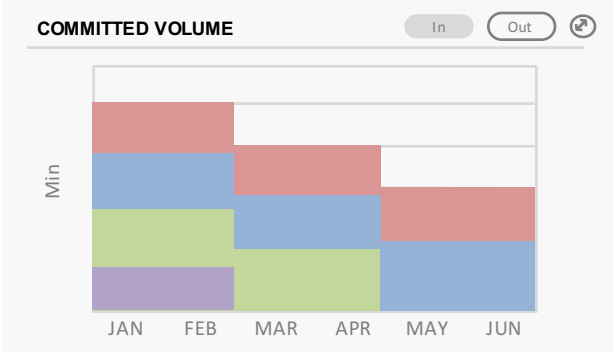
Committed volume

VIEW MORE

+18%

Volume trend

VIEW MORE



TOP UNCOMMITTED

FILTER BY

Belgacom – Sweden – Telia (Mobile)	987 654
Belgacom – Sweden (Fixed)	876 543
Sprint – Sweden Telenor (Mobile)	765 432
Telenor – Sweden – Tele2 (Mobile)	654 321
Telenor – Sweden	543 210
Telenor – Sweden	432 109
Telenor – Sweden	321 098

SHORTFALL WARNING

% Vol Filter by

12345 – Belgacom – Sweden (Fixed)	12%	5 days
32165 – AT&T – Sweden (Mobile)	8%	35 days
87456 – Telenor – Sweden (Mobile)	5%	35 days
45678 – Sprint – Sweden (Fixed)	3%	2 months
95135 – Telia – Sweden	3%	2 months

FULFILMENT PROJECTION

FILTER BY

12365 – Telenor – Sweden – Telia (Mobile)	5 days
12365 – Telenor – Sweden (Fixed)	35 days
12365 – Telenor – Sweden Telenor (Mobile)	35 days
12365 – Telenor – Sweden – Tele2 (Mobile)	2 months
12365 – Telenor – Sweden	2 months

AGREEMENTS FOR SWEDEN

Deal destinations Direction Start date End date Committed Total volume Trend Required

1025 - AT&T	In	2015-04-01	2015-09-30	4 200 000	2 069 107	10 770	50 736
Sweden	In	2015-04-01	2015-09-30	2 500 000	1 145 281	5 848	32 255
- Sweden		2015-04-01	2015-09-30		1 145 281	5 848	
Sweden - Mobiles	In	2015-04-01	2015-09-30	1 700 000	923 826	4 922	18 480
- Sweden - Mobile Comviq		2015-04-01	2015-09-30		243 234	1 538	
- Sweden - Mobile H13G		2015-04-01	2015-09-30		142 421	650	
- Sweden - Mobile Others		2015-04-01	2015-09-30		4 322	24	
- Sweden - Mobile Telenor		2015-04-01	2015-09-30		214 414	979	
- Sweden - Mobile Telia Mobile		2015-04-01	2015-09-30		319 435	1 731	
1065 - Telenor	In	2015-04-01	2015-09-30	4 200 000	2 069 107	60 852	55 651
1092 - Sprint	In	2015-04-01	2015-09-30	4 200 000	2 069 107	72 213	62 410
1101 - Belgacom	In	2015-04-01	2015-09-30	4 200 000	2 069 107	10 770	40 152