

Super Amazing Report Title Goes Here

Company Name Goes Here

This is where you put a really cool summary about your awesome business stuff and things

Executive Summary

Wow, what an executive summary! Our company did some really neat things this quarter. We made money, sold stuff, and everyone was happy. Much business, very success!

Market Analysis

The market is doing market things. People want our products because they're pretty cool. Competition? What competition? We're the best!

Financial Highlights

Money went up! Revenue was like, super high. We counted lots of dollars and put them in the bank. Financial stuff happened and it was good.

Product Features

Technical Achievements

- Feature that does cool stuff
- Another feature that's even cooler
- This feature will blow your mind
- Revolutionary thing-a-ma-jig
- Secret sauce ingredient
- Servers didn't catch fire
- Code actually worked sometimes
- Built something with microservices (very fancy)
- Automated the boring stuff
- Added more blinking lights to the dashboard

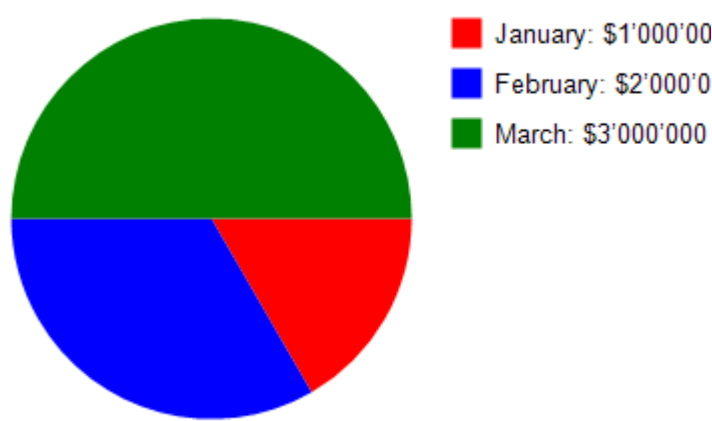
Customer Success Metrics

- Customers think we're pretty neat: 99%
- Would recommend to a friend: definitely maybe
- Nobody ran away screaming: 100%
- Response time faster than a caffeinated cheetah
- Support tickets went poof like magic

Sales Performance

Month	Revenue (\$)	Units Sold
January	CHF 1'000'000.00	500
February	CHF 2'000'000.00	800
March	CHF 3'000'000.00	1200

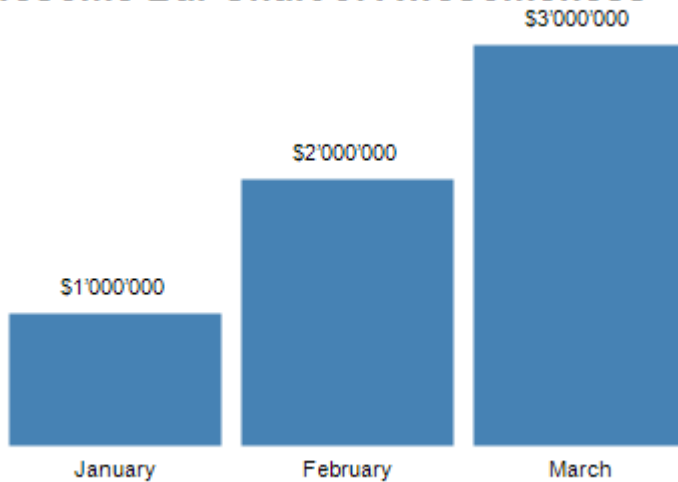
Cool Pie Chart Haha



Bar Chart - Revenue Comparison

Line Chart - Revenue Trend

Awesome Bar Chart of Awesomeness



Super Trendy Line Chart

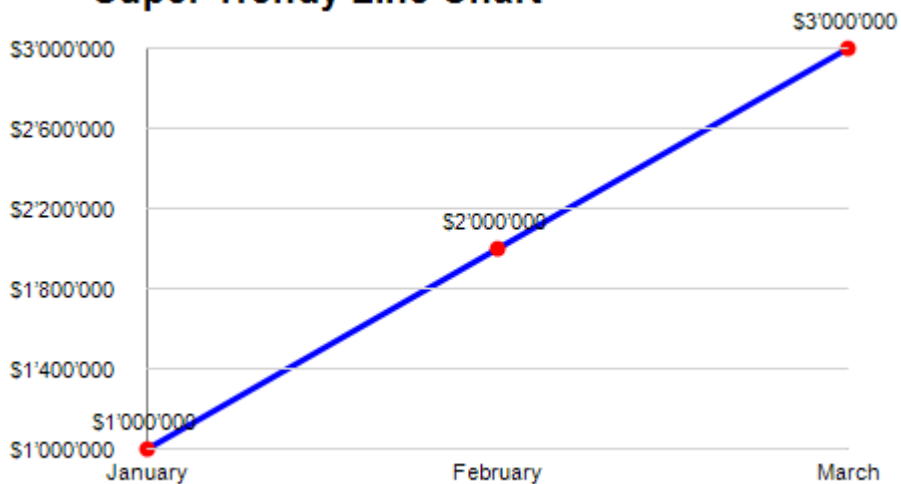


Chart Summary

Look at all these amazing charts! Pie charts for proportions, bar charts for comparisons, and line charts for trends. Much data visualization, very business!

Future Outlook

The future looks bright! We're going to do more cool stuff, make more money, and probably invent flying cars or something equally awesome.