

blinkit

India's Last minute App

FILTER PANEL

OUTLET LOCATION
All

OUTLET SIZE
All

ITEM TYPE
All

CREATED BY
SACHIN

\$1.20M

TOTAL SALES



\$140.99

AVG SALES



3.92

AVG RATING



8523

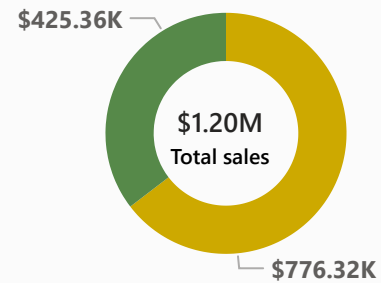
NUMBER OF ITEM



Total sales	Avg sales	Number_of_item	avg_Rating
-------------	-----------	----------------	------------

FAT CONTENT

Low Fat Regular

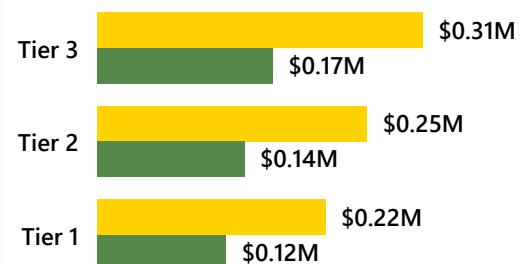


ITEM TYPE

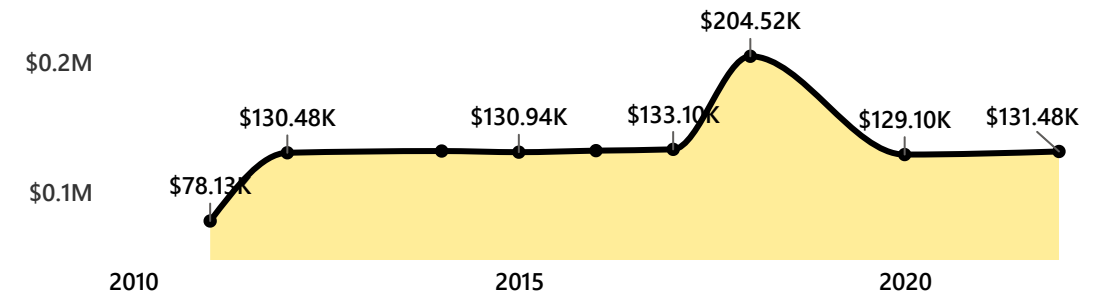
Fruits a...	\$178.12K
Snack F...	\$175.43K
Househ...	\$135.98K
Frozen ...	\$118.56K
Dairy	\$101.28K
Canned	\$90.71K
Baking ...	\$81.89K
Health ...	\$68.03K
Meat	\$59.45K
Soft Dri...	\$58.51K
Breads	\$35.38K
Hard Dr...	\$29.33K
Others	\$22.45K
Starchy ...	\$21.88K
Breakfast	\$15.60K
Seafood	\$9.08K

FAT BY OUTLET

Low Fat Regular

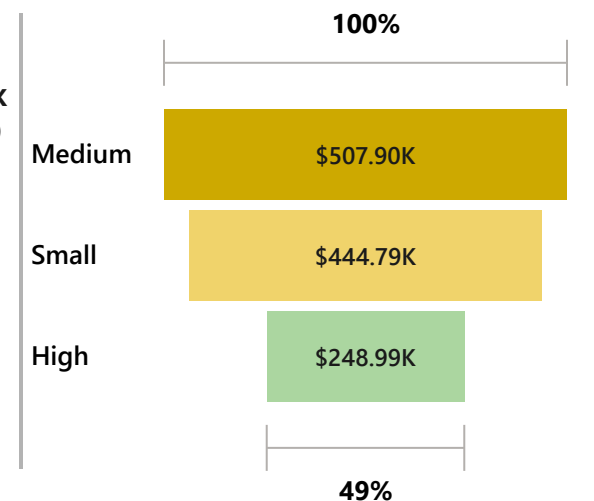
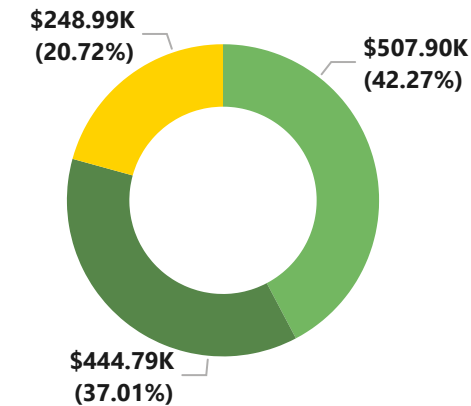


OUTLET ESTABLISHMENT



OUTLET SIZE

OUTLET LOCATION



OUTLET TYPE

Outlet Type	Total sales	No of items	Avg sales	Avg Rating	Item Visibility
Grocery Store	\$151.94K	1083	\$140.29	4	0.10
Supermarket Type2	\$131.48K	928	\$141.68	4	0.06
Supermarket Type1	\$787.55K	5577	\$141.21	4	0.06
Supermarket Type3	\$130.71K	935	\$139.80	4	0.06