

Project on

EDA – Analysis of AMCAT Data

Employment about the expectations & realities among engineer employees:
the AMEO employment outcome report case study.

Presented by: Satve Pukhraj Magan.



❖ Agenda

- Business Problem.
- Goals and objectives of the Project.
- Description of the data.
- Data Preparations.
- Univariate analyses.
- Bivariate analysis.

❖ Business Problem.

➤ Problem Statement.

- ✓ “India increases the population of engineering students by 1.5 million every academic year. What are their chances of getting jobs and paid after graduating from university?”
- ✓ Evaluate the extent of barriers to employment and wage differentials of holders of engineering degrees, and how these variations affected wages and job content supported by data sourced from Connections: Case studies in the Occupational Outlook Handbook published by The Times of India.

❖ Objective of the Project.

- ✓ Assume that it is your main purpose to be mathematically sound when performing EDA for AMEO data.
- ✓ Seek to validate the magazine The Times of India regarding its claims on salaries and occupations for those who graduated as engineers.
- ✓ Explore as well those who get to work and how much they earn.

❖ Critical Aspects of the Collection of Share Information on Data Slide

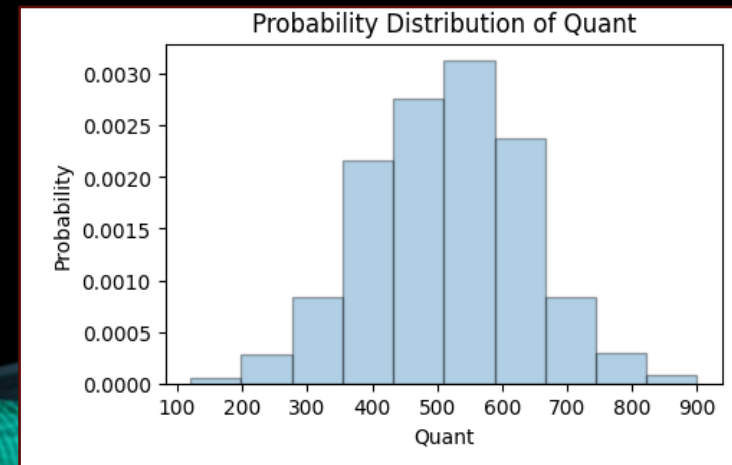
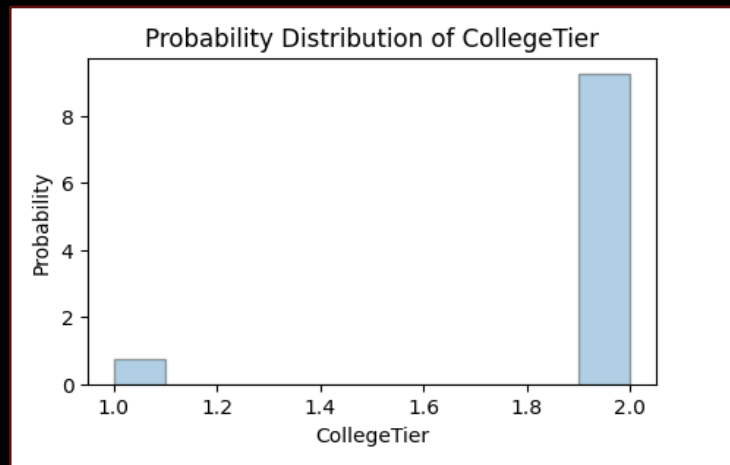
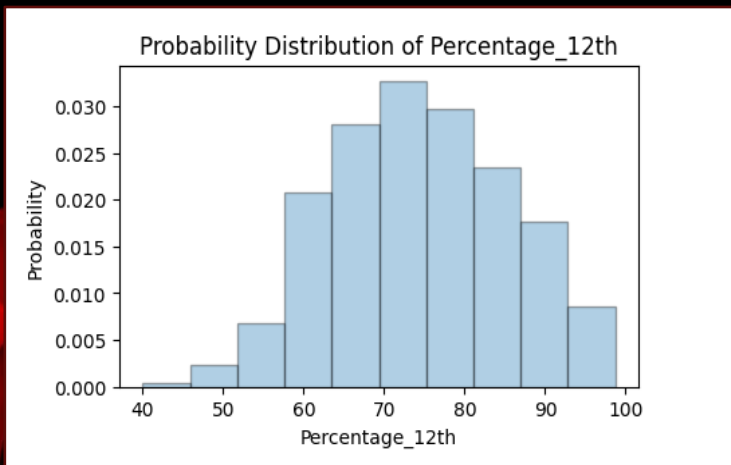
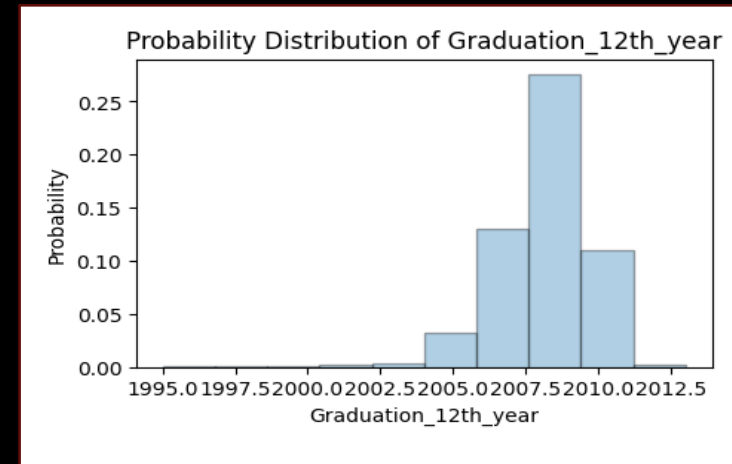
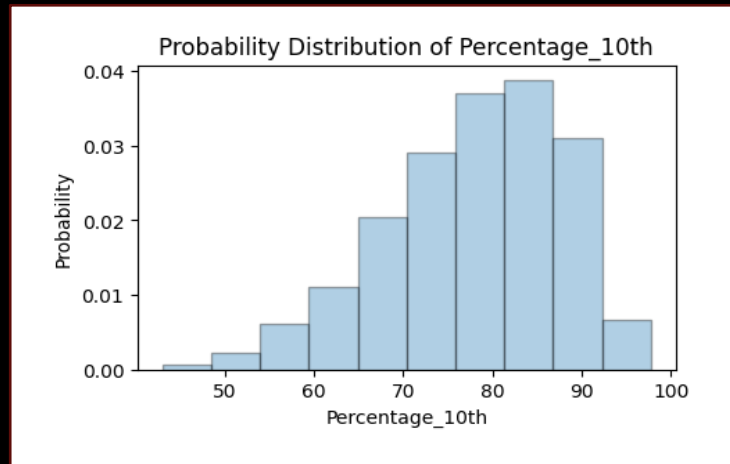
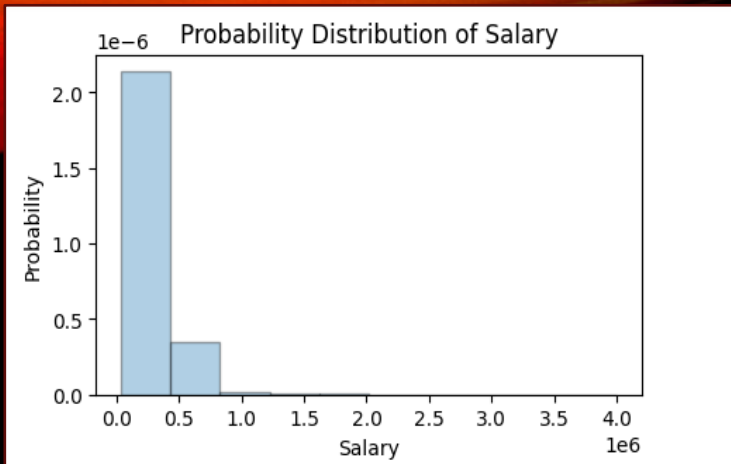
- ✓ **Dataset:** Aspiring Mind Employment Outcome 2015 (AMEO)
- ✓ **Target population:** Engineer Graduates
- ✓ **For the outcome:** Salary, Status, Location
- ✓ **For the explanatory:** cognitive skill, technical skill, personality skill, age

❖ Data Cleaning

- ✓ Superfluous columns were deleted.
- ✓ Attributes were converted into more useful attributes.
- ✓ Incorrect data types were substituted with correct data types.
- ✓ Obvious errors in typing were rectified (the use of city names in the Job city attribute).
- ✓ Looks variations for Board types and specializations were standardized.

❖ 1.Univariate Analysis

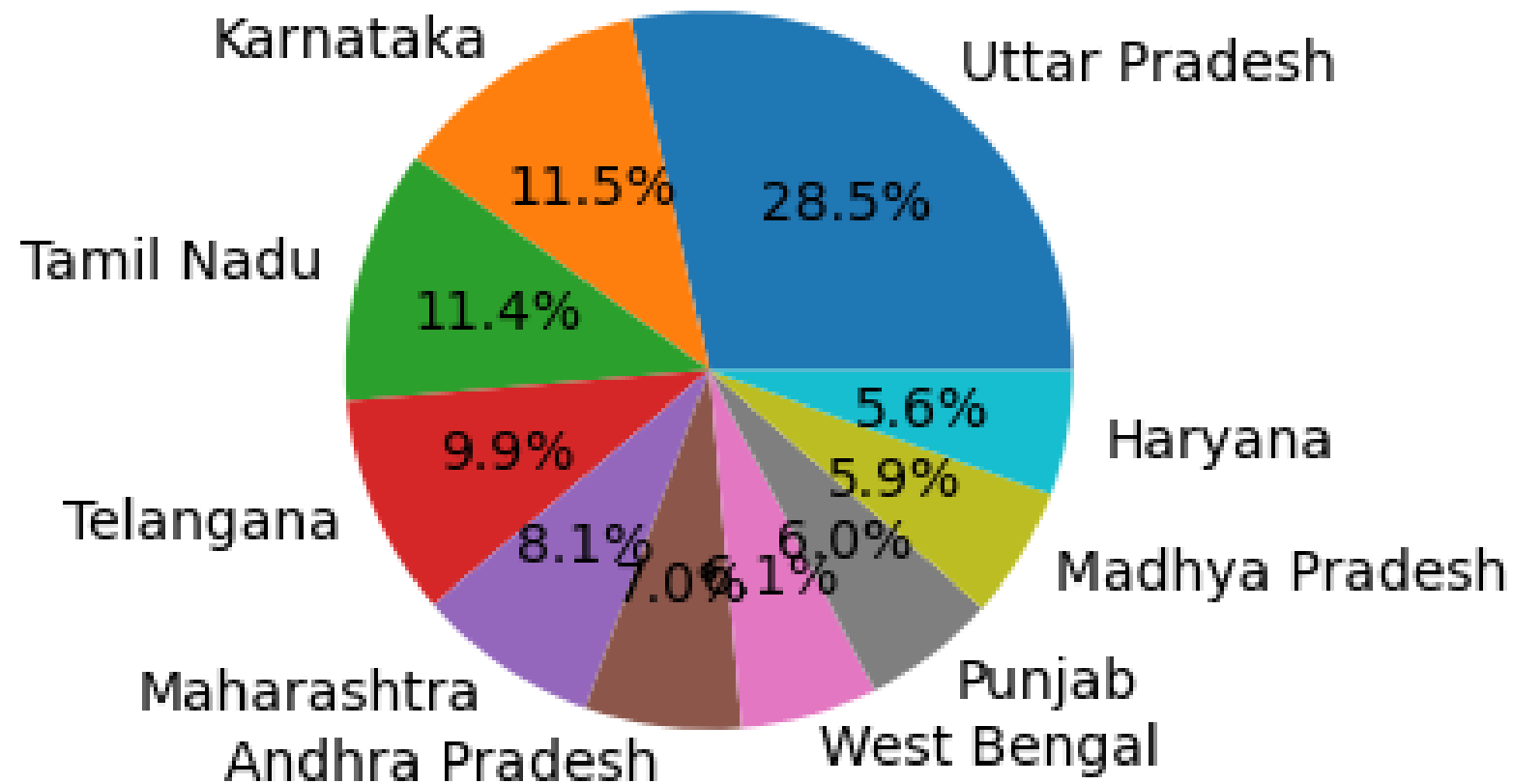
- ✓ **Salary:** Overall, the largest proportion of this group earns less than ₹1,000,000.
- ✓ **10th Standard:** The majority of the scores scored by the individuals fall within the range of 75%-85%.
- ✓ **12th Standard:** The majority of the scores scored between 70%-75%.
- ✓ **AMCAT Scores:** Most individuals scored English, Logical, and Quant parts in the range of 500-600.
- ✓ **Engineering Subjects:** All mean-scored subjects of Computer Science, Mechanical and Electrical Engineering have low mean scores as it is most underrated.
- ✓ **Personality Scores:** Most of the people's average personality scores lie between -1 and 1.



❖ 2.Univariate Analysis.

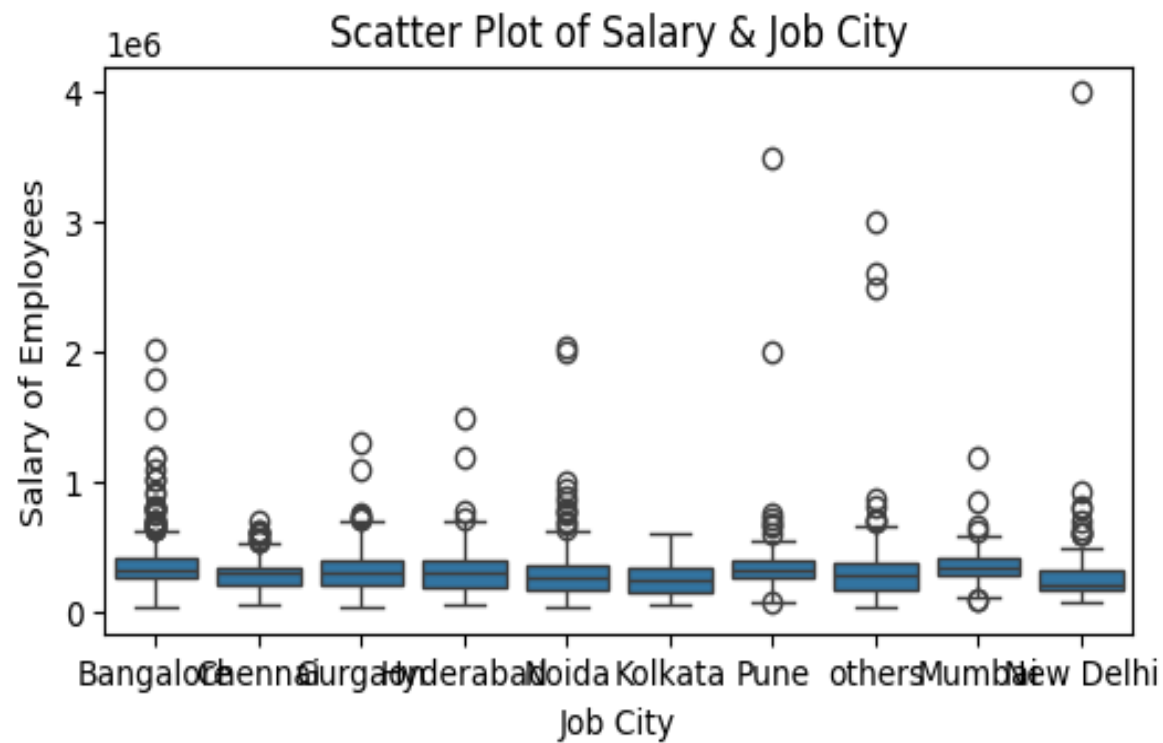
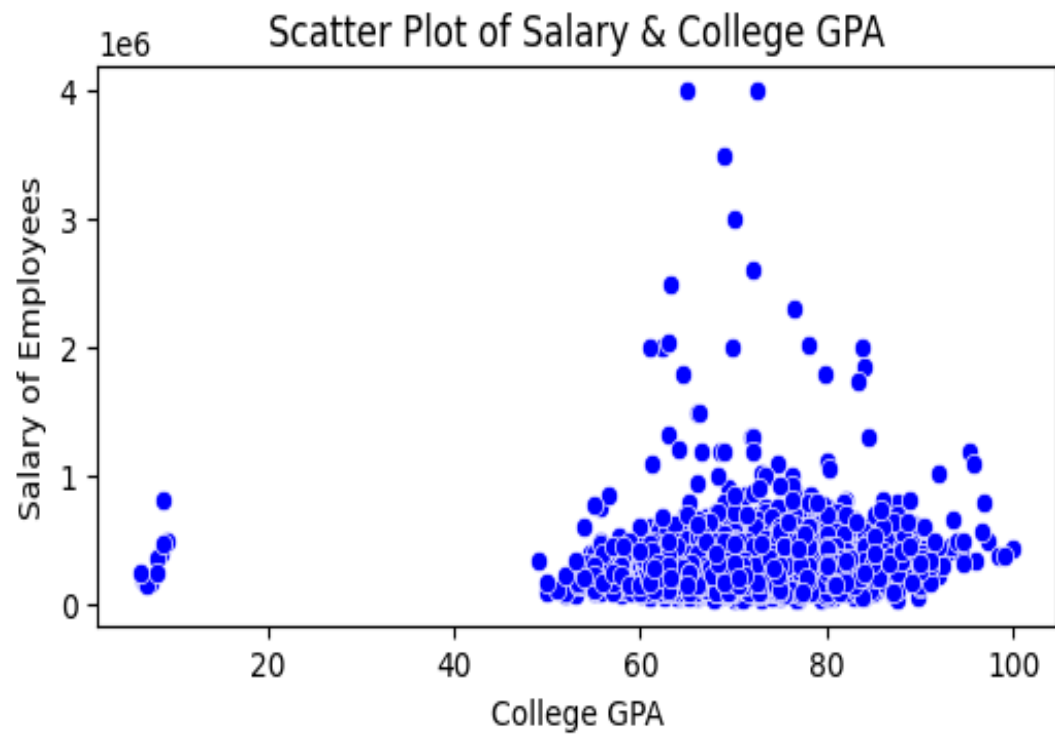
- ✓ **Gender:** There are more males than females in the data set.
- ✓ **10th and 12th boards:** Mostly from the state board or CBSE.
- ✓ **Degree:** Mostly B.Tech/B.E.
- ✓ **Specialization:** Most of the engineers are from CS, IT, and Electronics Communication.
- ✓ **Geographic:** Most appeared for the MCAT from Uttar Pradesh.

Top 10 States who have appeared in AMCAT exam



❖ Bivariate analysis

- ✓ **College GPA vs Salary:** Most have a GPA between 60 and 90 and earn between ₹2 lakh and ₹10 lakh per annum.
- ✓ **Degree Type:** M.Tech graduates earn higher salaries as compared to B.Tech.
- ✓ **Gender and Knowledge:** No significant differences were found.
- ✓ **Wages by gender:** slightly higher wages for men compared to women.
- ✓ Those who do not give details of the 12th Board or earn more than ICSE.



Thank you!

