



Estado Libre Asociado de Puerto Rico

Departamento de Estado

Informe estadístico del Registro de Corporaciones

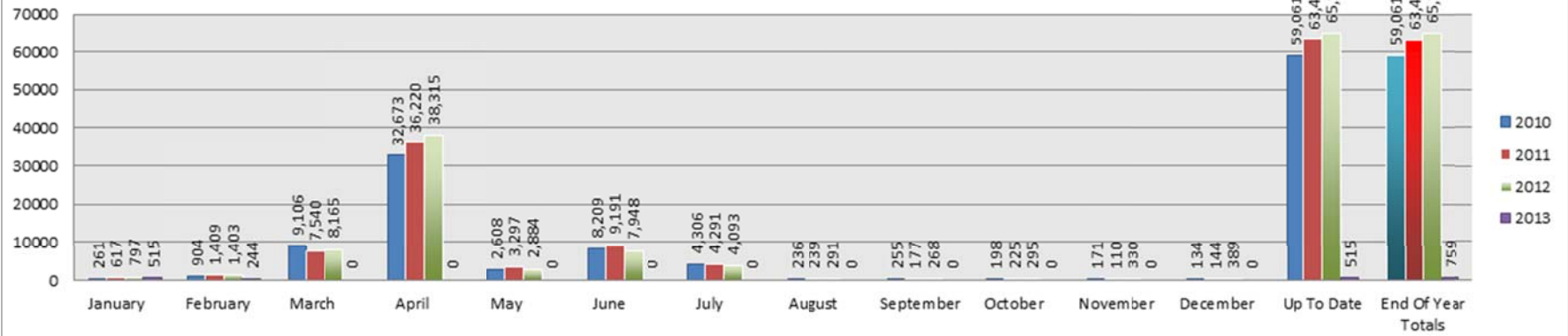
Data							
(Annual Reports/Annual Dues Comparison)							
YEAR	PROFIT	%	NON-PROFIT	%	LLC	%	TOTALS
2009	13,725	81%	2,431	14%	768	5%	16,924
2010	48,845	83%	8,682	15%	1,536	3%	59,063
2011	50,290	79%	9,712	15%	3,457	5%	63,459
2012	50,459	78%	9,699	15%	4,895	8%	65,053
2013	50,528	78%	9,736	15%	4,915	8%	65,179
DIFF:10-09	35,120	256%	6,251	257%	768	100%	42,139
DIFF:11-10	1,445	3%	1,030	12%	1,921	125%	4,396
DIFF:12-11	169	0%	-13	0%	1,438	42%	1,594
DIFF:13-12	69	0%	37	0%	20	0%	126

New Creations by Class		Distribution of Hours				
Class	%				Qty.	%
CorpType		Total Creations Filed			Counts	
-----		Business hours (8-5)			-----	
CLOSE_CORPORATION	9.45%	Off Business hours except SAT and SUN			34,848	
CORPORATION	72.50%	SAT and SUN			24,520	
LIMITED_LIABILITY_COMPANY	17.82%	Certificates of Good Standing				
LIMITED_LIABILITY_PARTNERSHIP	0.22%	Year	Paper	Online	Combined	
MUNICIPAL_DEVELOPMENT	0.01%	2010	13,593	134	13,727	
		2011	13,304	4,851	18,155	
		2012	5,116	18,554	23,670	
		2013	3,037	27,243	30,280	
		2014	224	2,893	3,117	

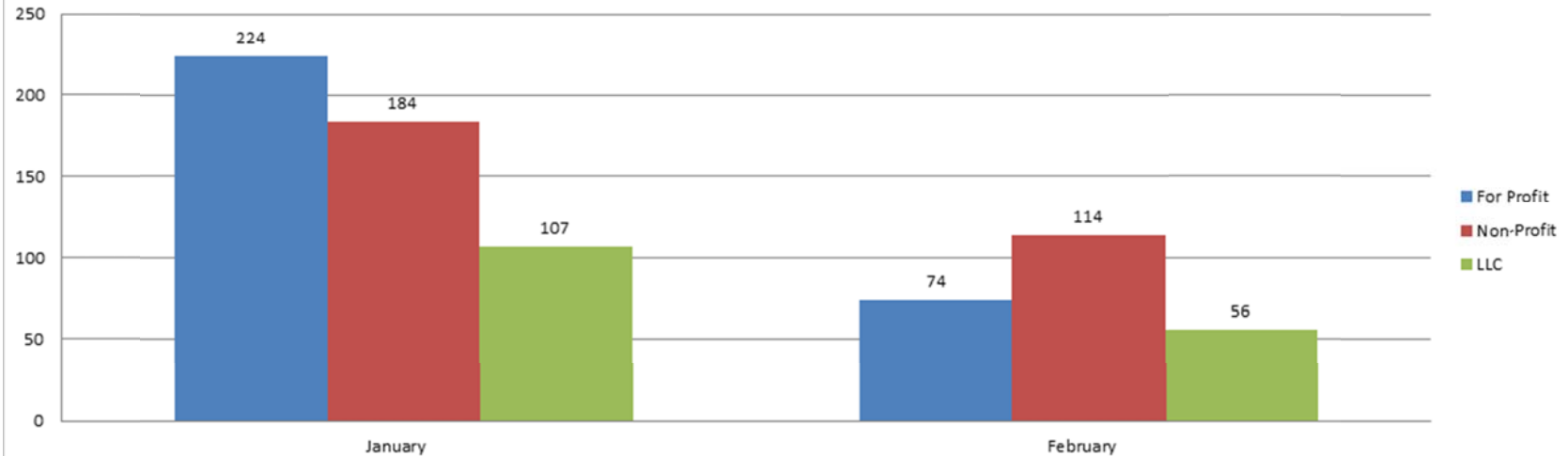
Online New Creations				New Creations Comparison (Paper VS Online)			
Month-Year	For Profit	Non Profit	Sub Total	Month-Year	Online	Paper	Combined
May-11	483	204	687	May-11	687	697	1,384
Jun-11	748	300	1,048	Jun-11	1,048	375	1,423
Jul-11	607	291	898	Jul-11	898	303	1,201
Aug-11	640	240	880	Aug-11	880	289	1,169
Sep-11	721	324	1,045	Sep-11	1,045	371	1,416
Oct-11	728	328	1,056	Oct-11	1,056	272	1,328
Nov-11	638	275	913	Nov-11	913	189	1,102
Dec-11	597	208	805	Dec-11	805	196	1,001
Jan-12	796	342	1,138	Jan-12	1,138	138	1,276
Feb-12	795	372	1,167	Feb-12	1,167	155	1,322
Mar-12	884	339	1,223	Mar-12	1,223	189	1,412
Apr-12	744	317	1,061	Apr-12	1,061	177	1,238
May-12	883	311	1,194	May-12	1,194	186	1,380
Jun-12	803	313	1,116	Jun-12	1,116	134	1,250
Jul-12	662	275	937	Jul-12	937	115	1,052
Aug-12	806	307	1,113	Aug-12	1,113	115	1,228
Sep-12	770	288	1,058	Sep-12	1,058	103	1,161
Oct-12	854	302	1,156	Oct-12	1,156	105	1,261
Nov-12	556	211	767	Nov-12	767	71	838

Online New Creations				New Creations Comparison (Paper VS Online)			
Dec-12	600	233	833	Dec-12	833	77	910
Jan-13	1,027	296	1,323	Jan-13	1,323	116	1,439
Feb-13	910	387	1,297	Feb-13	1,297	104	1,401
Mar-13	835	342	1,177	Mar-13	1,177	115	1,292
Apr-13	879	373	1,252	Apr-13	1,252	153	1,405
May-13	893	323	1,216	May-13	1,216	144	1,360
Jun-13	784	292	1,076	Jun-13	1,076	116	1,192
Jul-13	748	251	999	Jul-13	999	105	1,104
Aug-13	925	319	1,244	Aug-13	1,244	123	1,367
Sep-13	763	277	1,040	Sep-13	1,040	98	1,138
Oct-13	777	284	1,061	Oct-13	1,061	111	1,172
Nov-13	596	221	817	Nov-13	817	100	917
Dec-13	600	188	788	Dec-13	788	108	896
Jan-14	849	302	1,151	Jan-14	1,151	117	1,268
Feb-14	237	74	311	Feb-14	311	36	347

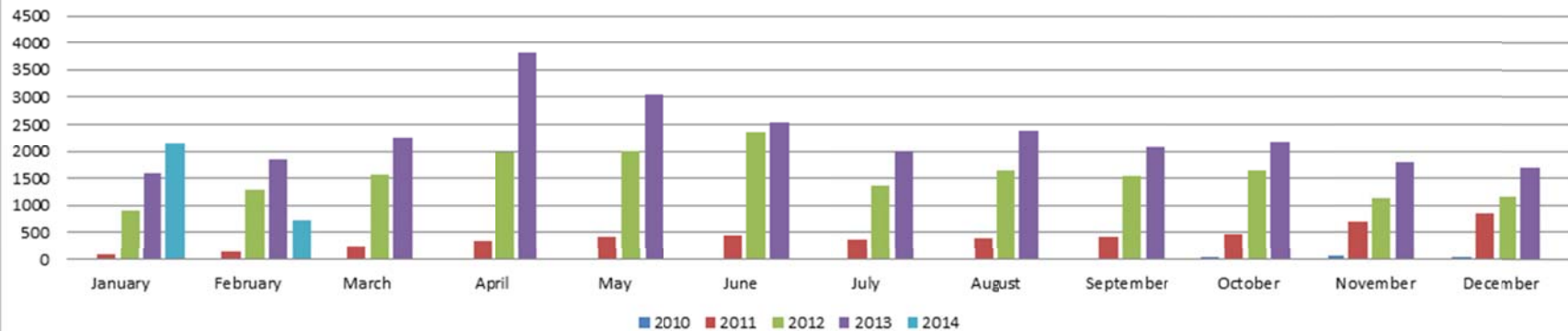
2013 Annual Report / Annual Dues



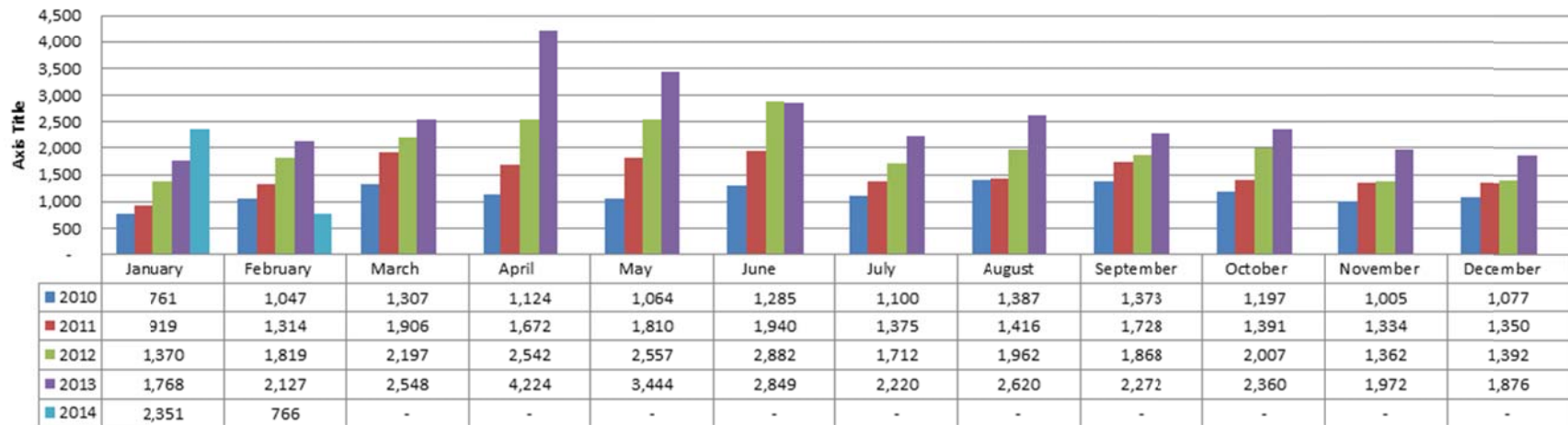
2013 Season - Annual Report/Due

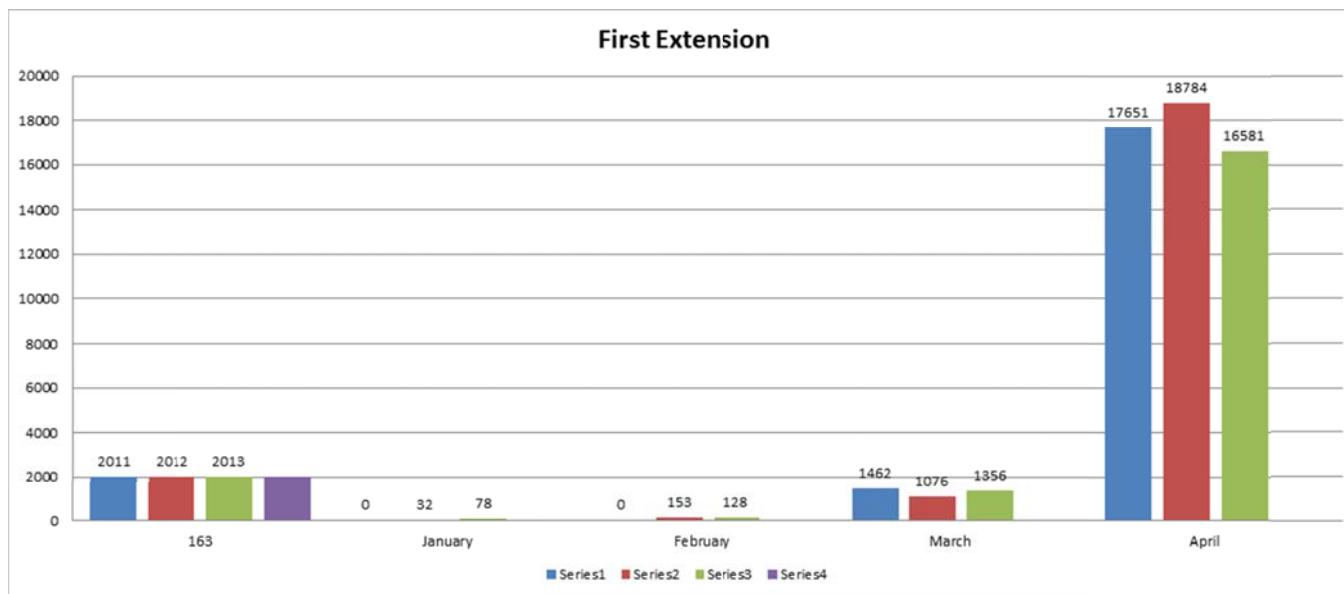
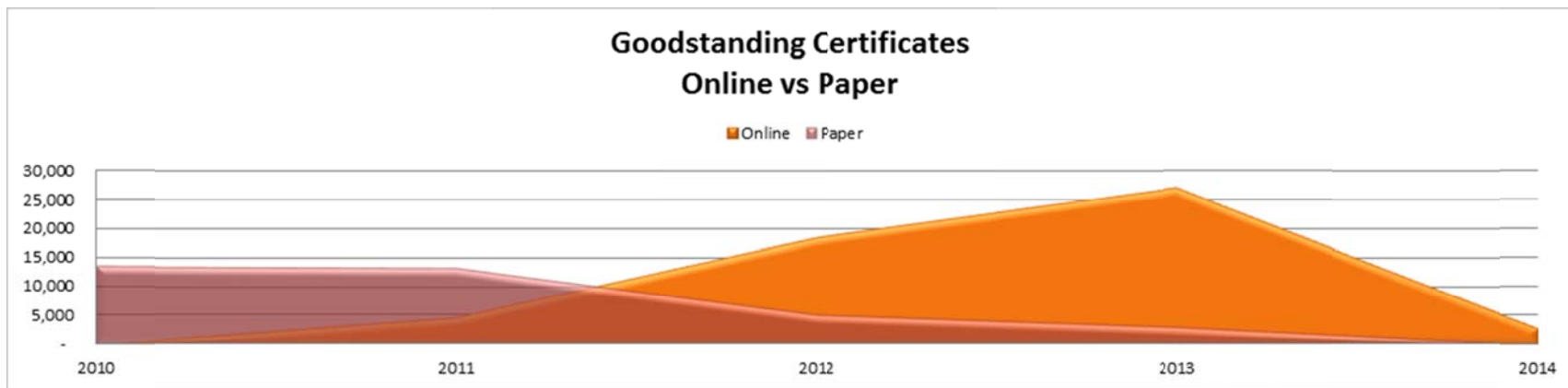


Online Goodstanding

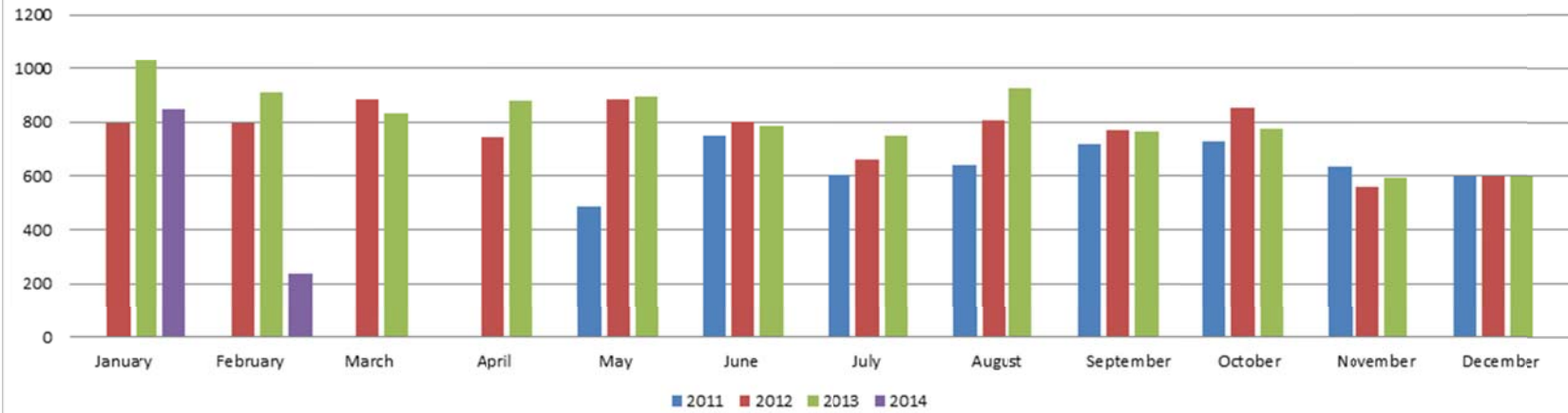


Combined Goodstandings Month to Month

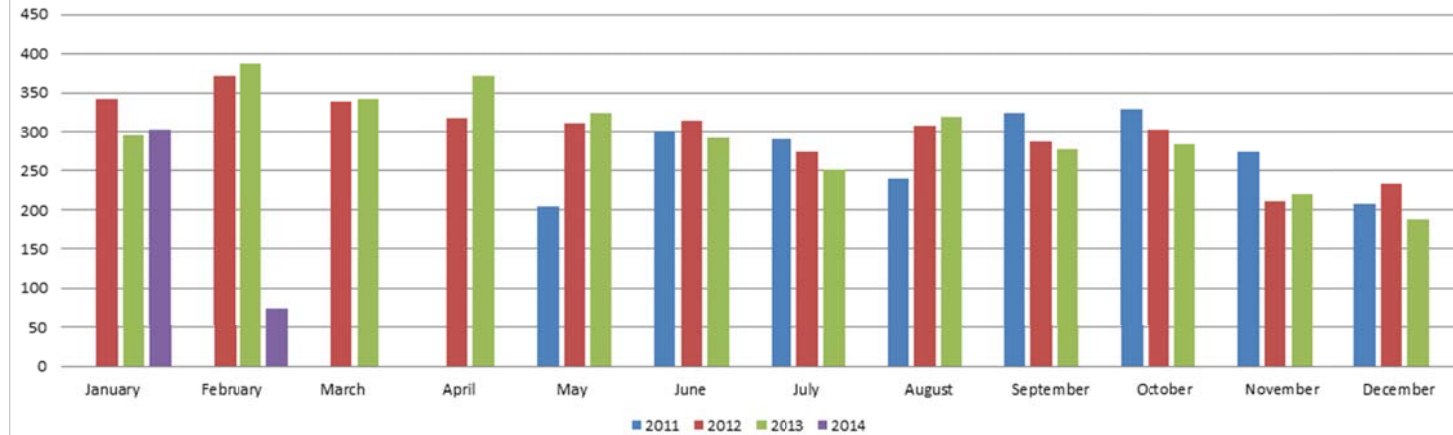


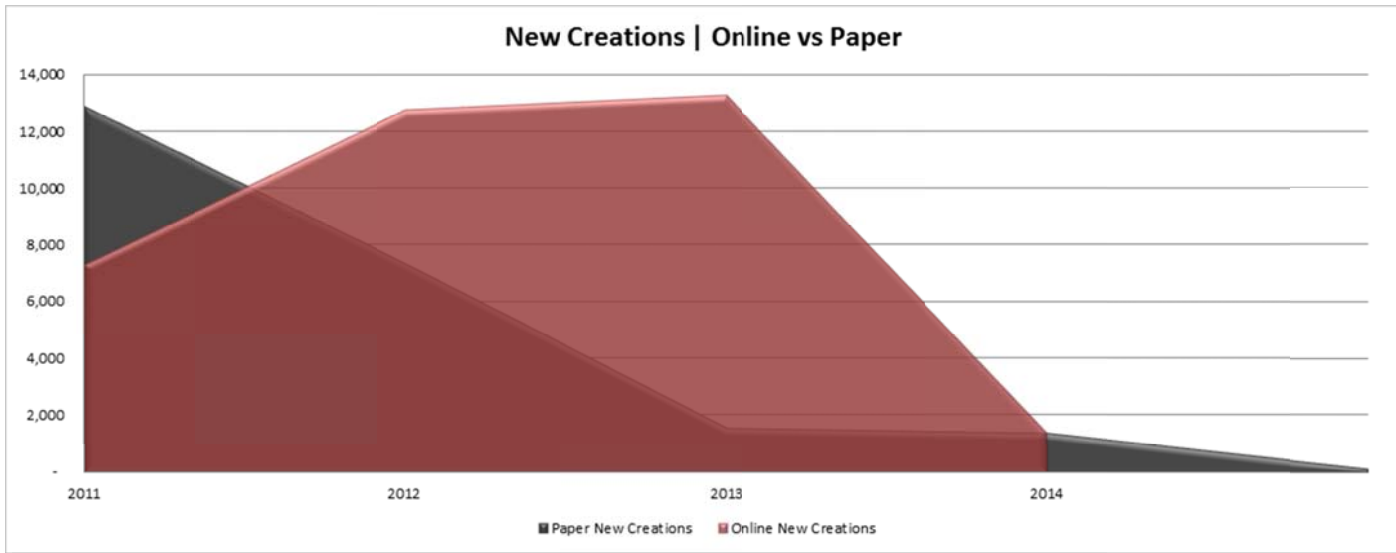
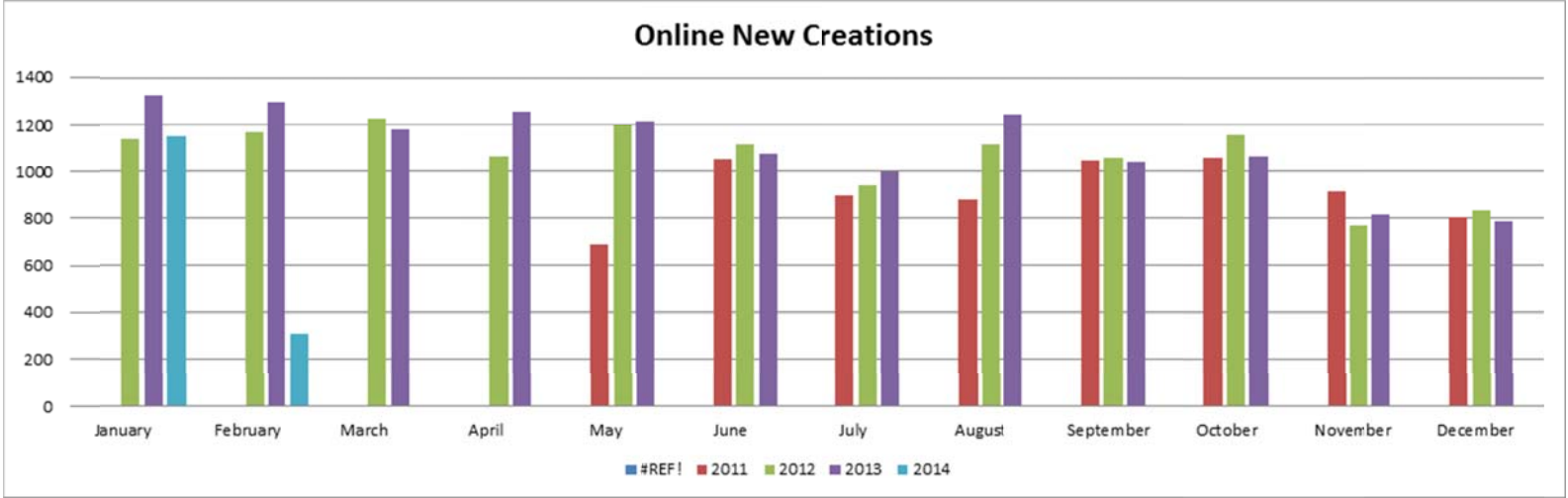


Online New Creations - For Profit



Online New Creations - Non Profit







Marvin R. Márquez

Project Manager

File ONE LLC.

(787) 309-8382

(787) 722-2121 X6247

<http://www.fileoneinc.com>

mmarquez@fileoneinc.com

Recibido: 10 de febrero de 2014