

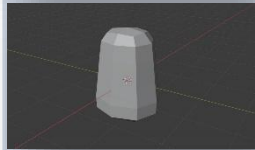
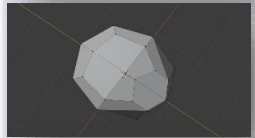
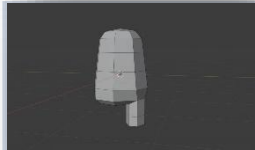




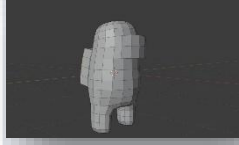



Basic workflow of Blender Workshop

Step	Description	Illustration
1	Add Object	
2	Subdivision Surface Modifier	
3	Scale Function	
4	Edit Mode, Node Selection, Grab Function	
5	Extrude Function	
6	Subdivision Surface Modifier	

Basic workflow of Blender Workshop

Step	Description	Illustration
7	Vertices Selection, Delete Function	
8	Mirror Modifier	
9	Proportional Editing Mode, Grab Function	
10	Extrude Function	
11	Subdivision Surface Modifier	
12	Question Time	