

Tugas Jobsheet 2

Nama: Anselmus Marcel Putra Andria

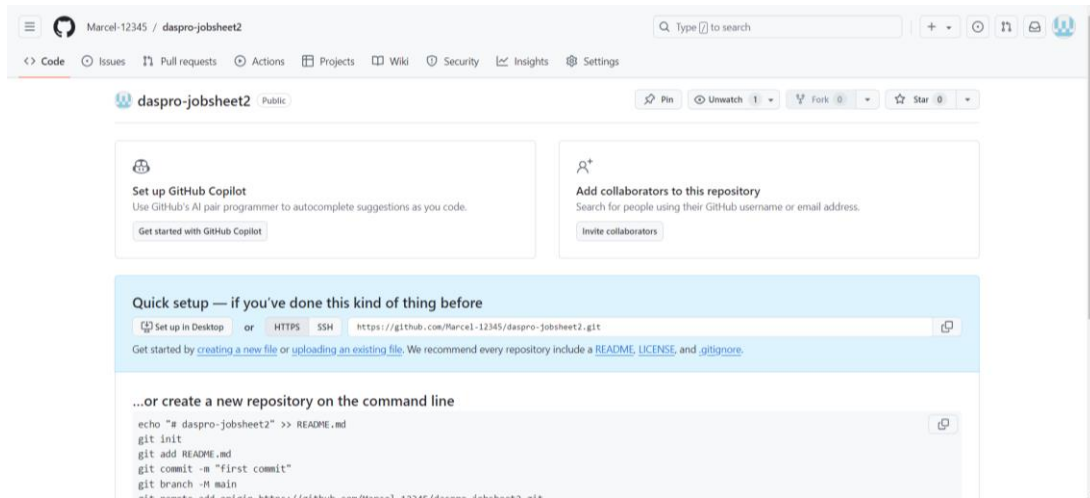
NIM: 244107020141

Kelas: TI 1D

No. Absen: 5

Percobaan 1

1. Buka GitHub, Login, buat repositori baru sampai muncul ini:



2. Setelah itu, download aplikasi Git dan install, setelah itu, buka aplikasinya dan buat seperti ini:

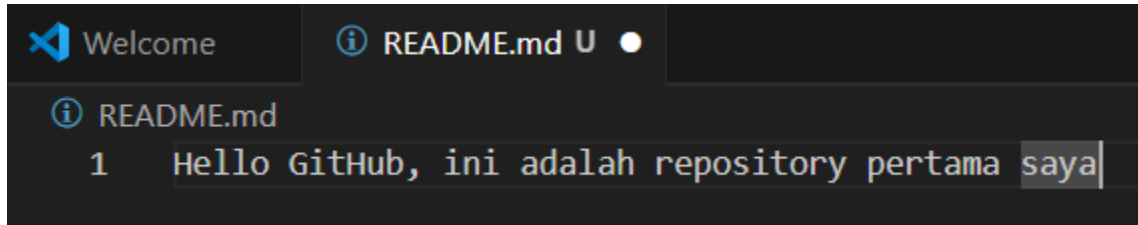
```
MINGW64:/c/Users/FX506/daspro-jobsheet2
FX506@LAPTOP-EEFA6P00 MINGW64 ~
$ git clone https://github.com/Marcel-12345/daspro-jobsheet2
Cloning into 'daspro-jobsheet2'...
warning: You appear to have cloned an empty repository.

FX506@LAPTOP-EEFA6P00 MINGW64 ~
$ dir
AppData
Application\ Data
Contacts
Cookies
Creative\ Cloud\ Files\ Personal\ Account\ [REDACTED]@ [REDACTED].com\ E22673AE52E1C
D4E0A490D4C@AdobeID
Documents
Downloads
Dropbox
Favorites
IntelGraphicsProfiles
Links
Local\ Settings
Music
My\ Documents
NTUSER.DAT
NTUSER.DAT{edab4340-5ca3-11ed-a959-14d4248e3434}.TM.blf
NTUSER.DAT{edab4340-5ca3-11ed-a959-14d4248e3434}.TMContainer00000000000000000001
.regtrans-ms
NTUSER.DAT{edab4340-5ca3-11ed-a959-14d4248e3434}.TMContainer00000000000000000002
.regtrans-ms
NetHood
OneDrive
PrintHood
Recent
Saved\ Games
Searches
SendTo
Start\ Menu
Sti_Trace.log
Templates
Videos
daspro-jobsheet2
ntuser.dat.LOG1
ntuser.dat.LOG2
ntuser.ini

FX506@LAPTOP-EEFA6P00 MINGW64 ~
$ cd daspro-jobsheet2/

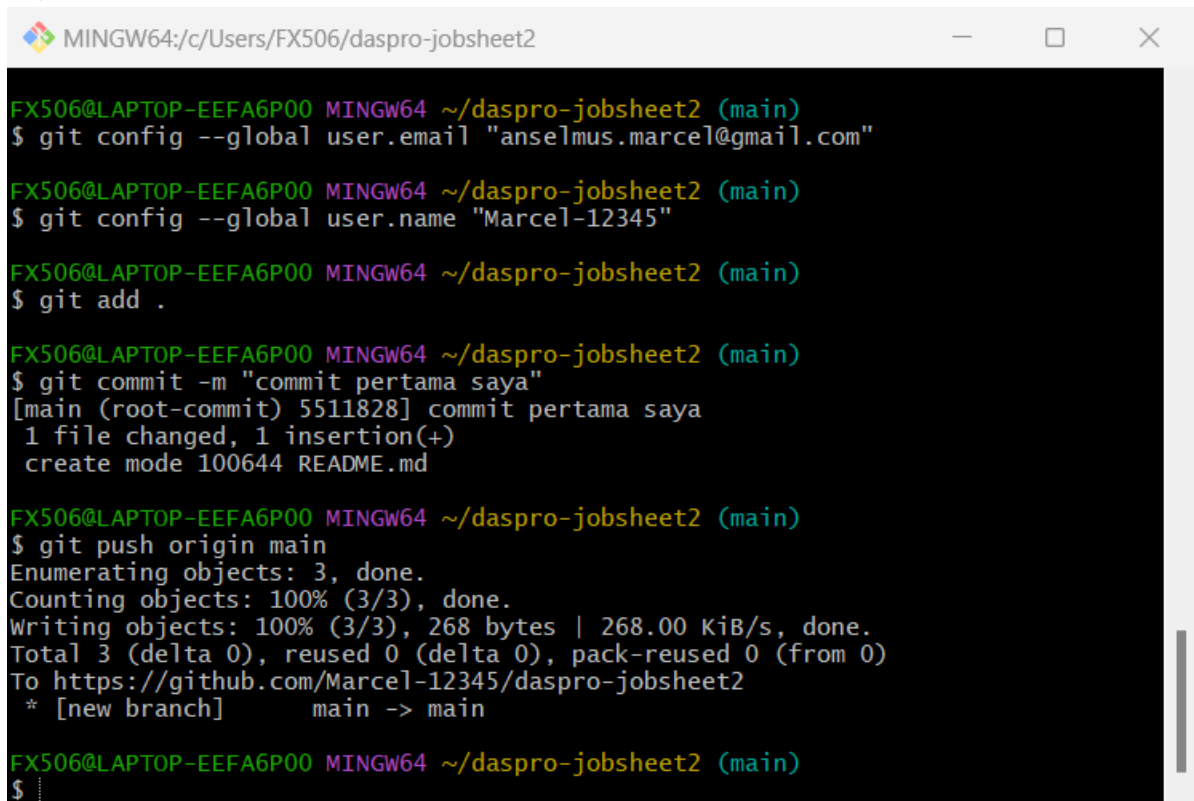
FX506@LAPTOP-EEFA6P00 MINGW64 ~/daspro-jobsheet2 (main)
$
```

- Setelah itu, buka folder tersebut di Visual Studio Code, lalu buat file baru, beri nama README.md, lalu buat teks seperti ini:



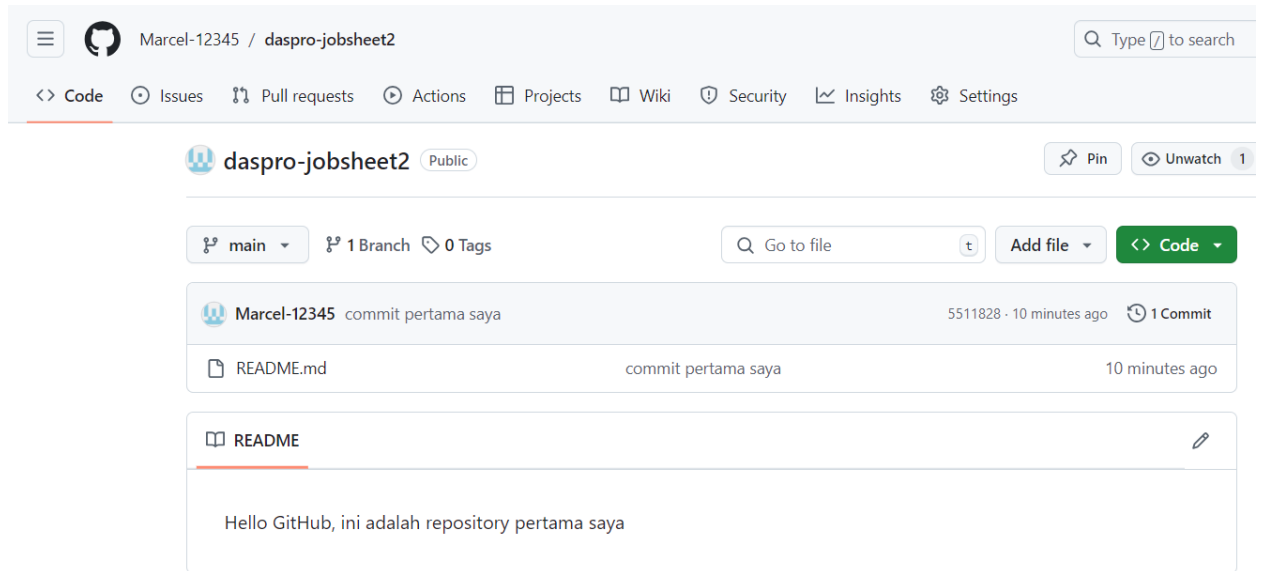
```
Welcome  ⓘ README.md U ●  
ⓘ README.md  
1 Hello GitHub, ini adalah repository pertama saya
```

- Setelah itu, kasih tahu nama dan E-mail akun GitHub anda, lalu lakukan secara berurutan seperti ini:



```
MINGW64:/c/Users/FX506/daspro-jobsheet2  
FX506@LAPTOP-EEFA6P00 MINGW64 ~/daspro-jobsheet2 (main)  
$ git config --global user.email "anselmus.marcel@gmail.com"  
FX506@LAPTOP-EEFA6P00 MINGW64 ~/daspro-jobsheet2 (main)  
$ git config --global user.name "Marcel-12345"  
FX506@LAPTOP-EEFA6P00 MINGW64 ~/daspro-jobsheet2 (main)  
$ git add .  
FX506@LAPTOP-EEFA6P00 MINGW64 ~/daspro-jobsheet2 (main)  
$ git commit -m "commit pertama saya"  
[main (root-commit) 5511828] commit pertama saya  
1 file changed, 1 insertion(+)  
create mode 100644 README.md  
FX506@LAPTOP-EEFA6P00 MINGW64 ~/daspro-jobsheet2 (main)  
$ git push origin main  
Enumerating objects: 3, done.  
Counting objects: 100% (3/3), done.  
Writing objects: 100% (3/3), 268 bytes | 268.00 KiB/s, done.  
Total 3 (delta 0), reused 0 (delta 0), pack-reused 0 (from 0)  
To https://github.com/Marcel-12345/daspro-jobsheet2  
* [new branch]      main -> main  
FX506@LAPTOP-EEFA6P00 MINGW64 ~/daspro-jobsheet2 (main)  
$
```

5. Setelah itu, anda langsung nge-push ke halaman GitHub dan muncul seperti ini:



Pertanyaan

1. Git Commit: menyimpan perubahan di file local.
Git Push: Nge-upload file local ke servernya (GitHub)
2. –

Percobaan 2

1. Buat branch seperti ini:

```
MINGW64:/c/Users/FX506/daspro-jobsheet2
FX506@LAPTOP-EEFA6P00 MINGW64 ~/daspro-jobsheet2 (main)
$ git branch devel

FX506@LAPTOP-EEFA6P00 MINGW64 ~/daspro-jobsheet2 (main)
$ git checkout devel
Switched to branch 'devel'

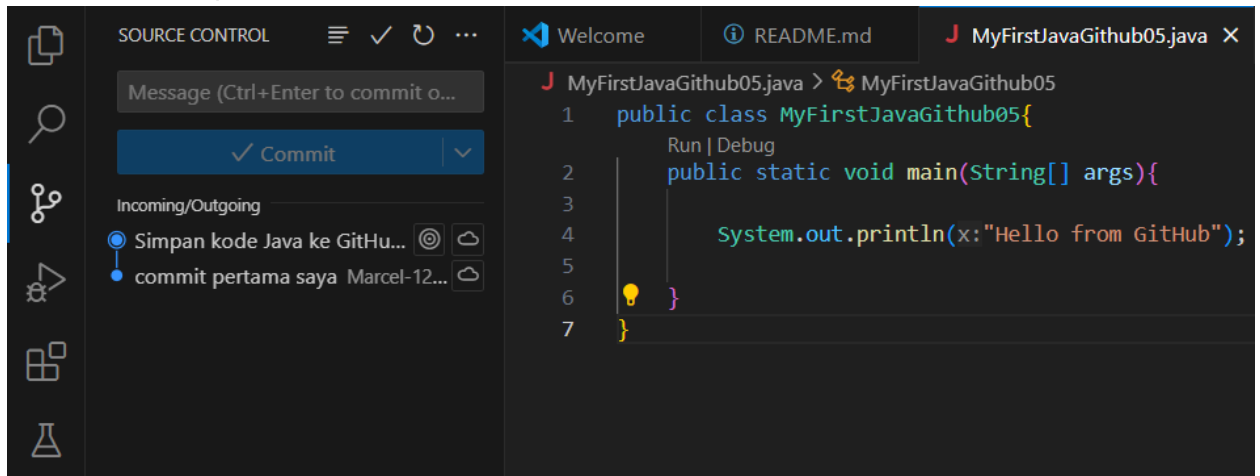
FX506@LAPTOP-EEFA6P00 MINGW64 ~/daspro-jobsheet2 (devel)
$
```

sampai muncul

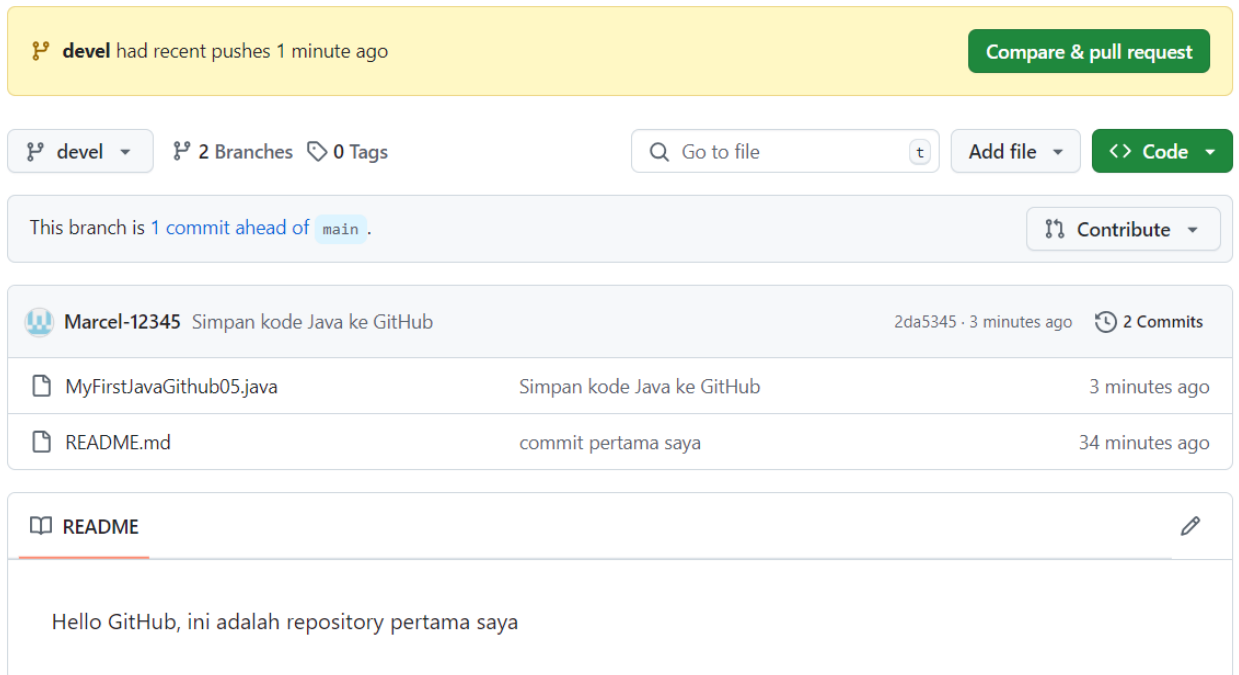
devel di VSC



2. Buat file baru seperti ini:



3. Setelah itu, save file, lalu buat pesan, commit, dan save branch.
4. Cek di GitHub, pilih devel sampai muncul ini:



5. Klik "Compare & pull request," isi pesan, dan buat pull request seperti ini:

Open a pull request

Create a new pull request by comparing changes across two branches. If you need to, you can also [compare across forks](#). [Learn more about diff comparisons here](#).

base: main ← compare: devel ✓ Able to merge. These branches can be automatically merged.

Add a title

Simpan kode Java ke GitHub

Add a description

Write Preview

H B I ≡ <> 🔗

Menggabungkan branch devel & branch master

Markdown is supported Paste, drop, or click to add files

Reviewers

No reviews

Assignees

No one—assign yourself

Labels

None yet

Projects

None yet

Milestone

No milestone

Development

Use [Closing keywords](#) in the description to automatically close issues

Helpful resources

Create pull request

6. Cek di tab Code, lalu amati branch main & devel.

Branches

[New branch](#)

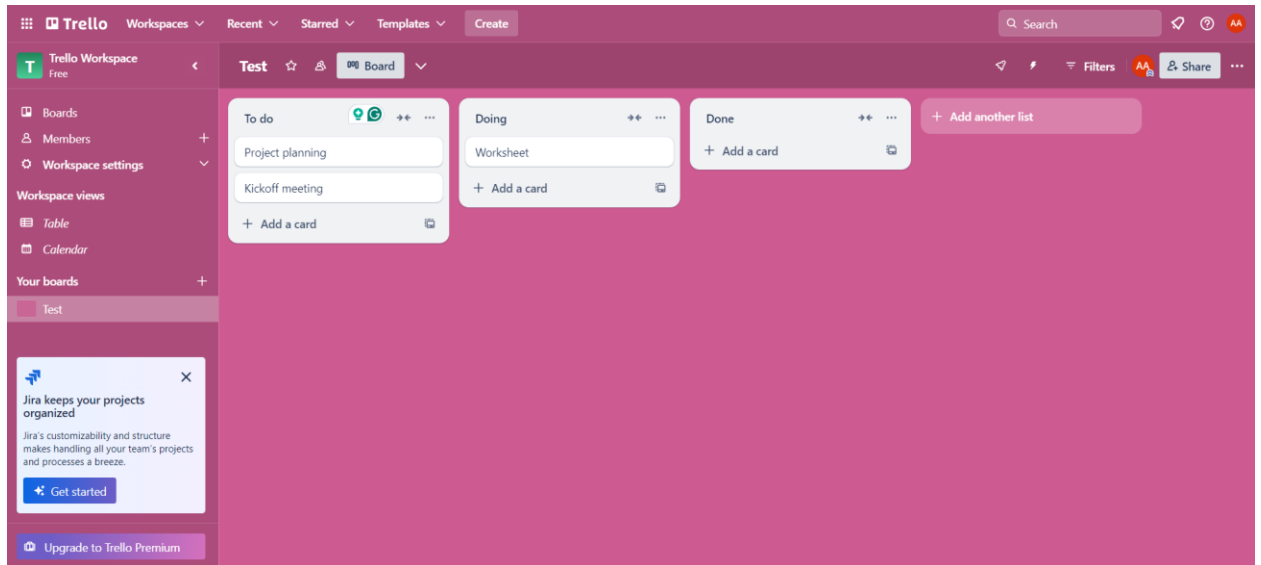
Overview	Yours	Active	Stale	All
Q Search branches...				
Default				
Branch	Updated	Check status	Behind Ahead	Pull request
main	31 minutes ago		Default	
Your main branch isn't protected Protect this branch from force pushing or deletion, or require status checks before merging. Learn more				
Dismiss Protect this branch				
Your branches				
Branch	Updated	Check status	Behind Ahead	Pull request
devel	9 minutes ago		0 1	#1
Active branches				
Branch	Updated	Check status	Behind Ahead	Pull request
devel	9 minutes ago		0 1	#1

Pertanyaan

1. Untuk menarik file dari server ke lokal
2. Untuk bisa memilih yang main atau yang developer.

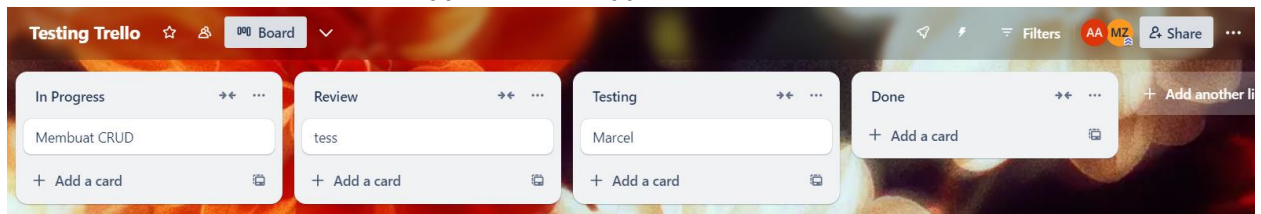
Percobaan 3

1. Buat akun Trello, masuk, buat new board, edit isinya



Pertanyaan

1. Klik tab members, tambahkan anggota tim menggunakan email atau nama akun tersebut.



2. Mungkin, buka pakai template orang yang sudah tersedia.

Tugas

1. Marcel & Muhammad Ibnu

[Code](#)[Blame](#)

13 lines (12 loc) · 545 Bytes



Code 55% faster with GitHub Copilot

```
1  ✓ public class BiodataMarcel {  
2  
3  ✓      public static void main(String[] args) {  
4          System.out.println("Nama      : Anselmus Marcel Putra Andria");  
5          System.out.println("NIM       : 244107020141");  
6          System.out.println("Kelas    : 1D");  
7          System.out.println("No Absen  : 5");  
8          System.out.println("Prodi     : Teknik Informatika");  
9          System.out.println("Alamat   : Jalan Bogor Gang 1 No. 95");  
10         System.out.println("No Hp    : 081321176453");  
11         System.out.println("Hobi     : Main Game");  
12     }  
13 }
```

2.

3.

KELOMPOK

Board

To Do

Tugas

+ Add a card

Doing

Kelompok

+ Add a card

Done

Anselmus Marcel Putra Andria

Muhammad Ibnu Zauzi

+ Add a card

Done

+ Add a card

Anselmus Marcel Putra Andria

in list Done

Notifications

Watch

Description

Nama : Anselmus Marcel Putra Andria
NIM : 244107020141
Kelas : 1D
No Absen : 5
Prodi : Teknik Informatika
Alamat : Jalan Bogor Gang 1 No. 95
No Hp : 081321176453
Hobi : Main Game

Activity

AA Write a comment...

Edit

Show details

Suggested

Join

Add to card

Members

Labels

Checklist

Dates

Attachment

Cover

Custom Fields

Power-Ups

Add Power-Ups

Automation

Add button