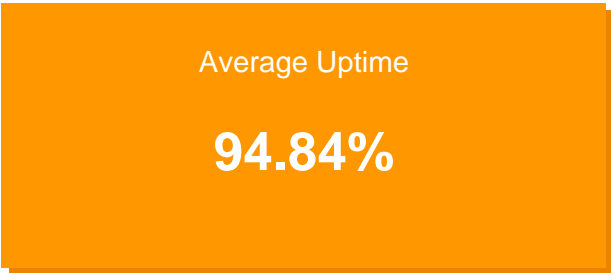
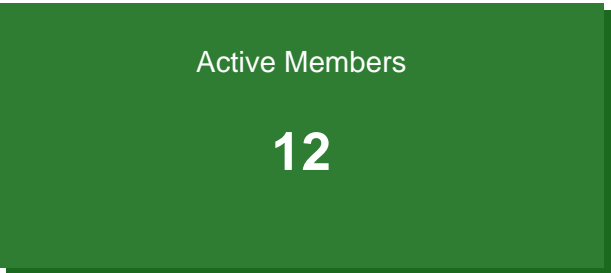
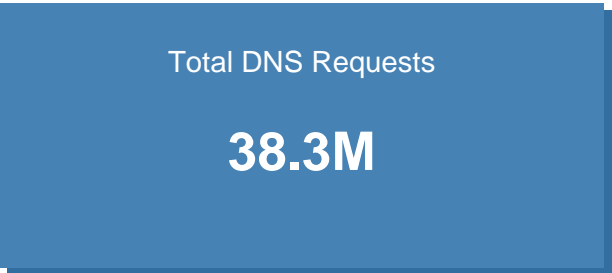
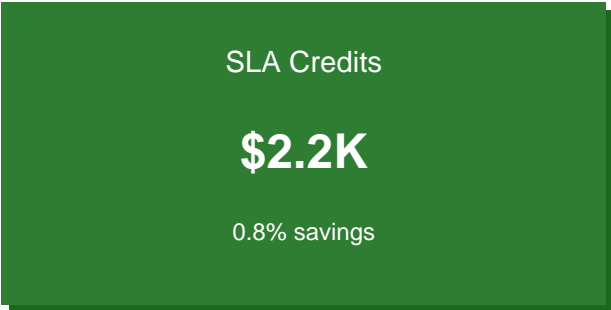




Network Performance Summary



Financial Summary





IBP Monthly Billing Sheet

November 2025

Generated: Dec 1, 2025

Service Health

Services with downtime:	19	SLA violations:	19
SLA requirement:	99.99%		

Downtime Calendar

Sun	Mon	Tue	Wed	Thu	Fri	Sat
						1
2 35	3	4	5	6	7	8
9	10	11	12	13	14	15
16	17	18	19	20	21	22
23	24	25	26	27	28	29
30						

Legend: No issues 1-2 events 3-4 events 5+ events



IBP Monthly Billing Sheet

November 2025

Generated: Dec 1, 2025

Member Billings

Member	Lvl	Requests	Share	Svcs	Down	Uptime	Base Cost	Billed	SLA
Amforc	6	5.9M	15.4%	33	1	97.16%	\$22674.14	\$22630.68	[FAIL]
Dwellir	6	729.0K	1.9%	33	2	94.31%	\$26819.54	\$26732.62	[FAIL]
Gatotech	6	1.0M	2.6%	33	1	97.16%	\$26819.54	\$26776.08	[FAIL]
Helikon	6	2.4M	6.4%	33	2	94.31%	\$24789.14	\$24702.22	[FAIL]
Interweb	6	6.2M	16.3%	33	1	97.16%	\$22674.14	\$22630.68	[FAIL]
RadiumBlock	6	2.8M	7.2%	33	2	94.13%	\$23943.14	\$23497.92	[FAIL]
Rotko Networks	6	11.8M	30.7%	33	2	94.13%	\$23943.14	\$23177.47	[FAIL]
Stake Plus	6	4.4M	11.5%	33	1	97.16%	\$22674.14	\$22630.68	[FAIL]
Turboflakes	6	680.0K	1.8%	33	1	97.16%	\$22674.14	\$22630.68	[FAIL]
Lucky Friday	5	1.6M	4.1%	23	2	91.81%	\$16595.51	\$16186.08	[FAIL]
Polkadotters	5	270.4K	0.7%	23	2	91.84%	\$20007.71	\$19920.79	[FAIL]
Stkd.io	5	543.0K	1.4%	23	2	91.84%	\$21314.51	\$21227.59	[FAIL]
TOTALS							\$274928.76	\$272743.46	



IBP Monthly Billing Sheet

November 2025

Generated: Dec 1, 2025

Geographic Distribution - Top 10

#	Country	Requests	Share	1M Ago	3M Ago	6M Ago
1	United States	5.6M	14.8%	+57.5%	+87.4%	-
2	Germany	3.4M	8.8%	+20.2%	+87.4%	-
3	China	2.5M	6.5%	-6.2%	+52.5%	-
4	Singapore	2.3M	6.1%	+9.0%	+32.9%	-
5	India	2.1M	5.5%	-8.4%	+14.9%	-
6	Japan	1.9M	4.8%	+4.1%	+67.8%	-
7	Hong Kong	1.3M	3.5%	-16.8%	+24.1%	-
8	Sweden	1.3M	3.4%	+13.0%	+43.1%	-
9	United Kingdom	1.3M	3.3%	-3.0%	+17.8%	-
10	France	1.2M	3.1%	-6.8%	+26.8%	-



IBP Monthly Billing Sheet

November 2025

Generated: Dec 1, 2025

Service/Chain Distribution - Top 10

#	Service/Chain	Requests	Share	1M Ago	3M Ago	6M Ago
1	Hydration	5.8M	15.2%	-11.1%	-10.4%	-
2	Asset-Hub-Polkadot	4.5M	11.8%	+18.9%	+52.2%	-
3	Asset-Hub-Kusama	4.2M	11.1%	+10.6%	+1821.9%	-
4	Moonbeam	3.4M	8.8%	+4.5%	+41.2%	-
5	People-Kusama	2.7M	7.1%	-12.4%	+8.5%	-
6	Coretime-Polkadot	2.5M	6.5%	-7.9%	+22.5%	-
7	Kilt	2.3M	5.9%	-1.3%	+8.9%	-
8	Polimec	1.7M	4.3%	-9.5%	+361.7%	-
9	Bifrost-Polkadot	1.4M	3.7%	+60.1%	+82.8%	-
10	People-Polkadot	1.1M	2.7%	+8.6%	+20.4%	-