

## Create an app

Cancel

### What do you want your app to do?

Use cases are made up of permissions, products and features.

Each option unlocks related use cases. You'll configure and customize these use cases once your app is created.



#### Allow people to log in with their Facebook account

Our most common use case. A secure, fast, and convenient way for users to log into your app, and for your app to ask users for permission to access their data.



#### Get gaming login and request data from players

Give players a way to log into your game across multiple platforms and ask users for permission to access player data. Players can use custom player names and avatars. To create an Instant Games app, select Other below and select Instant Games.

### Looking for something else?

If you need something that isn't shown above, you can see more options by selecting Other.



#### Other

Explore other products and data permissions such as ads management, Instant Games and more. You'll be asked to select an app type and then you can add the permissions and products you need.

Next

2

3

## Create an App

✕ Cancel

☒ Type☐ Details

## Select an app type

The app type can't be changed after your app is created. [Learn more](#)

## Business

Create or manage business assets like Pages, Events, Groups, Ads, Messenger, WhatsApp, and Instagram Graph API using the available business permissions, features and products.



## Consumer

Connect consumer products and permissions, like Facebook Login and Instagram Basic Display to your app.



## Instant Games

Create an HTML5 game hosted on Facebook.



## Gaming

Connect an off-platform game to Facebook Login.



## Workplace

Create enterprise tools for Workplace from Meta.



## Academic research

Connect to Facebook data and tooling to perform research on Facebook.



## None

Create an app with combinations of consumer and business permissions and products.



Next

4

5

Rate your experience ✕



Good



Bad

## Create an App

✕ Cancel

✔ Type

🌙 Details

## Add an app name

This is the app name that will show on your My Apps page and associated with your app ID. You can change the name later in Settings.

dummy app name

14/30

## App contact email

This is the email address we'll use to contact you about your app. Make sure it is an address you check regularly. We may contact you about policies, app restrictions or recovery if your app is deleted or compromised.

## Business Account · Optional

Connecting a Business Account to your app is only required for certain products and permissions. You'll be asked to connect a Business Account when you request access to those products and permissions.

No Business Manager account selected



By proceeding, you agree to the [Meta Platform Terms](#) and [Developer Policies](#).

Previous

Create app

6

7

8

Rate your experience ✕

● Good ● Bad



dummy app name

App ID: 826444609046788

App Mode: Development ☐ Live

App type: Business

Help

This app and other 2 apps are now using [Facebook Login for Business](#). 

Dashboard

Required actions

Settings

Basic

Advanced

App Roles

Alerts

App Review

Products [Add Product](#)

Activity log

Activity log

9

10


## Add products to your app

We've streamlined the app creation process by surfacing the products and permissions needed to build the app type you selected.




### App Events

Understand how people engage with your business across apps, devices, platforms and websites.

[Read Docs](#)[Set up](#)

### Audience Network

Monetize your app and grow revenue with ads from Meta advertisers.

[Read Docs](#)[Set up](#)

### Fundraisers

Create and manage fundraisers for charities.

[Read Docs](#)[Set up](#)

### Instagram Graph API



### Jobs



### Marketing API



dummy app name

App ID: 826444609046788

App Mode: Development ☐ Live

App type: Business

Help

This app and other 2 apps are now using [Facebook Login for Business](#). 

Dashboard



Required actions



Settings

Basic

Advanced



App Roles



Alerts



App Review

Products

[Add Product](#)

Activity log

Activity log

App ID

826444609046788

App secret

.....

[Show](#)

Display name

dummy app name

Namespace

App domains

Contact email

Privacy Policy URL

<https://fast.com/>

11

Terms of Service URL

Terms of Service for Login dialog and App Details

12

App icon (1024 x 1024)



1024 x 1024

Category

[Choose a category](#)[Find out more information about app categories here](#)

Discard

Save changes

Meta for Developers

DocsToolsSupportMy Apps

Search developer documentation

dummy app name

App ID: 826444609046788

App Mode: DevelopmentLive

App type: Business

Help

This app and other 2 apps are now using Facebook Login for Business.

Dashboard

Required actions

Settings

Basic

Advanced

App Roles

Alerts

App Review

Products

Activity log

App ID

826444609046788

App secret

.....

Show

Display name

dummy app name

Namespace

App domains

Contact email

Privacy Policy URL

https://fast.com/

Terms of Service URL

Terms of Service for Login dialog and App Details

App icon (1024 x 1024)

1024 x 1024

Category

Choose a category

Find out more information about app categories here

Discard

Save changes

14

wait 1 second then reload

13

Graph API Explorer



GET



v17.0



/ me?fields=id,name



Submit

click here  
then select  
the app

16

click here then select  
"Get Page Access Token"

18

click here then select  
"pages\_read\_engagement"  
and  
"pages\_manage\_posts"

17

Access Token

Access Token

Generate Access Token

Meta App

dummy app name

User or Page

Get Token

Permissions

Configurations

Permissions

pages\_read\_engagement

pages\_manage\_posts

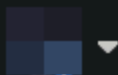
Add a Permission

2 options selected

Copy Debug Information

Get Code

Save Session



**Continue as** [redacted] ?

dummy app name will receive your name and profile picture.

Not [redacted] ? [Log into another account.](#)

19

By continuing, dummy app name will receive ongoing access to the information you share and Meta will record when dummy app name accesses it. [Learn more](#) about this sharing and the settings you have.

dummy app name's [Privacy Policy](#)

Not Now

Continue as [redacted]





20

## Choose the Pages you want dummy app name to access

Later, you'll be able to review what dummy app name will be able to do with the Pages you select.



**Opt in to all current and future Pages**

This will give dummy app name access to your current Pages, in addition to any Page you create in the future.



**Opt in to current Pages only**

This will only give dummy app name access to the Pages you select.

21

[Back](#)[Continue](#)



## Review what dummy app name is requesting permission to do

### Read content posted on the Page

Opted in to all current and future Pages

### Show a list of the Pages you manage

Opted in to all current and future Pages

22

Back

Save



[redacted] **has been connected to dummy app name**

To manage this connection, go to [Business Integrations](#).

23

Got it

Graph API Explorer

GET v17.0 / me?fields=id,name

Submit

24

Copy Debug Information

Get Code

Save Session

Access Token

Generate Access Token

Meta App

dummy app name

User or Page

User Token

Permissions

Configurations

Permissions

pages\_show\_list


pages\_read\_engagement

pages\_read\_engagement

pages\_manage\_posts

Add a Permission

3 options selected



**Continue as** [redacted]?

dummy app name will receive your name and profile picture.

Not [redacted]? [Log into another account.](#)

25

By continuing, dummy app name will receive ongoing access to the information you share and Meta will record when dummy app name accesses it. [Learn more](#) about this sharing and the settings you have.

dummy app name's [Privacy Policy](#)

Not Now

Continue as [redacted]



## Choose the Pages you want dummy app name to access

Later you'll be able to review what dummy app name will be able to do with the Pages you select.

26



**Opt in to all current and future Pages**

This will give dummy app name access to your current Pages, in addition to any Page you create in the future.



**Opt in to current Pages only**

This will only give dummy app name access to the Pages you select.

27

Back

Continue



## Review what dummy app name is requesting permission to do

### Create and manage content on your Page

Opted in to all current and future Pages

### Read content posted on the Page

Opted in to all current and future Pages

### Show a list of the Pages you manage

Opted in to all current and future Pages

28

Back

Save

[redacted] **has been connected to dummy app name**  
To manage this connection, [go to Business Integrations](#).



**Got it**