

Supply Chain
Logistics
Management

Overview

Products

Manufacturing &
Transportation

SKU

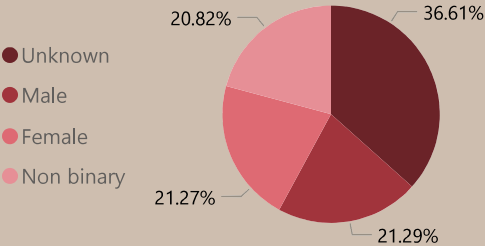
All

Supplier Name


All

Total Revenue	Total Profit	Total Cost	Total Product	Total Product Sold	Total Stock	Defective Product
2286K	2228K	58.209K	57K	46K	5K	6K

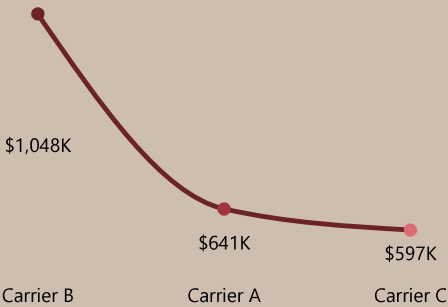
Total Profit by Demographics



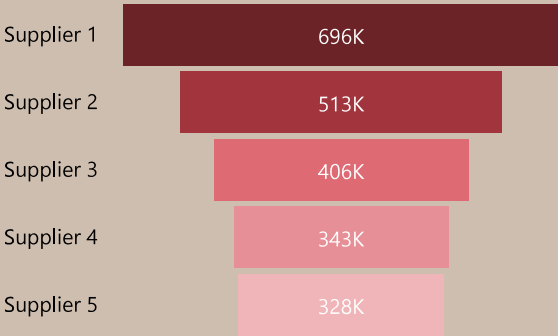
Total Revenue By Product Type



Total Revenue By Carrier



Total Revenue by Suppliers



Stock Code	Total Revenue
SKU11	\$87,360
SKU47	\$87,360
SKU52	\$80,360
SKU80	\$79,352
SKU40	\$75,573
SKU9	\$62,720
SKU32	\$61,699
SKU91	\$56,792
SKU81	\$56,502
SKU0	\$56,140
SKU55	\$56,080
SKU14	\$55,638
SKU88	\$55,275
SKU41	\$55,044
SKU84	\$55,002
SKU58	\$53,760
SKU95	\$52,416
SKU21	\$51,085
SKU44	\$46,869
SKU83	\$45,747

Supply Chain Logistics Management


Overview

Products

Manufacturing & Transportation

SKU 

All 

Supplier Name 

All 

Total Revenue

2286K

Total Product

57K

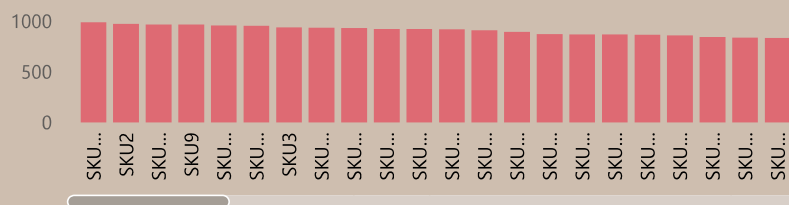
Total Product Sold

46K

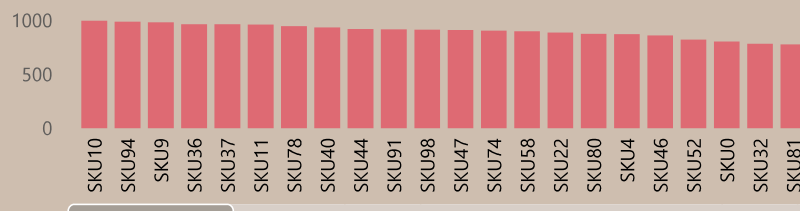
Total Stock

5K

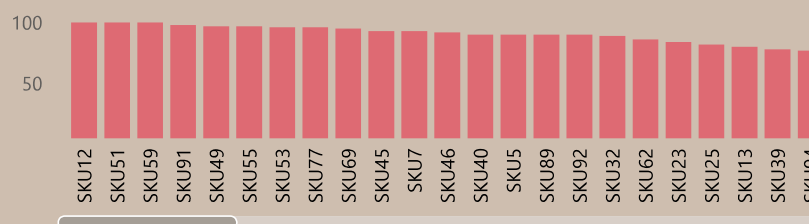
Total Product Produced By SKU



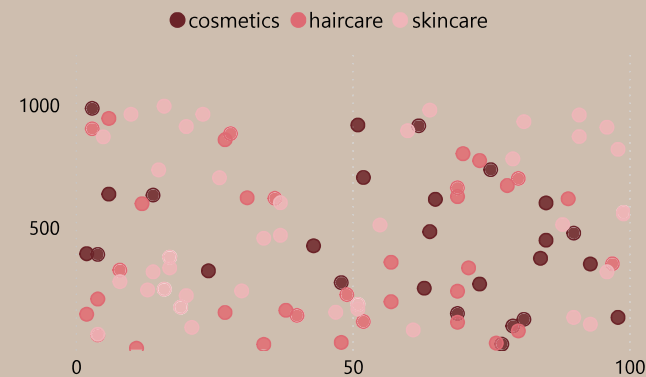
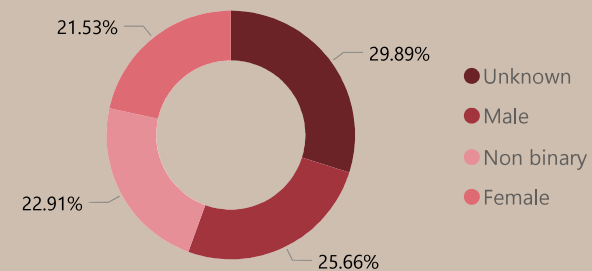
Total Product Sold By SKU



Total Product In Stocks



Total Average Profit by Demographics



Supply Chain
Logistics
Management

Overview

Products

Manufacturing &
Transportation

SKU

▼

All▼

Supplier Name

▼

All▼

Total Revenue

2.29M

Transportation Cost

53K

Manufacturing Cost

5K

Defective Product

6K

