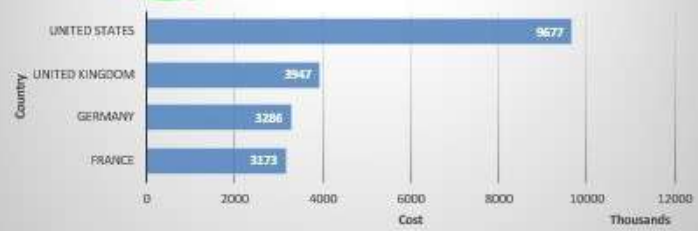


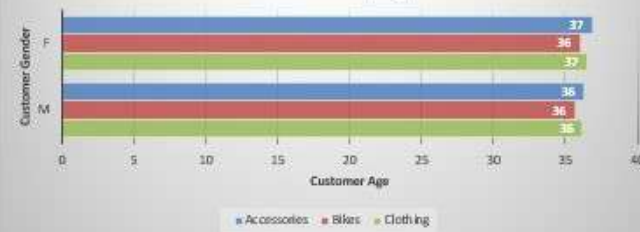
Dashboard Sales



'Cost' by 'Country'



'Customer Age' by 'Customer Gender' and 'Product Category'



'Unit Price' has outliers at 'Date': 3/1/2016, 6/14/2016 and 6/28/2016.



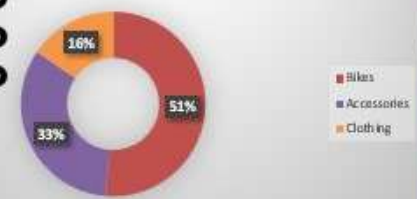
'Product Category': Accessories accounts for the majority of 'Quantity'.



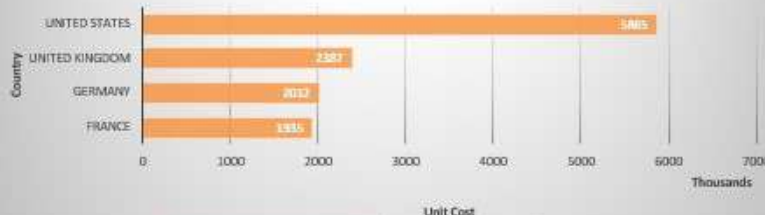
'Country': United States accounts for the majority of 'Quantity'.



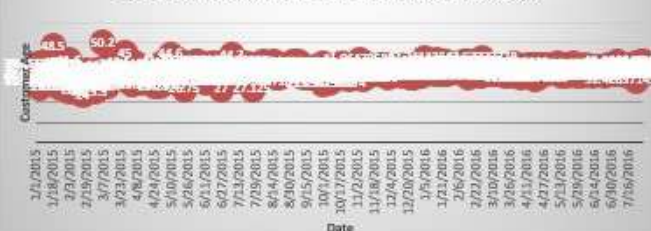
'Product Category': Bikes accounts for the majority of 'Unit Price'.



'Country': United States has noticeably higher 'Unit Cost'.



'Customer Age' has outliers at 'Date': 1/18/2015, 3/6/2015 and 3/27/2015.



'State': California has noticeably higher 'Unit Cost'.



Date

1/1/2015

1/2/2015

1/3/2015

1/4/2015

1/5/2015

1/7/2015

1/8/2015

Quantity

1

2

3

Product C...

Accessories

Bikes

Clothing

Sub Cate...

Bike Racks

Bike Stands

State

New York

Nord

Country

France

Germany

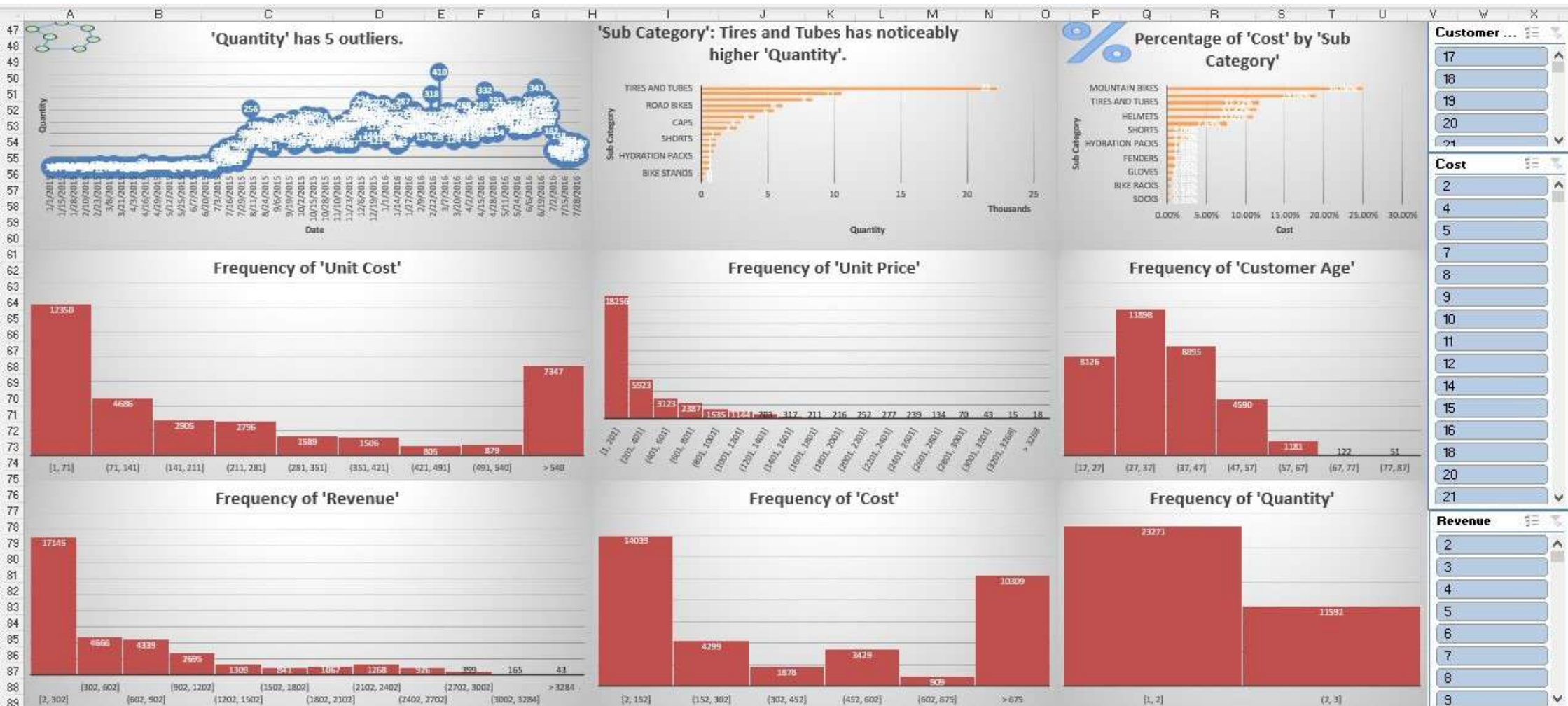
United Kingdom

United States

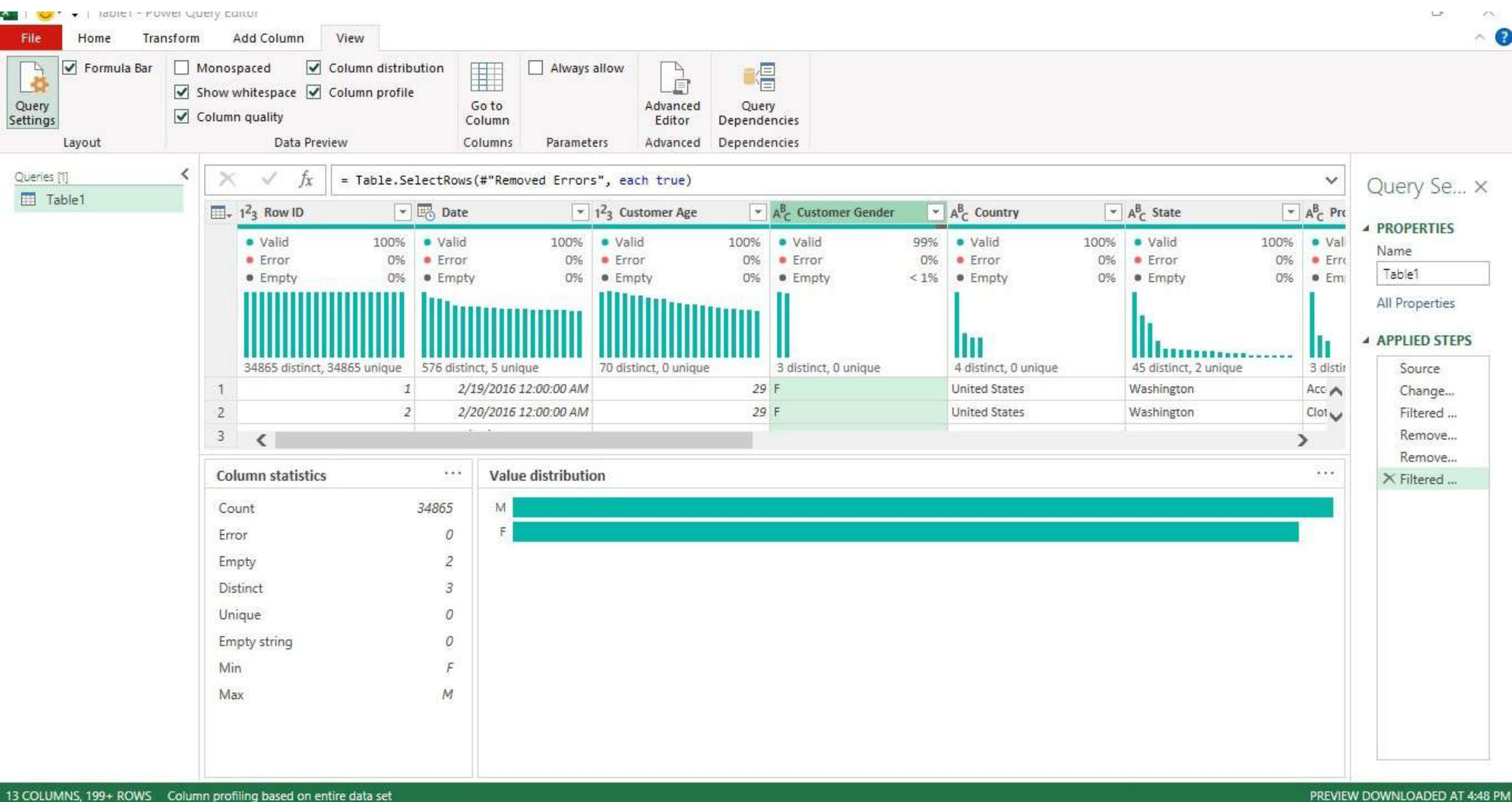
Customer G...

F

M



1	Row ID	Date	Customer Age	Customer Gender	Country	State	Product Category	Sub Category	Quantity	Unit Cost	Unit Price	Cost	Revenue
2	1	2/19/2016	29	F	United States	Washington	Accessories	Tires and Tubes	1	80	109	80	109
3	2	2/20/2016	29	F	United States	Washington	Clothing	Gloves	2	25	29	49	57
4	4	3/12/2016	29	F	United States	Washington	Accessories	Tires and Tubes	2	88	117	175	233
5	5	3/12/2016	29	F	United States	Washington	Accessories	Tires and Tubes	3	35	42	105	125
6	7	4/17/2016	29	F	United States	Washington	Accessories	Tires and Tubes	2	52	60	104	120
7	8	4/17/2016	29	F	United States	Washington	Accessories	Tires and Tubes	1	60	68	60	68
8	9	6/22/2016	29	F	United States	Washington	Accessories	Tires and Tubes	2	8	10	16	20
9	10	6/22/2016	29	F	United States	Washington	Accessories	Tires and Tubes	2	3	3	5	6
10	11	6/24/2016	29	F	United States	Washington	Accessories	Helmets	2	18	21	35	42
11	12	7/1/2016	29	F	United States	Washington	Accessories	Tires and Tubes	3	40	49	120	146
12	13	7/22/2016	29	F	United States	Washington	Accessories	Tires and Tubes	2	46	60	92	120
13	14	7/22/2016	29	F	United States	Washington	Accessories	Tires and Tubes	1	9	10	9	10
14	15	8/18/2015	29	F	United States	Washington	Accessories	Helmets	3	152	181	455	544
15	16	8/30/2015	29	F	United States	Washington	Accessories	Tires and Tubes	3	70	73	210	218
16	17	9/17/2015	29	F	United States	Washington	Accessories	Tires and Tubes	1	385	439	385	439
17	18	9/17/2015	29	F	United States	Washington	Accessories	Tires and Tubes	2	73	87	145	173
18	19	9/17/2015	29	F	United States	Washington	Accessories	Helmets	3	210	213	630	638
19	20	9/24/2015	29	F	United States	Washington	Accessories	Tires and Tubes	1	64	74	64	74
20	21	9/24/2015	29	F	United States	Washington	Accessories	Helmets	3	327	360	980	1079
21	22	10/7/2015	29	F	United States	Washington	Accessories	Tires and Tubes	1	125	136	125	136
22	23	10/7/2015	29	F	United States	Washington	Accessories	Helmets	2	18	18	35	36
23	24	10/7/2015	29	F	United States	Washington	Accessories	Tires and Tubes	2	215	226	430	452
24	25	10/7/2015	29	F	United States	Washington	Accessories	Tires and Tubes	3	22	23	66	69
25	26	10/13/2015	29	F	United States	Washington	Accessories	Tires and Tubes	1	750	820	750	820
26	27	10/20/2015	29	F	United States	Washington	Accessories	Tires and Tubes	2	60	71	120	141
27	28	10/20/2015	29	F	United States	Washington	Accessories	Tires and Tubes	1	125	130	125	130
28	29	10/20/2015	29	F	United States	Washington	Accessories	Helmets	1	140	143	140	143
29	30	11/1/2015	29	F	United States	Washington	Accessories	Tires and Tubes	2	193	214	385	427



	A	B	C	D	E	F	G	H	I	J	K	L	M	N
1	Row ID	Date	Customer Age	Customer Gender	Country	State	Product Category	Sub Category	Quantity	Unit Cost	Unit Price	Cost	Revenue	
2	1	2/19/2016	29	F	United States	Washington	Accessories	Tires and Tubes	1	80	109	80	109	
3	2	2/20/2016	29	F	United States	Washington	Clothing	Gloves	2	25	29	49	57	
4	3	2/27/2016	29		United States	Washington	Accessories	Tires and Tubes	3	4	5	11	15	
5	4	3/12/2016	29	F	United States	Washington	Accessories	Tires and Tubes	2	88	117	175	233	
6	5	3/12/2016	29	F	United States	Washington	Accessories	Tires and Tubes	3	35	42	105	125	
7	6	4/8/2016	29		United States	Washington	Accessories	Tires and Tubes	1	66	78	66	78	
8	7	4/17/2016	29	F	United States	Washington	Accessories	Tires and Tubes	2	52	60	104	120	
9	8	4/17/2016	29	F	United States	Washington	Accessories	Tires and Tubes	1	60	68	60	68	
10	9	6/22/2016	29	F	United States	Washington	Accessories	Tires and Tubes	2	8	10	16	20	
11	10	6/22/2016	29	F	United States	Washington	Accessories	Tires and Tubes	2	3	3	5	6	
12	11	6/24/2016	29	F	United States	Washington	Accessories	Helmets	2	18	21	35	42	
13	12	7/1/2016	29	F	United States	Washington	Accessories	Tires and Tubes	3	40	49	120	146	
14	13	7/22/2016	29	F	United States	Washington	Accessories	Tires and Tubes	2	46	60	92	120	
15	14	7/22/2016	29	F	United States	Washington	Accessories	Tires and Tubes	1	9	10	9	10	
16	15	8/18/2015	29	F	United States	Washington	Accessories	Helmets	3	152	181	455	544	
17	16	8/30/2015	29	F	United States	Washington	Accessories	Tires and Tubes	3	70	73	210	218	
18	17	9/17/2015	29	F	United States	Washington	Accessories	Tires and Tubes	1	385	439	385	439	
19	18	9/17/2015	29	F	United States	Washington	Accessories	Tires and Tubes	2	73	87	145	173	
20	19	9/17/2015	29	F	United States	Washington	Accessories	Helmets	3	210	213	630	638	
21	20	9/24/2015	29	F	United States	Washington	Accessories	Tires and Tubes	1	64	74	64	74	
22	21	9/24/2015	29	F	United States	Washington	Accessories	Helmets	3	327	360	980	1079	
23	22	10/7/2015	29	F	United States	Washington	Accessories	Tires and Tubes	1	125	136	125	136	
24	23	10/7/2015	29	F	United States	Washington	Accessories	Helmets	2	18	18	35	36	
25	24	10/7/2015	29	F	United States	Washington	Accessories	Tires and Tubes	2	215	226	430	452	
26	25	10/7/2015	29	F	United States	Washington	Accessories	Tires and Tubes	3	22	23	66	69	
27	26	10/13/2015	29	F	United States	Washington	Accessories	Tires and Tubes	1	750	820	750	820	
28	27	10/20/2015	29	F	United States	Washington	Accessories	Tires and Tubes	2	60	71	120	141	
29	28	10/20/2015	29	F	United States	Washington	Accessories	Tires and Tubes	1	125	130	125	130	
30	29	10/20/2015	29	F	United States	Washington	Accessories	Helmets	1	140	143	140	143	
31	30	11/1/2015	29	F	United States	Washington	Accessories	Tires and Tubes	2	193	214	385	427	
32	31	11/1/2015	29	F	United States	Washington	Accessories	Tires and Tubes	3	38	43	115	130	
33	32	11/1/2015	29	F	United States	Washington	Accessories	Helmets	3	152	170	455	510	
34	33	11/15/2015	29	F	United States	Washington	Accessories	Tires and Tubes	1	56	65	56	65	

File Home Transform Add Column View

Query Settings

Layout Data Preview Columns Parameters Advanced Dependencies

Formula Bar

Monospaced

Show whitespace

Column distribution

Column profile

Column quality

Always allow

Go to Column

Advanced Editor

Query Dependencies

Queries [1]

Table1

= Table.RemoveRowsWithErrors("#Removed Duplicates", {"Row ID", "Date", "Customer Age", "Customer Gender", "Country", "State",

Row ID	Date	Customer Age	Customer Gender	Country	State	Pr
1	2/19/2016 12:00:00 AM	29	F	United States	Washington	Acc
2	2/20/2016 12:00:00 AM	29	F	United States	Washington	Clot
3						

Column statistics

Count	34865
Error	0
Empty	0
Distinct	34865
Unique	34865
NaN	0
Zero	0
Min	1
Max	34865
Average	17433

Value distribution

Query Settings

PROPERTIES

Name

Table1

APPLIED STEPS

Source

Change...

Filtered ...

Remove...

Remove...