


# Temple INN & Suites



## Site Purpose.

The Temple Inn & Suites is a hotel chain headquartered in Bethesda, MD that builds and manages specialized hotel accommodations near temple locations of The Church of Jesus Christ of Latter-day Saints around the world. The owner-operated company caters to temple workers, patrons, and their families by providing specialized services and accommodations that meet the needs of those patrons. The hotel accommodations and services are available to anyone willing to abide by the terms and policies outlined by the company. The overall goal of the website project is to promote and provide information about the specialized services that this hotel chain offers to meet the needs of temple patrons who come to serve in the temple or who participate in events such as sealings, weddings, receptions, and youth trips. The website should reflect the Church culture and be designed to support a temple oriented theme as well as the concept of being a haven of comfort and accessibility.

## Target Audience.

The owner-operated company caters to temple workers, patrons, and their families by providing specialized services and accommodations that meet the needs of those patrons.

### Personas.

Stephanie and Alex:

Stephanie and Alex are 24 and 25 years old, about to be married, and want to make an appointment for their sealing.

Anais:

Anais is 29 years old, she wants to come to serve in the temple and she wants to know what temples there are

### Scenarios.

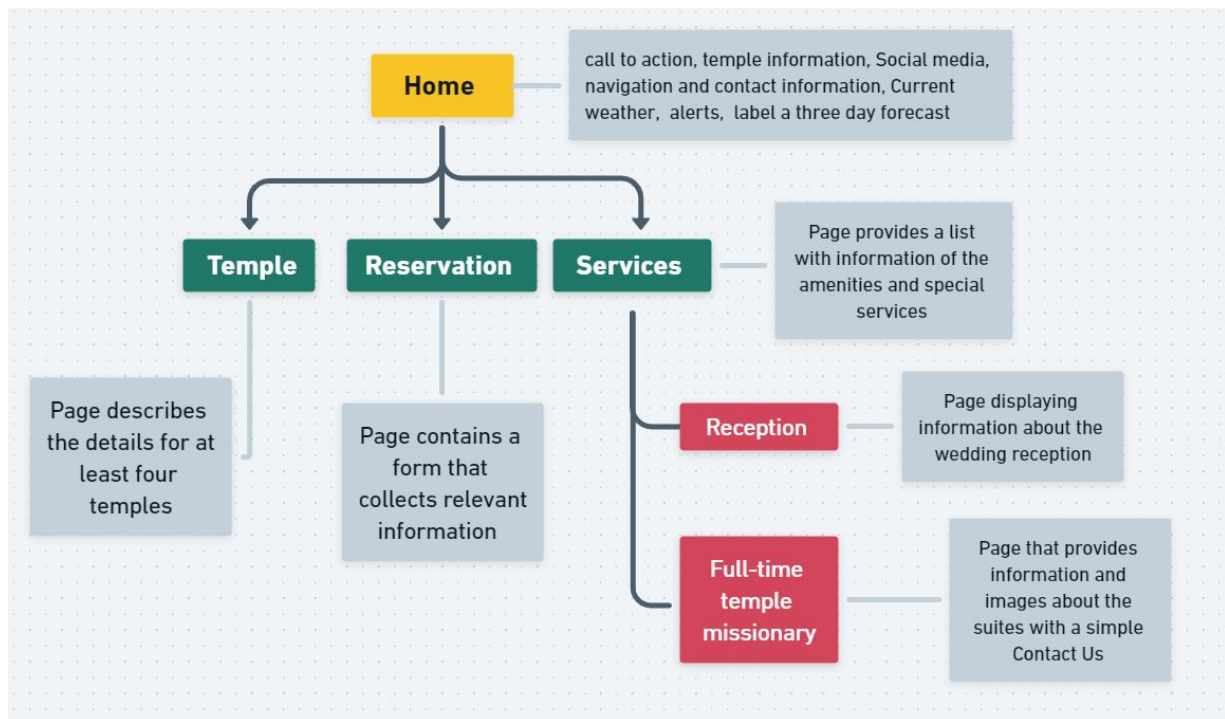
how I can serve in the temple?

what are Temples?

What services offer the hotel?

How can I participate in events such as sealings, weddings, receptions, and youth trips?

### Site Map.



## Color Scheme.



## Typography.

font-family: 'Open Sans', sans-serif;

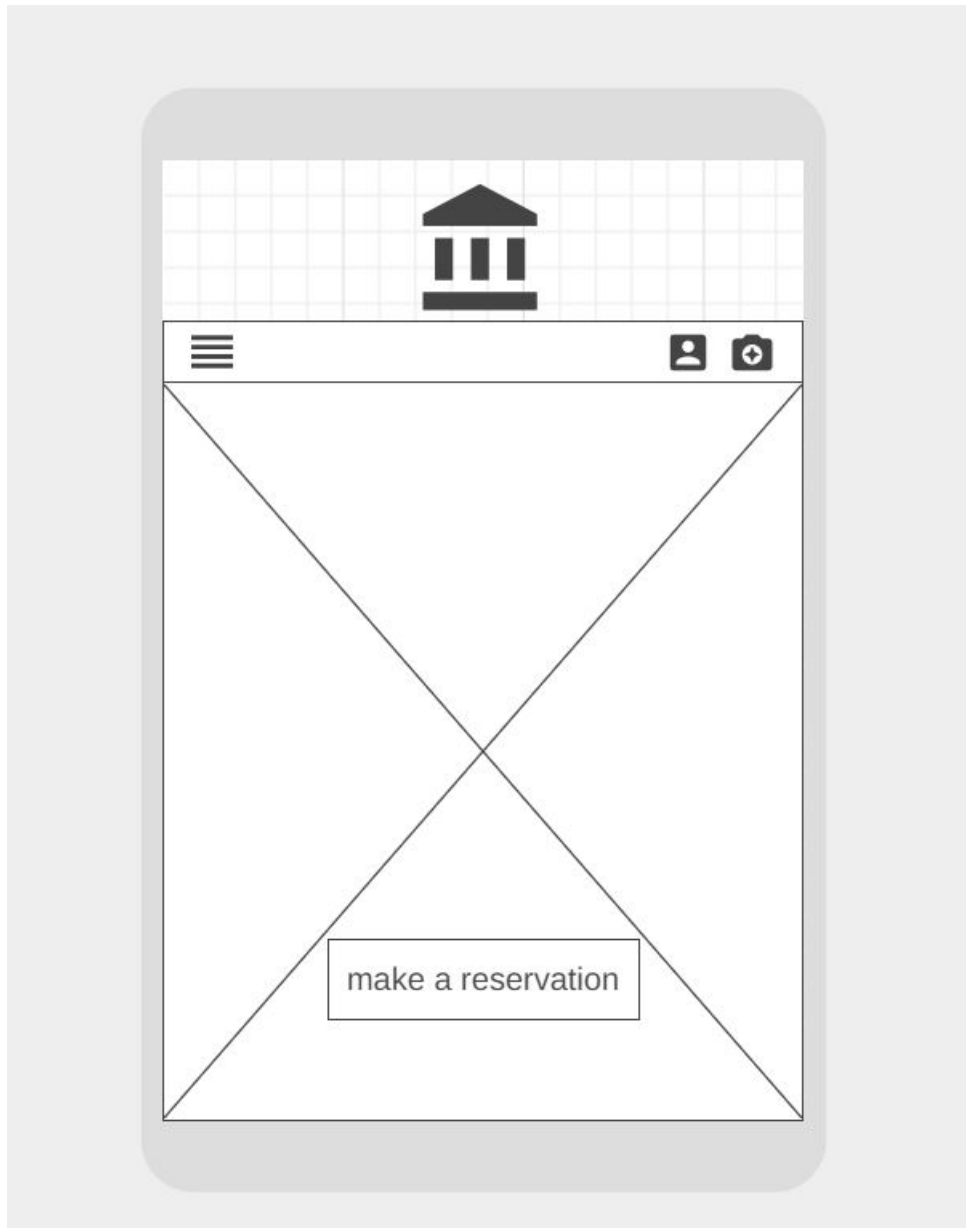
This part of the document has the typography that I'll use on the website


Examples:

- Titles
- Paragraphs

## Wireframe Sketches.

***Small:***





The image shows a wireframe of a mobile application interface for a temple. The interface is divided into several sections. At the top is a header with a temple icon and navigation icons. Below the header is a large section with a diagonal cross, containing a "Make a reservation" button. This is followed by a section titled "information about a temple" with a placeholder for text. Below that is another large section with a diagonal cross. At the bottom is a "weather card" section with a placeholder for text. The interface is shown on a tablet device.

**Large:**

