



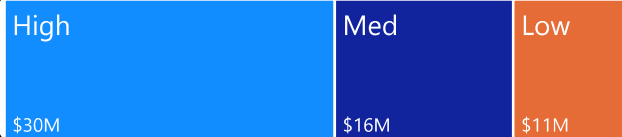
Revenue

\$56.5M

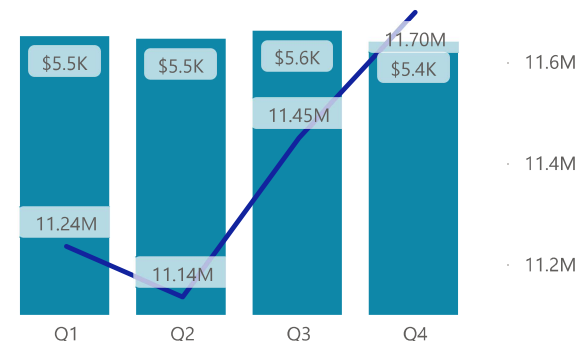
Transaction Amount

45.5M

Credit Card Transaction Report

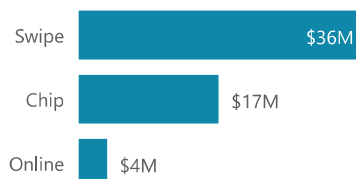


QTR Revenue and Total Transaction Count



Card_Category	Sum of revenue	Sum of Total_Trans_Amt	Sum of Interest_Earned
Blue	\$47,168,869	37825600	\$6,609,779
Gold	\$2,533,682	2091362	\$384,755
Platinum	\$1,135,608	953314	\$161,629
Silver	\$5,659,109	4647596	\$821,923
Total	\$56,497,269	45517872	\$7,978,087

Revenue by Chip Used



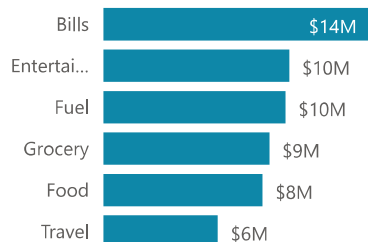
Filter By Week

All

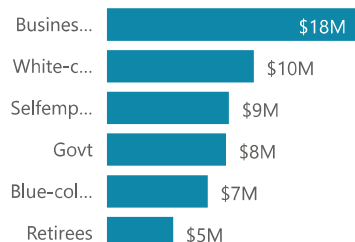
M

F

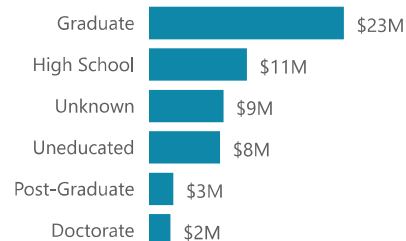
Revenue by Expenditure Type



Revenue by Job Type



Revenue by Education Type



Revenue by Card Type

