

HEAPLAB

GLIBC Heap Exploitation Bible

Max Kamper

Table of Contents

GLIBC	1
Malloc.....	1
Malloc Internals.....	1
Chunks	1
Unlinking.....	3
Fastbin & Tcache Unlink	3
Partial Unlink	3
Full Unlink.....	3
Heaps	3
Arenas.....	4
Arena Layout	4
mutex.....	4
flags.....	4
have_fastchunks	4
Fastbins	4
Top	5
Last_remainder.....	5
Unsortedbin.....	6
Smallbins	6
Largebins	7
Binmap	7
next	7
next_free	8
attached_threads.....	8
system_mem	8
max_system_mem	8
Remaindering.....	8
Exhausting	8
Unlinking.....	8
Fastbin & Tcache Unlink.....	8
Partial Unlink	8
Full Unlink.....	9
Malloc Parameters.....	9
Tcache.....	10
Tcache Dumping	11
Malloc Functions.....	11
Malloc.....	11
Calloc.....	12
Realloc.....	12
Free	12
Malloc Hooks	12
Mitigations.....	13

Malloc Flowchart	15
Unsortedbin Flowchart	16
Sysmalloc Flowchart	17
Free Flowchart	18
<i>Exploitation Techniques</i>	19
House of Force	19
Overview	19
Detail	19
Further use	19
Limitations.....	19
Fastbin Dup.....	20
Overview	20
Detail	20
Further use	20
Limitations.....	20
Unsafe Unlink	21
Overview	21
Detail	21
Further use	21
Limitations.....	21
Safe Unlink.....	22
Overview	22
Detail	22
Further use	22
Limitations.....	22
Unsortedbin Attack.....	23
Overview	23
Detail	23
Further use	23
Limitations.....	23
House of Orange	24
Overview	24
Detail	24
Further use	25
Limitations.....	25
House of Spirit	26
Overview	26
Detail	26
Further use	26
Limitations.....	26
House of Lore.....	27
Overview	27
Detail	27
Limitations.....	27
House of Einherjar	28

Overview	28
Detail	28
Further use	28
Limitations.....	28
House of Rabbit	29
Overview	29
Detail	29
Further use	29
Limitations.....	29
Poison Null Byte.....	30
Overview	30
Detail	30
Further use	30
Limitations.....	30
House of Corrosion	31
Overview	31
Detail	31
Further use	32
Limitations.....	32
Tcache Dup	33
Overview	33
Detail	33
Further use	33
<i>Appendix A: Quick Reference.....</i>	<i>34</i>
Pwndbg.....	34
Arenas	34
Bins.....	34
Chunks.....	34
Miscellaneous.....	34
Pwntools	35
Symbols.....	35
Packing	35
Interacting	35
One-Gadget.....	35

GLIBC

GLIBC stands for the “GNU C Library”, and is described by the GLIBC web page [gnu.org/software/libc/](https://www.gnu.org/software/libc/) as “[providing] the core libraries for the GNU system and GNU/Linux systems, as well as many other systems that use Linux as the kernel. These libraries provide critical APIs [which include] such foundational facilities as open, read, write, malloc, printf, getaddrinfo, dlopen, pthread_create, crypt, login, exit and more.”

The GLIBC project is open source and has been maintained by a community of developers for over 30 years.

Malloc

Malloc is the name given to the GLIBC memory allocator. Exploiting GLIBC’s malloc has been part of hacker tradition for over 20 years and is still an active field.

Malloc is a collection of functions and metadata that are used to provide a running process with dynamic memory. This metadata consists of arenas, heaps and chunks. Arenas are structures used to administrate heaps. Heaps are large, contiguous blocks of memory which can be broken down into chunks. Malloc’s functions use arenas and their heaps to transact chunks of memory with a process.

Malloc Internals

Chunks

Chunks are the fundamental unit of memory that malloc deals in, typically they take the form of pieces of heap memory, although they can also be created as a separate entity by a call to mmap(). Chunks consist of a size field followed by user data, as shown in Figure 1.




Figure 1: Chunk layout

Whilst programs deal with pointers to chunk user data, malloc considers chunks to start 8 bytes before their size field (apart from the tcache which also uses pointers to user data).

A chunk’s size field indicates the amount of user data it has in bytes, plus the number of bytes taken up by the size field itself. A chunk’s size field is 8 bytes long, so a chunk with 24 bytes of user data has a size field that holds the value 0x20, or 32. The minimum usable chunk size is 0x20, although so-called fencepost chunks with size 0x10 are used internally by malloc.

Chunk sizes increase in increments of 16 bytes, so the next size up from a 0x20 chunk is a 0x30 chunk, then a 0x40 chunk etc. This means that the least-significant nybble of a size field is not used to represent chunk size, instead it holds flags that indicate chunk state. These flags are, from least to most significant: PREV_INUSE – when set indicates that the previous chunk is in use, when clear indicates that the previous chunk is free. IS_MMAPPED – when set indicates that this chunk was allocated via mmap(). NON_MAIN_ARENA – when set indicates that this chunk does not belong to the main arena. These flags are shown in Figure 2.

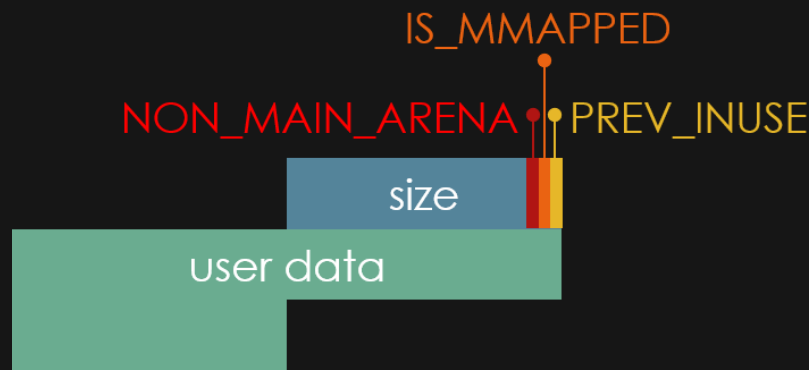


Figure 2: Size field flags

A chunk's user data is the memory available to the process that requested it, the address of this user data is returned by malloc's allocation functions.

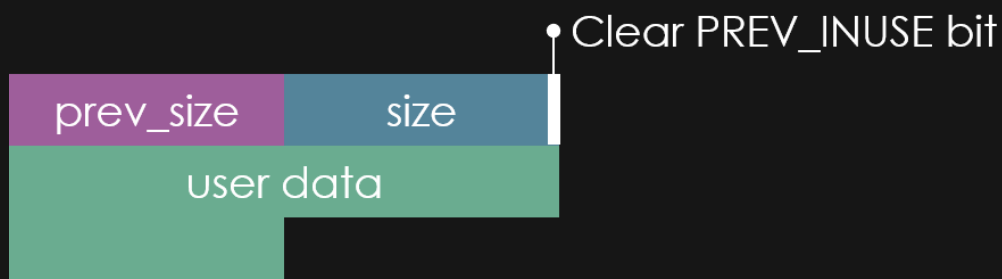
Chunks are in either of 2 mutually exclusive states: allocated or free. **When a chunk is free, up to 5 quadwords of its user data are repurposed as malloc metadata and may even become part of the succeeding chunk.** Details on metadata used by each bin is available in the Arenas section.

The 1st quadword of a chunk's user data is repurposed as a forward pointer (`fd`) when that chunk is freed, all bins use a forward pointer. The 2nd quadword is repurposed as a backward pointer in free chunks linked into any doubly linked list such as an `unsortedbin` or `smallbins`. The 3rd & 4th quadwords are repurposed as `fd_nextsize` & `bk_nextsize` pointers, which are used solely by the `largebins`. The location of this metadata is shown in Figure 3.



Figure 3: Inline malloc metadata

In bins that support consolidation the last quadword of a free chunk's user data is repurposed as a `prev_size` field, which indicates the size of the freed chunk in the same way as its `size` field, but without the flags. Malloc considers a `prev_size` field part of the succeeding chunk and its presence is accompanied by clearing the succeeding chunk's `PREV_INUSE` flag, as shown in Figure 4.

Figure 4: A `prev_size` field

In GLIBC versions ≥ 2.29 the 2nd quadword of free chunks linked into a tcachebin get repurposed as a “key” field, which is used to detect double-free scenarios. Figure 5 shows a free chunk in a tcachebin.



Figure 5: Tcache metadata

Unlinking

During allocation and free operations chunks may need to be unlinked from the free list in which they reside, the chunk being unlinked is often referred to as the “victim” chunk in the malloc source. See the Arenas section for more information on free lists. There are a variety of ways in which unlinking can occur:

Fastbin & Tcache Unlink

The fastbins and tcache use singly linked, LIFO lists. Unlinking chunks from these lists simply involves copying the victim chunk’s fd into the head of the list. For more information on fastbins see the Arenas section and for more information on the tcache see the Tcache section.

Partial Unlink

A partial unlink occurs when a chunk is allocated from an unsortedbin or smallbin. The victim chunk’s bk is followed and the address of the head of the bin is copied into the destination chunk’s fd. The victim chunk’s bk is then copied over the bk of the head of the bin. For more information on the unsortedbin and smallbins see the Arenas section.

Full Unlink

A full unlink occurs when a chunk is consolidated into another free chunk. They also occur when a chunk is allocated from the largebins or via a binmap search. The victim chunk’s fd is followed and the victim bk is copied over the destination bk. Then the victim bk is followed and the victim fd is copied over the destination fd.

Heaps

Heaps are contiguous blocks of memory, chunks of which malloc allocates to a process. They are administrated differently depending on whether they belong to the main arena or not, see the Arenas section for more information on malloc’s arenas.

Heaps can be created, extended, trimmed, or destroyed; a main arena heap is created during the first request for dynamic memory, heaps for other arenas are created via the `new_heap()` function. Main arena heaps are grown and shrunk via the `brk()` syscall, which requests more memory from, or returns memory to the kernel. Non-main arena heaps are created with a fixed size and the `grow_heap()` and `shrink_heap()` functions map more or less of this space as writable. Non-main arena heaps may also be destroyed by the `delete_heap()` macro during calls to `heap_trim()`.

Arenas

Malloc administrates a process's heaps using `malloc_state` structs, known as arenas. These arenas consist primarily of "bins", used for recycling free chunks of heap memory. A single arena can administrate multiple heaps simultaneously.

New arenas are created via the `_int_new_arena()` function and initialised with `malloc_init_state()`. The maximum number of concurrent arenas is based on the number of cores available to a process.

Arena Layout

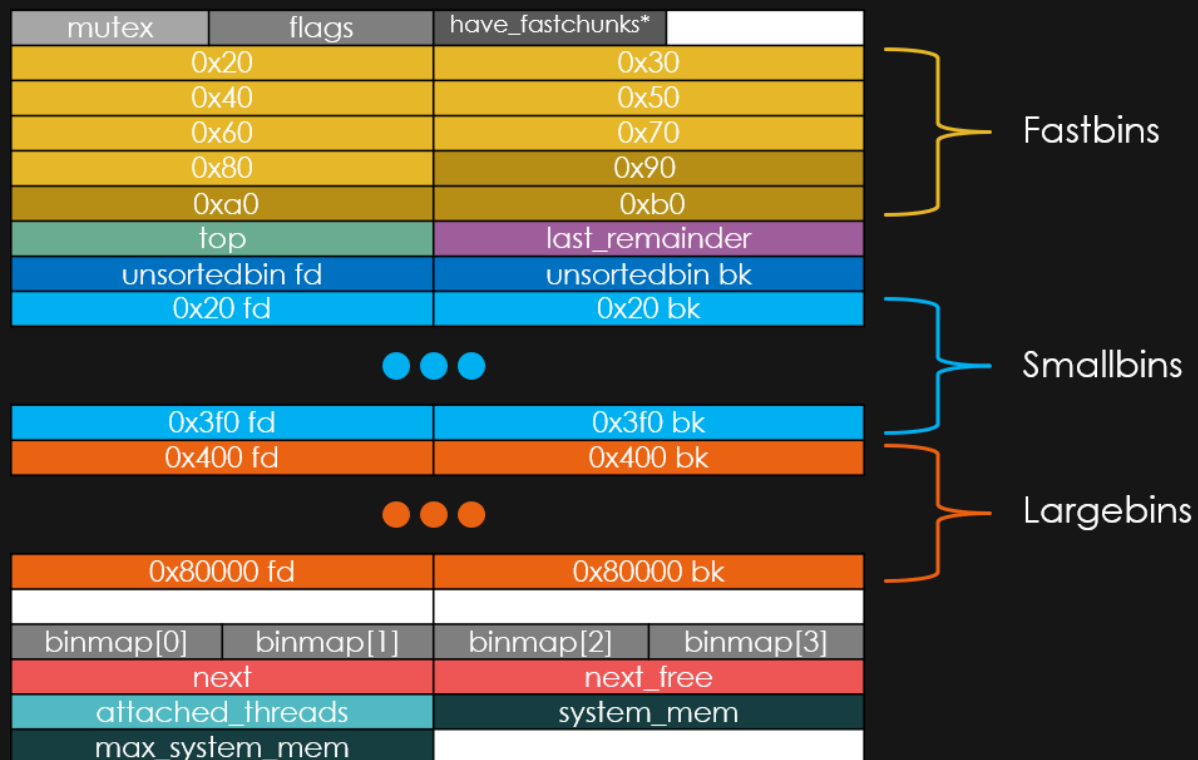


Figure 6: Arena layout

mutex

Serialises access to an arena. Malloc locks an arena's mutex before requesting heap memory from it.

flags

Holds information such as whether an arena's heap memory is contiguous.

have_fastchunks

Treated as a bool that indicates the fastbins may not be empty. Set whenever a chunk is linked into a fastbin and cleared by `malloc_consolidate()`.

N.B. This field and the padding DWORD that follow it are only present in GLIBC versions >= 2.27. In GLIBC versions <= 2.26 it is part of the flags field.

Fastbins

The malloc source describes fastbins as "special bins that hold returned chunks without consolidating their spaces". They are a collection of singly linked, non-circular lists that each hold free chunks of a specific size. There are 10 fastbins per arena*, each responsible for holding free chunks with sizes 0x20 through 0xb0. For example, a 0x20 fastbin only holds free chunks with size

0x20, and a 0x30 fastbin only holds free chunks with size 0x30, etc. Although only 7 of these fastbins are available under default conditions, the `malloc()` function can be used to change this number by modifying the `global_max_fast` variable.

The head of each fastbin resides in its arena, although the links between subsequent chunks in that bin are stored inline. The first quadword of a chunk's user data is repurposed as a forward pointer (`fd`) when it is linked into a fastbin. A null `fd` indicates the last chunk in a fastbin.



Figure 7: A fastbin linked list

Fastbins are last-in, first-out (LIFO) structures, freeing a chunk into a fastbin links it into the head of that fastbin. Likewise, requesting chunks of a size that match a non-empty fastbin will result in allocating the chunk at the head of that fastbin.

Free chunks are linked directly into their corresponding fastbin if their corresponding tcachebin is full. Fastbin searches are conducted after a tcache search and before any other bins are searched, when the request size falls into fastbin range.

*The 0xb0 bin is created in error, this is because of the disparity between how the `MAX_FAST_SIZE` constant is treated as a request size versus how the `global_max_fast` variable is treated as a chunk size.

Top

From `malloc.c`: a top chunk is “the topmost available chunk, i.e. the one bordering the end of available memory”. After a new arena is initialised a top chunk always exists and there is only ever one per arena. Requests are only serviced from a top chunk when they can't be serviced from any other bins in the same arena.

When a top chunk is too small to service a request below the `mmap` threshold, `malloc` attempts to grow the heap that the top chunk resides on via the `sysmalloc()` function then extend the top chunk. If this is unsuccessful, a new heap is allocated and becomes that arena's top chunk, and any remaining memory in the old top chunk is freed. To achieve this, `malloc` places 2 0x10-sized “fencepost” chunks at the end of the heap to ensure forward consolidation attempts don't result in an out-of-bounds read. The functions used to administrate heaps are listed in the Heaps section.

`Malloc` keeps track of the remaining memory in a top chunk using its size field, the `prev_inuse` bit of which is always set. A top chunk always contains enough memory to allocate a minimum-sized chunk and always ends on a page boundary.

Last_remainder

This field holds the address of the chunk resulting from the previous remainder operation. It is populated by requests that fall into smallbin range that remainder from an `unsortedbin` (from an existing `last_remainder`), or from a binmap search.

The `last_remainder` field is not populated from largebin remainders, nor from `unsortedbin` or binmap searches when the request size was outside of smallbin range.

To remainder from an `unsortedbin`, the last remainder chunk must be at the head of the `unsortedbin`. Learn more about remaindering in the Remaindering section.

Unsortedbin

An unsortedbin is a doubly linked, circular list that holds free chunks of any size. The head and tail of an unsortedbin reside in its arena whilst fd & bk links between subsequent chunks in the bin are stored inline on a heap.



Figure 8: Unsortedbin doubly linked list

Free chunks are linked directly into the head of an unsortedbin when their corresponding tcachebin is full or they are outside tcache size range (0x420 & above under default conditions). In versions of GLIBC compiled without the tcache (GLIBC versions ≤ 2.25 by default) free chunks are linked directly into the head of an unsortedbin when they are outside fastbin size range (0x90 & above under default conditions).

An unsortedbin is searched after the tcache, fastbins, and smallbins when the request size falls into those ranges, but before the largebins. Unsortedbin searches start from the back of the bin and work their way towards the front, if a chunk exactly fits the normalized request size it is allocated and the search stops, otherwise it is sorted into its appropriate smallbin or largebin.

If the chunk being checked during an unsortedbin scan isn't an exact fit but is the last remainder and large enough to remainder again, it is remaindered. Chunks that are the result of this remainder operation are linked back into the head of the unsortedbin.

Smallbins

The smallbins are a collection of doubly linked, circular lists that each hold free chunks of a specific size. There are 62 smallbins per arena, each responsible for holding free chunks with sizes 0x20 through 0x3f0, overlapping the fastbin sizes. For example, a 0x20 smallbin only holds free chunks with size 0x20, and a 0x300 smallbin only holds free chunks with size 0x300, etc.

The head of each smallbin resides in its arena, although the links between subsequent chunks in that bin are stored inline. Free chunks are only linked into their corresponding smallbin via its arena's unsortedbin, when sorting occurs. When a chunk is linked into a smallbin, the 1st quadword of its user data is repurposed as a forward pointer (fd) and the 2nd quadword is repurposed as a backward pointer (bk).



Figure 9: Smallbin doubly linked list

Smallbins are first-in, first-out (FIFO) structures, sorting a chunk into a smallbin links it into the head of that smallbin. Likewise, requesting chunks of a size that match a non-empty smallbin will result in allocating a chunk from the tail of that smallbin.

Smallbin searches are conducted after a tcache search, after a fastbin search if the request was in fastbin range, but before any other bins are searched, when the request size falls into smallbin range.

Largebins

The largebins are a collection of doubly linked, circular lists that each hold free chunks within a range of sizes. There are 63 largebins per arena, each responsible for holding free chunks with sizes 0x400 and up. For example, a 0x400 largebin holds free chunks with sizes between 0x400 – 0x430, whereas a 0x2000 largebin holds chunks with sizes between 0x2000 – 0x21f0.

The head of each largebin resides in its arena, although the links between subsequent chunks in that bin are stored inline. Free chunks are only linked into their corresponding largebin via its arena's unsortedbin, when sorting occurs.

Largebins are maintained in descending size order, with the largest chunk in that bin accessible via the bin's fd pointer, and the smallest chunk accessible via its bk. When a chunk is linked into a largebin, the 1st quadword of its user data is repurposed as a forward pointer (fd) and the 2nd quadword is repurposed as a backward pointer (bk).



Figure 10: Largebin doubly linked list with skip list

The first chunk of its size to be linked into a largebin has the 3rd & 4th quadwords of its user data repurposed as skip list pointers, fd_nextsize & bk_nextsize respectively. These nextsize pointers form another doubly linked, circular list which holds the first chunk of each size linked into that bin. Once the first chunk of its size has been linked into a largebin, subsequent chunks of the same size are added after the first chunk of that size to avoid rerouting the skip list.

The largebins are searched during requests for chunks with size 0x400 and above, after an unsortedbin scan, but before a binmap search. During a largebin search, malloc ensures that the appropriate bin holds a chunk that is large enough to support the request; if so, the bin is scanned from back to front for a chunk that is either an exact fit or larger. Malloc will only allocate a chunk that holds skip list pointers if it is the last chunk of its size, otherwise it allocates the chunk of the same size after the skip chunk, this avoids having to reroute the skip list too often.

Any non-exact fitting allocations from a largebin are exhausted or remaindered, but the last_remainder field is not set.

Binmap

The binmap is bit vector that loosely represents which of an arena's smallbins & largebins are occupied. It is used by malloc to quickly find the next largest, occupied bin when a request couldn't be serviced from its appropriate bins.

Binmap searches occur after an unsuccessful unsortedbin or largebin search, depending on request size. Malloc finds the next largest, occupied bin and exhausts/remains the last chunk in that bin, in the latter case the remainder is advertised as the last remainder if the request was in smallbin range.

A bin is marked as occupied when a chunk is sorted into it during an unsortedbin scan. A bin is marked as empty when a binmap search finds an empty bin that was marked as occupied.

next

A singly linked, circular list of all arenas belonging to this process.

next_free

A singly linked, non-circular list of free arenas (arenas with no threads attached). The head of this list is the free_list symbol.

attached_threads

The number of threads concurrently using this arena.

system_mem

The total writable memory currently mapped by this arena.

max_system_mem

The largest amount of writable memory this arena had mapped at any one time. Used by calloc() to determine if freshly mapped heap memory needs to be zeroed.

Remaindering

Remaindering is simply the term malloc gives to splitting one free chunk down into two smaller chunks, then allocating the appropriate chunk. The remaining chunk is linked into the unsortedbin belonging to the chunk's arena.

For example, during a request for a 0x100-sized chunk, if the thread's arena only has a 0x300-sized chunk to offer, malloc will unlink the 0x300 chunk from its free list, split a 0x100 chunk off from it, link the so-called remainder (a 0x200-sized chunk) into the head of the unsortedbin and allocate the 0x100 chunk.

Remaindering can occur at one of 3 points in the malloc flowchart: during allocations from the largebins, during a binmap search, and from a last remainder during unsortedbin scanning.

Exhausting

In the case that a thread requests a 0x80-sized chunk, and its arena only has a 0x90-sized chunk available, malloc will "exhaust" the 0x90 chunk by allocating the whole thing rather than remaindering it. This is because there isn't enough space left over for a minimum sized chunk after taking 0x80 bytes away from a 0x90 chunk.

Unlinking

During allocation and free operations chunks may need to be unlinked from the free list in which they reside, the chunk being unlinked is often referred to as the "victim" chunk in the malloc source. See the Arenas section for more information on free lists. There are a variety of ways in which unlinking can occur:

Fastbin & Tcache Unlink

The fastbins and tcache use singly linked, LIFO lists. Unlinking chunks from these lists simply involves copying the victim chunk's fd into the head of the list. For more information on fastbins see the Arenas section and for more information on the tcache see the Tcache section.

Partial Unlink

A partial unlink occurs when a chunk is allocated from an unsortedbin or smallbin. The victim chunk's bk is followed and the address of the head of the bin is copied into the destination chunk's fd. The victim chunk's bk is then copied over the bk of the head of the bin. For more information on the unsortedbin and smallbins see the Arenas section.

Full Unlink

A full unlink occurs when a chunk is consolidated into another free chunk. They also occur when a chunk is allocated from the largebins or via a binmap search. The victim chunk's fd is followed and the victim bk is copied over the destination bk. Then the victim bk is followed and the victim fd is copied over the destination fd.

Malloc Parameters

The malloc parameters structure holds variables that dictate how malloc operates, it is defined as a malloc_par struct:

```
struct malloc_par {
    /* Tunable parameters. */
    unsigned long trim_threshold;
    INTERNAL_SIZE_T top_pad;
    INTERNAL_SIZE_T mmap_threshold;
    INTERNAL_SIZE_T arena_test;
    INTERNAL_SIZE_T arena_max;
    /* Memory map support. */
    int n_mmaps;
    int n_mmaps_max;
    int max_n_mmaps;
    /* The mmap_threshold is dynamic, until the user sets
       it manually, at which point we need to disable any
       dynamic behaviour. */
    int no_dyn_threshold;
    /* Statistics. */
    INTERNAL_SIZE_T mmapped_mem;
    INTERNAL_SIZE_T max_mmapped_mem;
    /* First address handed out by MORECORE/sbrk. */
    char* sbrk_base;
#ifdef USE_TCACHE
    /* Maximum number of buckets to use. */
    size_t tcache_bins;
    size_t tcache_max_bytes;
    /* Maximum number of chunks in each bucket. */
    size_t tcache_count;
    /* Maximum number of chunks to remove from the unsorted list, which
       aren't used to prefill the cache. */
    size_t tcache_unsorted_limit;
#endif
};
```

Tcache

In GLIBC versions ≥ 2.26 each thread is allocated its own structure called a tcache, or thread cache. A tcache behaves like an arena, but unlike normal arenas tcaches aren't shared between threads. They are created by allocating space on a heap belonging to their thread's arena and are freed when the thread exits. A tcache's purpose is to relieve thread contention for malloc's resources by giving each thread its own collection of chunks that aren't shared with other threads using the same arena.

A tcache takes the form of a `tcache_perthread_struct`, shown below in Figure 11, which holds the head of 64 tcachebins preceded by an array of counters which record the number of free chunks in each tcachebin.




Figure 11: A `tcache_perthread_struct`

Note that here “counts” is represented as an array of words, which is only the case in GLIBC versions ≥ 2.30 , prior to this it was an array of chars. Under default conditions a tcache holds chunks with sizes `0x20` – `0x410` inclusive. These tcachebins behave similarly to fastbins, with each acting as the head of a singly linked, non-circular list of free chunks of a specific size. The first entry in the counts array keeps track of the number of free chunks linked into the `0x20` tcachebin, the second entry tracks the `0x30` tcachebin etc.

Under default conditions there is a limit imposed on the number of free chunks a tcachebin can hold, this number is held in the `malloc_par` struct under the `tcache_count` member. When a tcachebin's count reaches this limit, free chunks of that bin's size are instead treated as they would be without a tcache present. For example, if the `0x20` tcachebin is full (it holds 7 free chunks) the next `0x20`-sized chunk to be freed would be linked into the `0x20` fastbin. Malloc uses a tcache's counts array to determine whether a bin is full.

Allocations from a thread's tcache take priority over its arena, this operation is performed from the `__libc_malloc()` function and does not enter `_int_malloc()`. Freed chunks in tcache size range are linked into a thread's tcache unless the target tcachebin is full, in which case the thread's arena is used. Note that tcache entries use pointers to user data rather than chunk metadata.

Tcache Dumping

In versions of GLIBC compiled with tcache support, chunks in tcache size range are dumped into a tcache when a thread is allocated a chunk from its arena. When a chunk is allocated from the fastbins or smallbins, malloc dumps any remaining free chunks in that bin into their corresponding tcachebin until it is full, as shown in Figure 12 below.

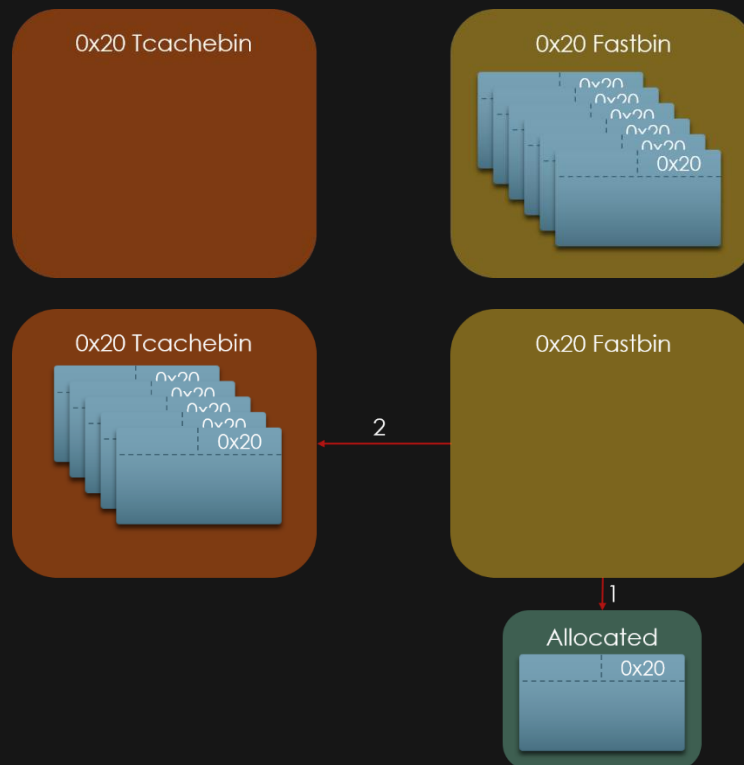


Figure 12: Tcache dumping from a fastbin

When an unsortedbin scan occurs, malloc dumps any exact-fitting chunks it finds into their corresponding tcachebin. If the target tcachebin is full and malloc finds another exact-fitting chunk in the unsortedbin, that chunk is allocated. If the unsortedbin scan is completed and one or more chunks were dumped into a tcachebin, a chunk is allocated from that tcachebin.

Malloc Functions

Malloc

`void* malloc (size_t bytes)`

The GLIBC dynamic memory allocation function: takes a request size in bytes as its only argument and returns a pointer to the uninitialized user data region of an appropriately sized chunk of heap memory. The `malloc` symbol is an alias to `__libc_malloc()`, which is in turn a wrapper around the `_int_malloc()` function where the majority of allocation code resides.

Calloc

```
void* calloc (size_t n, size_t elem_size)
```

Calloc is a wrapper around malloc() that allocates memory for an array of “n” elements of size “size”. The memory returned by calloc() is initialized to zero, calloc() uses some optimizations to ensure this is done efficiently. Calloc() does not allocate from the tcache, it is not clear whether this is intended.

Realloc

```
void* realloc (void* oldmem, size_t bytes)
```

Provides enough dynamic memory to hold “bytes” bytes of data, “oldmem” is a pointer originally provided by one of the memory allocation functions. This may involve allocating a new chunk, copying the data in the “oldmem” chunk, freeing “oldmem” and returning the newly allocated chunk. Realloc() uses some optimizations to ensure this is done efficiently, for example by merging forward with a free chunk to avoid the copy operation. When “bytes” is 0 this is an implicit free() operation.

Free

```
void free (void* mem)
```

The GLIBC dynamic memory recycling function: takes a pointer to a memory region originally provided by one of the memory allocation functions and recycles it. The free symbol is an alias to __libc_free(), which is in turn a wrapper around the _int_free() function where the majority of dynamic memory recycling code resides.

Malloc Hooks

GLIBC provides hooks for some of malloc’s core functionality. Typical uses for these hooks include monitoring dynamic memory statistics or implementing a different memory allocator altogether. Because they remain writable for the duration of a program’s lifecycle, they are a viable target for heap exploits attempting to gain code execution. GLIBC provides the following hooks related to malloc:

- __after_morecore_hook
- __free_hook
- __malloc_hook
- __malloc_initialize_hook
- __memalign_hook
- __realloc_hook

Some of these hooks are populated with initialisation values which are cleared after the first call to a function. For example __malloc_hook is populated with the address of the malloc_hook_ini() function during GLIBC initialisation, which zeroes __malloc_hook and calls ptmalloc_init().

```
static void* malloc_hook_ini (size_t sz, const void* caller) {  
    __malloc_hook = NULL;  
    ptmalloc_init();  
    return __libc_malloc(sz);  
}
```


When a hook is zeroed, calls to its parent function go straight through to that function. When a hook is populated, execution is redirected to the address pointed to by the hook when the parent function is called. For example, the first lines of `__libc_malloc()` are as follows:

```
void* (*hook) (size_t, const void*) = atomic_forced_read(&__malloc_hook);
if(__builtin_expect(hook != NULL, 0))
    return(*hook)(bytes, RETURN_ADDRESS(0));
```

Mitigations

Historic exploit mitigations introduced into GLIBC malloc.

Commit date	Published in GLIBC version	Author	Description	Diff
19/08/2003	2.3.3	Ulrich Drepper	Ensure chunks don't wrap around memory on free().	diff
21/08/2004	2.3.4	Ulrich Drepper	Safe unlinking checks.	diff
09/09/2004	2.3.4	Ulrich Drepper	Check that the chunk being freed is not the top chunk. Check the next chunk on free is not beyond the bounds of the heap. Check that the next chunk has its prev_inuse bit set before free.	diff
19/11/2004	2.3.4	Ulrich Drepper	Check next chunk's size sanity on free().	diff
20/11/2004	2.3.4	Ulrich Drepper	Check chunk about to be returned from fastbin is the correct size. Check that the chunk about to be returned from the unsorted bin has a sane size.	diff
22/12/2004	2.3.4	Ulrich Drepper	Ensure a chunk is aligned on free().	diff
13/10/2005	2.4	Ulrich Drepper	Check chunk is at least MINSIZE bytes on free().	diff
30/04/2007	2.6	Ulrich Drepper	Unsafe unlink checks for largebins.	diff
19/06/2009	2.11	Ulrich Drepper	Check if bck->fd != victim when allocating from a smallbin. Check if fwd->bk != bck before adding a chunk to the unsorted bin whilst remaindering an allocation from a large bin. Check if fwd->bk != bck before adding a chunk to the unsorted bin whilst remaindering an allocation from a binmap search. Check if fwd->bk != bck when freeing a chunk directly into the unsorted bin.	diff

03/04/2010	2.12	Ulrich Drepper	When freeing a chunk directly into a fastbin, check that the chunk at the top of the fastbin is the correct size for that bin.	diff
17/03/2017	2.26	DJ Delorie	Size vs prev_size check in unlink macro.	diff
30/08/2017	2.27	Florian Weimer	Don't backtrace on abort anymore.	diff
30/11/2017	2.27	Arjun Shankar	Fix integer overflow when allocating from the tcache.	diff
12/01/2018	2.27	Istvan Kurucsai	Fastbin size check in malloc_consolidate.	diff
14/04/2018	2.28	DJ Delorie	Check if bck->fd != victim when removing a chunk from the unsorted bin during unsorted bin iteration.	diff
16/08/2018	2.29	Pochang Chen	Check top chunk size field sanity in use_top.	diff
17/08/2018	2.29	Moritz Eckert	Proper size vs prev_size check before unlink() in backward consolidation via free. Same check in malloc_consolidate().	diff
17/08/2018	2.29	Istvan Kurucsai	When iterating unsorted bin check: size sanity of next chunk on heap to removed chunk, next chunk on heap prev_size matches size of chunk being removed, check bck->fd != victim and victim->fd != unsorted_chunks(av) for chunk being removed, check prev_inuse is not set on next chunk on heap to chunk being removed.	diff
20/11/2018	2.29	DJ Delorie	Tcache double-free check.	diff
26/11/2018	2.29	Florian Weimer	Validate tc_idx before checking for tcache double-frees.	diff
14/03/2019	2.30	Adam Maris	Check for largebin list corruption when sorting into a largebin.	diff
18/04/2019	2.30	Adhemerval Zanella	Request sizes cannot exceed PTRDIFF_MAX (0x7fffffffffffffff)	diff

Malloc Flowchart

Below is a simplified flowchart depicting the code paths `malloc()` can take. Blocks coloured **yellow** are only applicable to versions of GLIBC compiled with `tcache` support, **purple** blocks contain a series of operations which are depicted in their own flowcharts. The **green** blocks indicate a successful allocation and return from `malloc()`. Entry point is the top-left block.

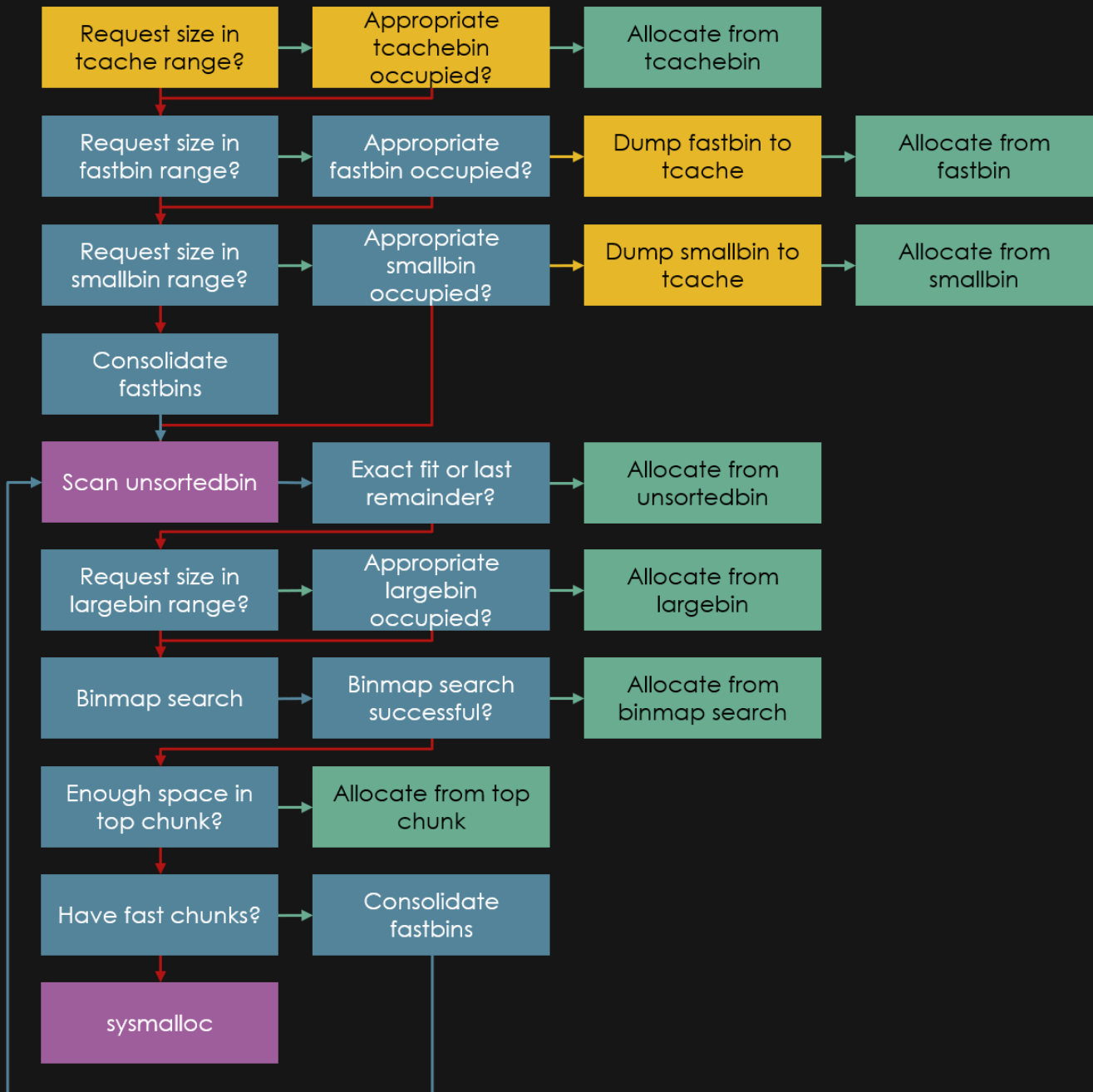


Figure 13: Malloc flowchart

Unsortedbin Flowchart

Below is a flowchart depicting the code paths that an unsortedbin scan can take. Blocks coloured **yellow** are only applicable to versions of Glibc compiled with tcache support, **green** blocks indicate a successful allocation and return from malloc(). If execution reaches the **red** block malloc() continues on from the unsortedbin scan, as shown in the malloc flowchart. Entry point is the top-left block.

Note that the unsortedbin deals with tcache dumping differently to the fastbins & smallbins; exact-fitting chunks are immediately stored in the tcache. Unless the target tcachebin is full, or the victim chunk is outside the tcache size range, a chunk is allocated from the target tcachebin once the unsortedbin is empty.

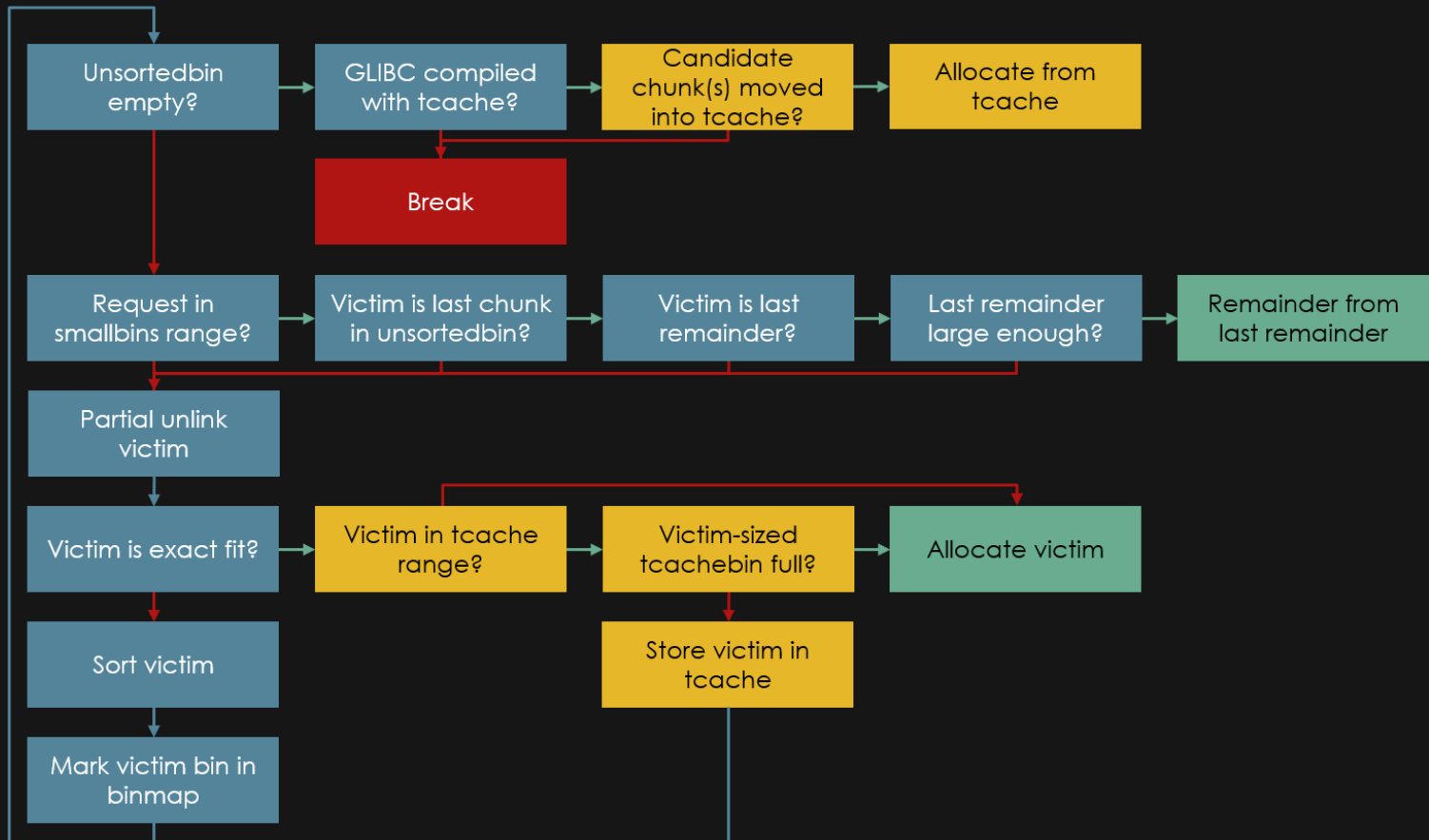


Figure 14: Unsortedbin flowchart

Sysmalloc Flowchart

Below is a flowchart showing the code paths that `sysmalloc()` can take. Blocks coloured **green** indicate a successful allocation and return from `sysmalloc()`. If execution reaches the **red** block, the `ENOMEM` error number is set and `sysmalloc()` returns 0. Entry point is the top-left block.

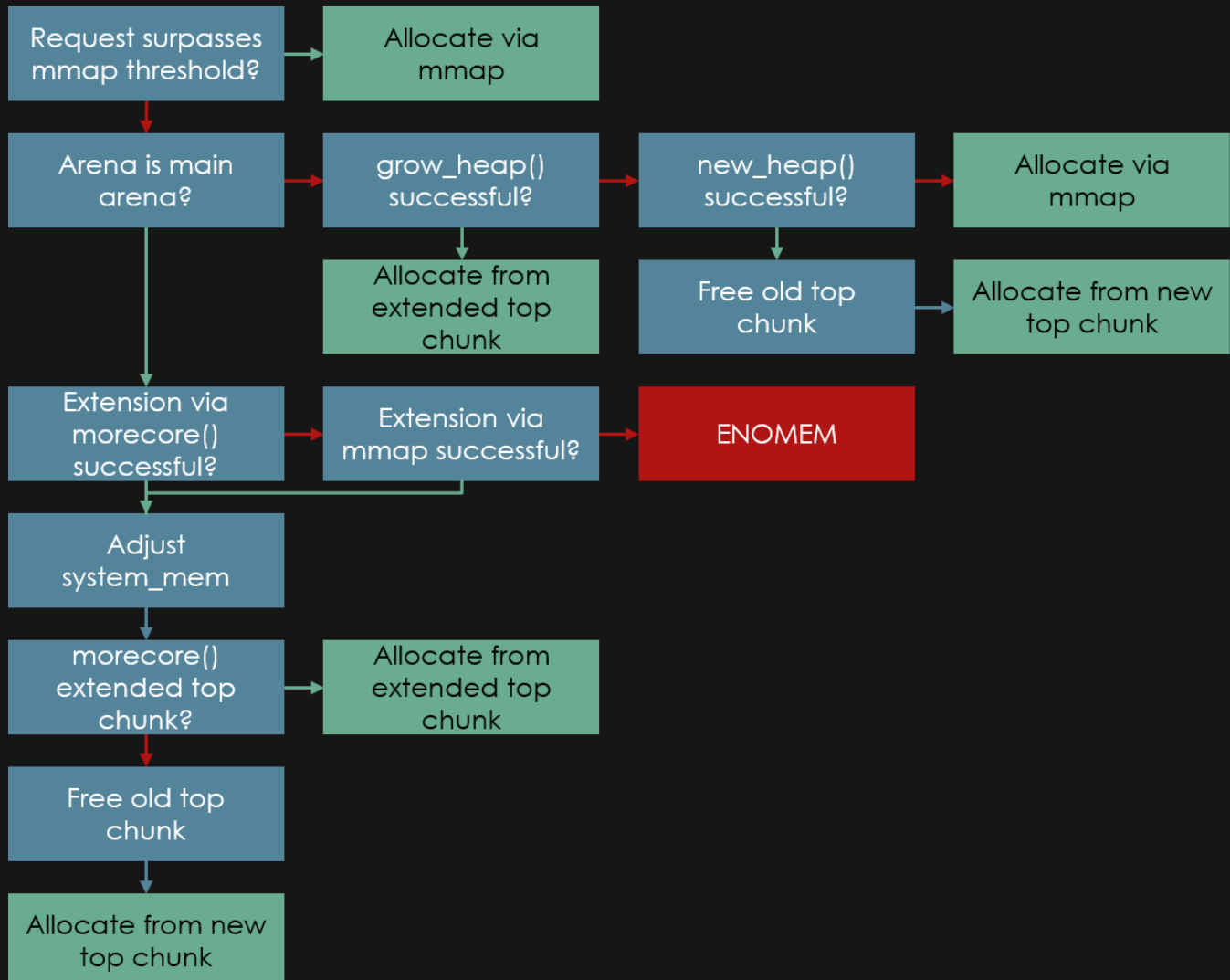


Figure 15: Sysmalloc flowchart

Free Flowchart

Below is a flowchart showing the code paths that `free()` can take. Blocks coloured **green** indicate a return path, **yellow** blocks are only applicable to versions of GLIBC compiled with tcache support.

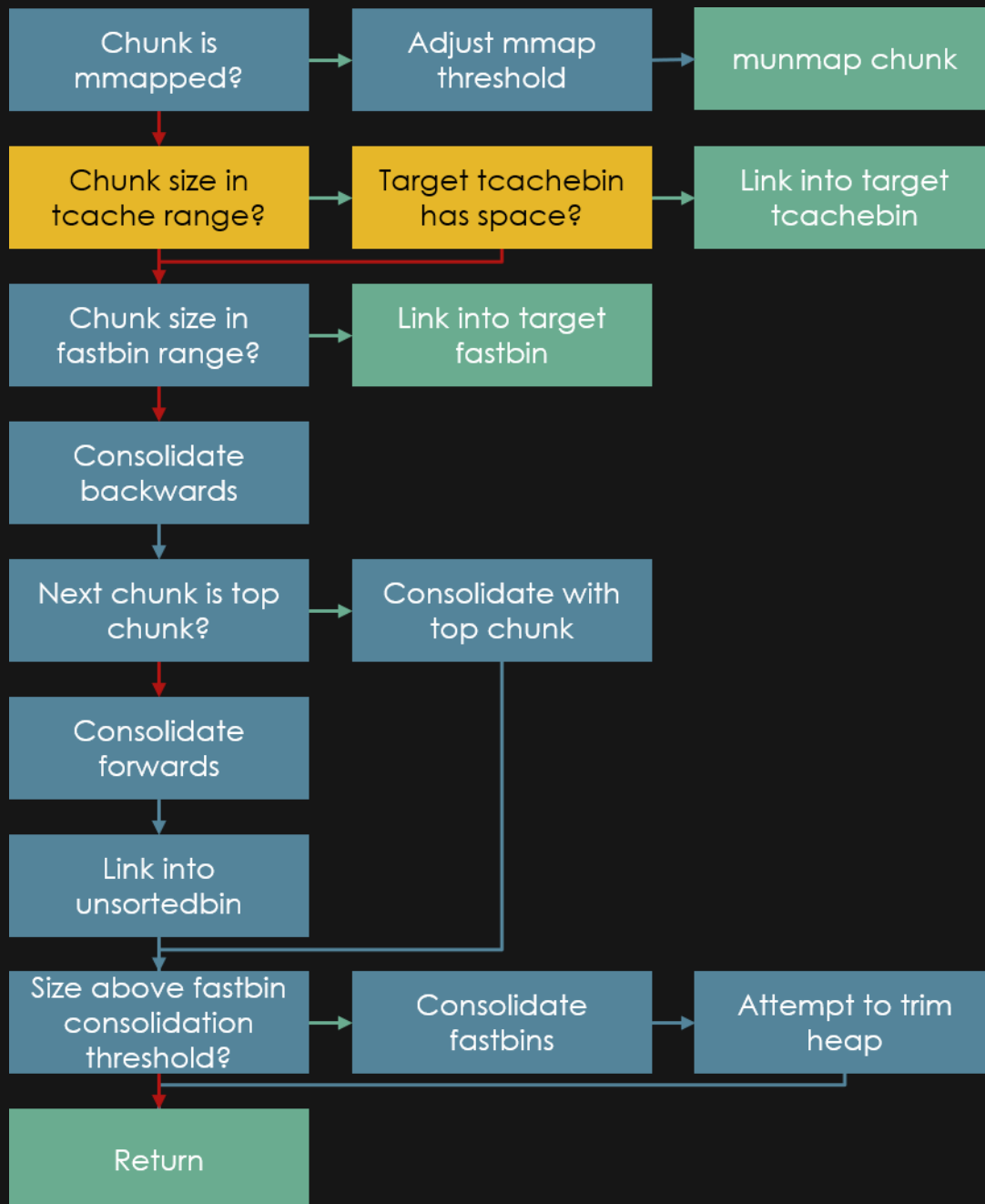


Figure 16: Free flowchart

Exploitation Techniques

This section serves as an extension to the HeapLAB training course & VM, it is not meant as an exhaustive explanation of each heap exploitation technique.

House of Force

Overview

Overwrite a top chunk size field with a large value, then request enough memory to bridge the gap between the top chunk and target data. Allocations made in this way can wrap around the VA space, allowing this technique to target memory at a lower address than the heap.

Detail

In GLIBC versions < 2.29, top chunk size fields are not subject to any integrity checks during allocations. If a top chunk size field is overwritten using e.g. an overflow and replaced with a large value, subsequent allocations from that top chunk can overlap in-use memory. Very large allocations from a corrupted top chunk can wrap around the VA space in GLIBC versions < 2.30.

For example, a top chunk starts at address 0x405000 and target data residing at address 0x404000 in the program's data section must be overwritten. Overwrite the top chunk size field using a bug, replacing it with the value 0xfffffffffff1. Next, calculate the number of bytes needed to move the top chunk to an address just before the target. The total is 0xfffffffffff - 0x405000 bytes to reach the end of the VA space, then 0x404000 - 0x20 more bytes to stop just short of the target address.

After this request has been serviced from the top chunk, the next chunk to be serviced from it will overlap the target data.

Further use

If the target resides on the same heap as the corrupt top chunk, leaking a heap address is not required, the allocation can wrap around the VA space back onto the same heap to an address relative to the top chunk.

The malloc hook is a viable target for this technique because passing arbitrarily large requests to malloc() is a prerequisite of the House of Force. Overwriting the malloc hook with the address of system(), then passing the address of a "/bin/sh" string to malloc masquerading as the request size becomes the equivalent of system("/bin/sh").

Limitations

GLIBC version 2.29 introduced a top chunk size field sanity check, which ensures that the top chunk size does not exceed its arena's system_mem value.

GLIBC version 2.30 introduced a maximum allocation size check, which limits the size of the gap the House of Force can bridge.

Fastbin Dup

Overview

Leverage a double-free bug to coerce malloc into returning the same chunk twice, without freeing it in between. This technique is typically capitalised upon by corrupting fastbin metadata to link a fake chunk into a fastbin. This fake chunk can be allocated, then program functionality could be used to read from or write to an arbitrary memory location.

Detail

The fastbin double-free check only ensures that a chunk being freed into a fastbin is not already the first chunk in that bin, if a different chunk of the same size is freed between the double-free then the check passes.

For example, request chunks A & B, both of which are the same size and qualify for the fastbins when freed, then free chunk A. If chunk A is freed again immediately, the fastbin double-free check will fail because chunk A is already the first chunk in that fastbin. Instead, free chunk B, then free chunk A again. This way chunk B is the first chunk in that fastbin when chunk A is freed for the second time. Now request three chunks of the same size as A & B, malloc will return chunk A, then chunk B, then chunk A again.

This may yield an opportunity to read from or write to a chunk that is allocated for another purpose. Alternatively, it could be used to tamper with fastbin metadata, specifically the forward pointer (fd) of the double-freed chunk. This may allow a fake chunk to be linked into the fastbin which can be allocated, then used to read from or write to an arbitrary location. Fake chunks allocated in this way must pass a size field check which ensures their size field value matches the chunk size of the fastbin they are being allocated from.

Watch out for incompatible flags in fake size fields, a set `NON_MAIN_ARENA` flag with a clear `CHUNK_IS_MMAPPED` flag can cause a segfault as malloc attempts to locate a non-existent arena.

Further use

The malloc hook is a good target for this technique, the 3 most-significant bytes of the `_IO_wide_data_0` vtable pointer can be used in conjunction with part of the succeeding padding quadword to form a reliable 0x7f size field. This works because allocations are subject neither to alignment checks nor to flag corruption checks.

Fastbin metadata may instead be tampered with using an overflow or write-after-free bug.

Limitations

The fastbin size field check during allocation limits candidates for fake chunks.

Unsafe Unlink

Overview

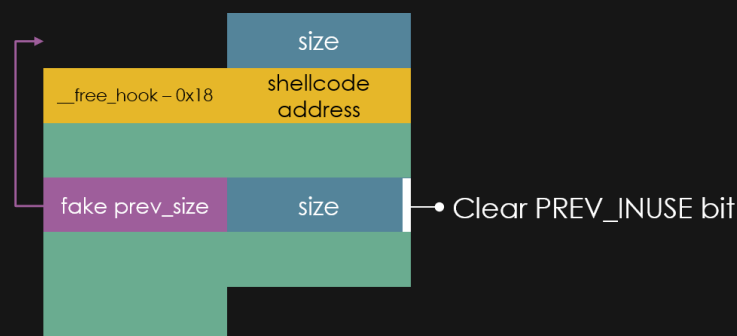
Force the unlink macro to process designer-controlled fd/bk pointers, leading to a reflected write.

Detail

During chunk consolidation the chunk already linked into a free list is unlinked from that list via the unlink macro. The unlinking process is a reflected write using the chunk's forward (fd) and backward (bk) pointers; the victim bk is copied over the bk of the chunk pointed to by the victim fd and the victim fd is written over the fd of the chunk pointed to by the victim bk. If a chunk with designer-controlled fd & bk pointers is unlinked, this write can be manipulated.

One way to achieve this is via an overflow into a chunk's size field, which is used to clear its prev_inuse bit. When the chunk with the clear prev_inuse bit is freed, malloc will attempt to consolidate it backwards. A designer-supplied prev_size field can aim this consolidation attempt at an allocated chunk where counterfeit fd & bk pointers reside.

For example, request chunks A & B, chunk A overflows into chunk B's size field and chunk B is outside fastbin size range. Prepare counterfeit fd & bk pointers within chunk A, the fd points at the free hook - 0x18 and the bk points to shellcode prepared elsewhere. Prepare a prev_size field for chunk B that would cause a backward consolidation attempt to operate on the counterfeit fd & bk. Leverage the overflow to clear chunk B's prev_inuse bit.



When chunk B is freed the clear prev_inuse bit in its size field causes malloc to read chunk B's prev_size field and unlink the chunk that many bytes behind it. When the unlink macro operates on the counterfeit fd & bk pointers, it writes the address of the shellcode to the free hook and the address of the free hook - 0x18 into the 3rd quadword of the shellcode. The shellcode can use a jump instruction to skip the bytes corrupted by the fd.

Triggering a call to free() executes the shellcode.

Further use

It is possible to use a prev_size field of 0 and craft the counterfeit fd & bk pointers within chunk B in the above example. The same technique can be applied to forward consolidation but requires stricter heap control.

Limitations

This technique can only be leveraged against GLIBC versions <= 2.3.3, safe unlinking was introduced in GLIBC version 2.3.4 in 2004 and GLIBC versions that old are not common. This technique was originally leveraged against platforms without NX/DEP and is described as such here. In 2003 AMD introduced hardware NX support to their consumer desktop processors, followed by Intel in 2004, systems without this protection are not common.

Safe Unlink

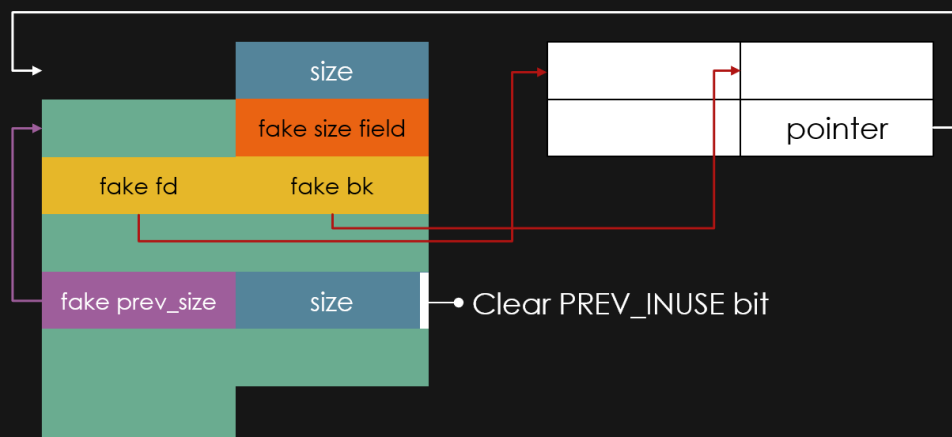
Overview

The modern equivalent of the Unsafe Unlink technique. Force the unlink macro to process designer-controlled fd/bk pointers, leading to a reflected write. The safe unlinking checks are satisfied by aiming the reflected write at a pointer to an in-use chunk. Program functionality may then be used to overwrite this pointer again, which may in turn be used to read from or write to an arbitrary address.

Detail

The Safe Unlink technique is similar to the Unsafe Unlink, but accounts for safe unlinking checks introduced in GLIBC version 2.3.4. The safe unlinking checks ensure that a chunk is part of a doubly linked list before unlinking it. The checks pass if the bk of the chunk pointed to by the victim chunk's fd points back to the victim chunk, and the fd of the chunk pointed to by the victim's bk also points back to the victim chunk.

Forge a fake chunk starting at the first quadword of a legitimate chunk's user data, point its fd & bk 0x18 and 0x10 bytes respectively before a user data pointer to the chunk in which they reside. Craft a prev_size field for the succeeding chunk that is 0x10 bytes less than the actual size of the previous chunk. Leverage an overflow bug to clear the succeeding chunk's prev_inuse bit, when this chunk is freed malloc will attempt to consolidate it backwards with the fake chunk.



The bk of the chunk pointed to by the fake chunk's fd points back to the fake chunk, and the fd of the chunk pointed to by the fake chunk's bk also points back to the fake chunk, satisfying the safe unlinking checks. The result of the unlinking process is that the pointer to the fake chunk (a pointer to a legitimate chunk's user data) is overwritten with the address of itself minus 0x18.

If this pointer is used to write data, it may be used to overwrite itself a second time with the address of sensitive data, then be used to tamper with that data.

Further use

By forging a very large prev_size field the consolidation attempt may wrap around the VA space and operate on a fake chunk within the freed chunk.

Limitations

A size vs prev_size check introduced in GLIBC version 2.26 requires the fake chunk's size field to pass a simple check; the value at the fake chunk + size field must equal the size field, setting the fake size field to 8 will always pass this check. A 2nd size vs prev_size check introduced in GLIBC version 2.29 requires the fake chunk's size field to match the forged prev_size field.

Unsortedbin Attack

Overview

The unsortedbin attack yields a primitive that seems benign but is used to great effect when coupled with other heap exploitation techniques; it writes the address of an arena's unsortedbin to an arbitrary memory location.

Detail

When a chunk is allocated or sorted from an unsortedbin, it is subject to what malloc refers to as a "partial unlink". This is the process of removing a chunk from the tail end of a doubly linked, circular list, and one part of this process involves writing the address of the unsortedbin over the fd pointer of the chunk pointed to by the victim chunk's bk.

Tampering with the bk pointer of a chunk linked into an unsortedbin via an overflow or write-after-free bug, then allocating the chunk from the unsortedbin results in the address of the unsortedbin being written to the designer-supplied address + 0x10 bytes.

Further use

Novel uses of the unsortedbin attack include leaking libc by, for example, writing the main arena's unsortedbin address into an output buffer. It can be used to disable the libio vtable integrity check in GLIBC versions 2.24 – 2.26 by targeting the `_dl_open_hook` symbol. It can also be used to corrupt the `global_max_fast` variable to leverage a House of Prime primitive. The House of Orange targets the `_IO_list_all` symbol with an unsortedbin attack as part of a file stream exploitation attempt.

Limitations

Various unsortedbin integrity checks were introduced in GLIBC version 2.29, one of which ensures the chunk at `victim.bk->fd` is the victim chunk, mitigating the unsortedbin attack.

House of Orange

Overview

The House of Orange leverages an overflow into the main arena's top chunk to drop a shell, it makes use of file stream exploitation to gain code execution and involves the novel application of an unsortedbin attack.

Detail

The House of Orange can be broken down into 3 phases: top chunk extension, the unsortedbin attack and file stream exploitation. The 1st phase takes advantage of how the main arena deals with top chunk extension. When the main arena's top chunk is exhausted, more memory is requested from the kernel via the `brk()` syscall, if this memory is not contiguous to the top chunk it is marked as the top chunk and the old top chunk is freed. The House of Orange takes advantage of this by leveraging an overflow into the top chunk to write a small, page-aligned value over the top chunk's size field, then making a request too large to be serviced by the shrunken top chunk. This has the effect of generating a free chunk linked into the unsortedbin in the path of the overflow.

The 2nd phase involves leveraging the overflow bug a 2nd time to overwrite the `bk` pointer belonging to the old top chunk, which resides in the main arena's unsortedbin. This is used to aim an unsortedbin attack at the `_IO_list_all` pointer, which will be used by the `_IO_flush_all_lockp()` function to flush all open file streams.

While overwriting the old top chunk's `bk`, a fake file stream is crafted on the heap via the overflow such that its `_flags` field overlaps the old top chunk's `prev_size` field. The fake file stream's `_mode` field is set to `<= 0`, and its `_IO_write_ptr` field is set to a larger value than its `_IO_write_base` field. The fake file stream's `vtable` pointer is populated with the address of a fake `vtable`, at any location the designer can create one, with the address of `system()` overlapping the `vtable`'s `__overflow` entry. The string `"/bin/sh\0"` is written into the fake file stream's `_flags` field and the old top chunk's size field (which overlaps the `_IO_read_ptr` field) is set to `0x61`.

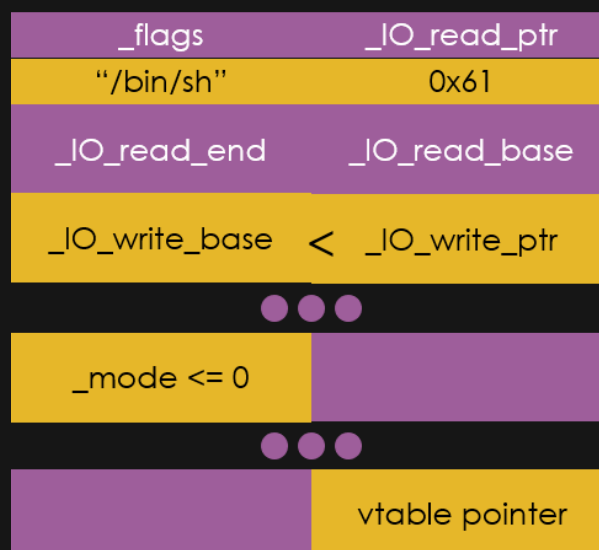


Figure 17: Fake file stream example

Figure 17 above shows an example fake file stream, with fields that must be set in yellow and the remaining file stream members in purple.

Next, a chunk with size other than 0x60 is requested. The old top chunk is sorted into the 0x60 smallbin during unsortedbin scanning, triggering the unsortedbin attack which overwrites the `_IO_list_all` pointer with the address of the unsortedbin. The unsortedbin scan continues and the “chunk” overlapping the `_IO_list_all` pointer fails a size sanity check, triggering the `abort()` function.

The `abort()` function in turn flushes all file streams via `_IO_flush_all_lockp()`, which dereferences `_IO_list_all` to find the first file stream. The fake file stream overlapping the main arena isn't flushed and its `_chain` pointer overlapping the 0x60 smallbin `bk` is followed to the fake file stream on the heap. The `_mode`, `_IO_write_base` & `_IO_write_ptr` fields of the fake file stream ensure that the `__overflow` entry in the fake file stream's `vtable` is called, with the address of the fake file stream as the first argument.

This results in a call to `system("/bin/sh")`.

Further use

Phase 1 can be skipped if the designer can free chunks and leverage an unsortedbin attack by other means.

In the case that only 0x60-sized chunks can be requested in phase 3, setting the old top chunk size to 0x69 can also work because this identifies the chunk as non-exact-fitting, but it is still sorted into the 0x60 smallbin. Alternatively, a size field of 0xb1 will also suffice if the 0x60 smallbin is empty, which results in it being followed back into the main arena a second time when treated as a `_chain` pointer, where the 0xb0 smallbin now overlaps this file stream's `_chain` pointer.

Limitations

When determining if the fake file stream overlapping the main arena should be flushed, the 0xb0 smallbin's `fd` becomes `fp->_wide_data->_IO_write_ptr`, and the 0xa0 smallbin's `bk` becomes `fp->_wide_data->_IO_write_base`. When these bins are empty this will always result in `fp->_wide_data->_IO_write_base` being smaller than `fp->_wide_data->_IO_write_ptr`, which will trigger a call to the file stream's `__overflow()` member function if `fp->_mode > 0`. When this happens, `fp->_vtable` overlaps the `bk` of the 0xd0 smallbin which results in the `__overflow()` `vtable` entry also overlapping the 0xd0 smallbin's `bk` in an empty main arena. If the `__overflow()` member of `vtable` is called, this results in a segfault.

If the `fp->_mode` field of the file stream in the main arena, which overlaps the 0xc0 smallbin's `fd`, is greater than zero then the `__overflow()` `vtable` entry is called and the program segfaults trying to execute data marked as non-executable. Thus, this technique will only work when the low order dword of the 0xc0 smallbin `fd` can be interpreted as a negative integer. The bit that determines this state is subject to ASLR, therefore this technique will only succeed approximately 50% of the time, depending on the `libc` load address.

House of Spirit

Overview

Pass an arbitrary pointer to the `free()` function, linking a fake chunk into a bin which can be allocated later.

Detail

The House of Spirit is the only technique that does not rely on one of the conventional heap-related bugs, instead it takes advantage of a scenario that allows a designer to corrupt a pointer that is subsequently passed to `free()`.

By passing a pointer to a fake chunk to `free()`, the fake chunk can be allocated and used to overwrite sensitive data. The fake chunk must have an appropriate size field and in the case of a fast chunk, must have a succeeding size field that satisfies size sanity checks, meaning that a designer must control at least 2 quadwords that straddle the target data.

In the case of a small chunk, there must be 2 trailing size fields to ensure forward consolidation is not attempted, fencepost chunks will work. Because of this a designer must control at least 3 quadwords that straddle the target data.

Further use

When combined with a heap leak, the House of Spirit can be used to coerce a double-free which can provide a more powerful primitive.

Limitations

if an arena's contiguity flag is set, fake small chunks must reside at a lower address than their thread's heap, this does not apply to fake fast chunks. Fake chunks must pass an alignment check, which not only ensures that they are 16-byte aligned but mitigates the presence of a set 4th-least-significant bit in the size field.

Fake chunks must avoid having set `NON_MAIN_ARENA` and `IS_MMAPED` bits, in the former case the `free()` function will search for a non-existent arena and will most likely segfault whilst doing so, and in the latter case the fake chunk is unmapped rather than freed.

House of Lore

Overview

Link a fake chunk into the unsortedbin, smallbins or largebins by tampering with inline malloc metadata.

Detail

Linking a fake chunk into an unsortedbin is equivalent to aiming an unsortedbin attack at a fake chunk by overwriting the unsorted chunk's bk with the address of the fake chunk. The fake chunk must have a bk which points to a writable address. The fake chunk can be allocated directly from the unsortedbin, although its size field must match the request size and differ from the chunk with the corrupt bk.

Linking a fake chunk into a smallbin requires overwriting the bk of a chunk linked into a smallbin with the address of the fake chunk and ensuring the victim->bk->fd == victim check passes by writing the address of the victim small chunk into the fake chunk's fd pointer before the small chunk is allocated. Once the small chunk is allocated, the fake chunk must pass the victim->bk->fd == victim check too, this can be achieved by pointing both its fd & bk at itself. In scenarios where the fake chunk cannot be changed after the victim small chunk is allocated, it's possible to use a 2nd fake chunk, although only 1 quadword is required to hold a fake fd. Pointing this 2nd fake chunk's fd at the primary fake chunk, and the primary fake chunk's bk at the 2nd fake chunk will satisfy the check. The size of the fake chunk is irrelevant as it is not checked.

The easiest way to link a fake chunk into a largebin involves overwriting a skip chunk's fd with the address of a fake chunk and preparing the fake chunk's fd & bk to satisfy the safe unlinking checks. The fake chunk must have the same size field as the skip chunk and the skip chunk must have another same-sized or smaller chunk in the same bin, as malloc will not check the skip chunk's fd for a viable chunk if the skip chunk is the last in the bin. The fake chunk's fd & bk can be prepared to satisfy the safe unlinking checks by pointing them both at the fake chunk.

Limitations

The amount and precise location of controlled memory required to construct fake small and large chunks for the House of Lore can make it difficult to implement against these bins.

House of Einherjar

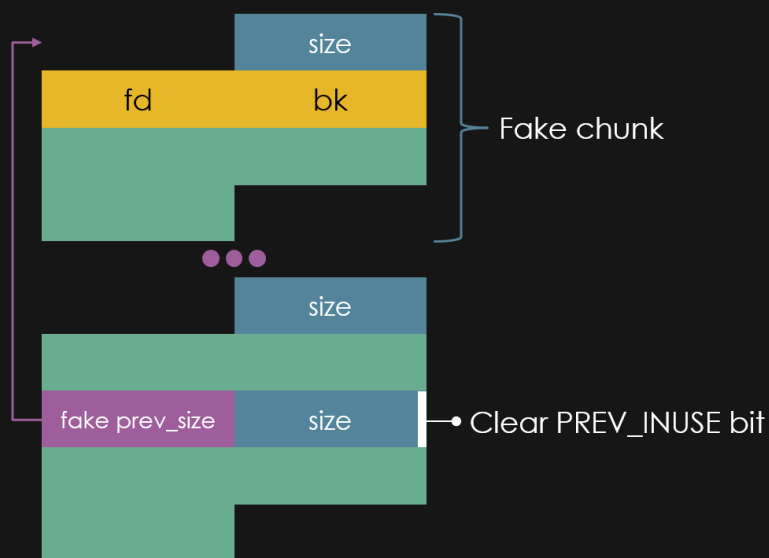
Overview

Clear a chunk's `prev_inuse` bit and consolidate it backwards with a fake chunk or an existing free chunk, creating overlapping chunks.

Detail

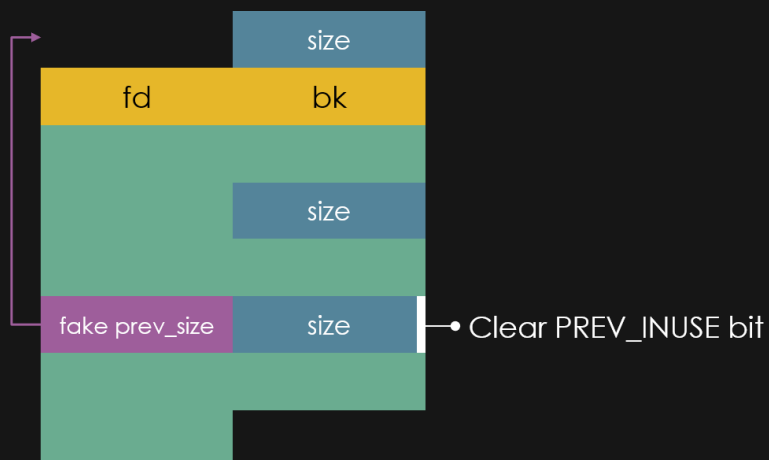
The House of Einherjar was originally presented as a single null-byte overflow technique, but this is not its most realistic application. It assumes an overflow that can clear a victim chunk's `prev_inuse` bit whilst having control of the victim chunk's `prev_size` field.

The victim's `prev_size` field is populated such that when the victim chunk is freed it consolidates backwards with a fake chunk on the heap or elsewhere. In this case, arbitrary allocations can be made from the fake chunk which could be used to read from or write to sensitive data.



Further use

It is also possible to consolidate with legitimate free chunks on the heap, creating overlapping chunks which can be used to build a stronger primitive.



Limitations

The size vs `prev_size` check introduced in GLIBC version 2.26 requires a designer to set an appropriate size field in their fake chunk.

House of Rabbit

Overview

Forge a House of Force-like primitive by linking a fake chunk into the largest largebin and setting its size field to a very large value.

Detail

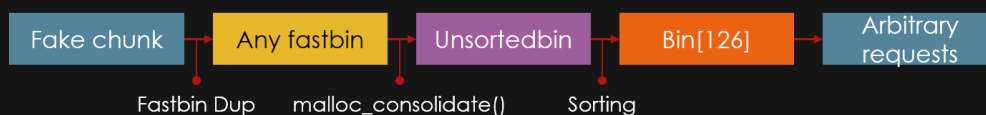
Leverage a heap bug to link a fake chunk into a fastbin, the fake chunk consists of 2 size fields: one belongs to the fake chunk itself and the other belongs to the succeeding chunk's size field. However, the succeeding chunk's size field is placed 0x10 bytes before the fake chunk's size field. The fake chunk wraps around the VA space with a size field of 0xfffffffffff1 and the succeeding chunk's size is set to 0x11 (a so-called fencepost chunk). This is the smallest memory footprint a fake chunk can assume whilst satisfying fastbin next size checks and avoiding consolidation attempts.



Once the fake chunk is linked into a fastbin it is consolidated into the unsortedbin via `malloc_consolidate()`. `malloc_consolidate()` cannot be triggered via `malloc()` because this results in the fake chunk being sorted which triggers an `abort()` call when it fails a size sanity check. Instead the fake chunk is sorted by freeing a chunk that exceeds the `FASTBIN_CONSOLIDATION_THRESHOLD` (0x10000 by default), this can be achieved by freeing a normal chunk that borders the top chunk because `_int_free()` considers the entire consolidated space to be the size of the freed chunk.

Modify the fake chunk size so that it can be sorted into the largest largebin (`bin[126]`), `malloc` only searches this bin for very large requests. To qualify for this bin the fake chunk size must be 0x80001 or larger. Sort the fake chunk into `bin[126]` by requesting a larger chunk. If the arena's `system_mem` variable is less than 0x80000, which it will be under default conditions when this heap has not been extended, it is required to artificially increase `system_mem` by requesting a large chunk, freeing it and requesting it again.

Now that the fake chunk is linked into the largest largebin, it is safe to return its size to 0xfffffffffff1. Note that such a large size may not be appropriate when attempting to overwrite stack variables as the fake chunk size may be larger than `av->system_mem` after the allocation. This will fail a size sanity check during subsequent allocation from the unsortedbin.



This provides a House of Force-like primitive where a large request can be made from the fake chunk that spans the gap between the fake chunk and target memory.

Further use

An alternative to using a large fake chunk that wraps around the VA space during the initial link into a fastbin is to use a fake fast chunk with trailing fencepost chunks. This requires more controlled memory but bypasses the size sanity checks in `malloc_consolidate()` as of GLIBC 2.27.

Limitations

The size vs `prev_size` check introduced in GLIBC 2.26 means a designer must manually populate the `prev_size` field of the fake fencepost chunk.

Poison Null Byte

Overview

Leverage a single null-byte overflow to create overlapping chunks without having to provide a fake `prev_size` field.

Detail

This technique focuses on a single null-byte overflow in a realistic scenario of incorrect null-termination of a string. In such cases it is unusual to be able to provide a fake `prev_size` field since the quadword before the succeeding chunk's size field is most like holding a string, which is hard to coerce into a sensible `prev_size` field without using null bytes.

The overflow must be directed at a free chunk with a size field of 0x110 or larger, when this happens the least-significant byte of the size field is cleared, scrubbing 0x10 or more bytes from the affected chunk's size from malloc's perspective. When the victim chunk is allocated again, the succeeding `prev_size` field isn't updated, this can be leveraged as follows:

Request 4 chunks, A through D: chunk A is used to overflow into chunk B, which is a 0x110 or larger sized chunk, chunk C is normal sized. Chunk D is used to avoid consolidation with the top chunk which is not vital but can make practicing the technique clearer. Free chunk B into its arena's unsortedbin and trigger the single null-byte overflow into chunk B, clearing the least-significant byte of its size field.

Request 2 chunks that will be allocated in the space left by chunk B, designated chunks B1 & B2, chunk B1 must be normal-sized. Free chunk B1, then chunk C. Chunk C is consolidated backwards with chunk B1, overlapping B2, because its `prev_size` field has not been updated since chunk B was freed. Request memory from the chunk overlapping the still-allocated chunk B2.

Further use

In GLIBC versions ≥ 2.26 the size vs `prev_size` check in the `unlink` macro/function must be satisfied when chunk B is unlinked during remaindering.

Limitations

In GLIBC versions ≥ 2.29 the size vs `prev_size` check before the `unlink` function fails when chunk C is freed because chunk B1's size field is incorrect and can't be tampered with.

House of Corrosion

Overview

The House of Corrosion leverages a small write-after-free to drop a shell against position independent binaries that don't leak any addresses.

Detail

The House of Corrosion makes use of a House of Prime primitive in conjunction with a write-after-free bug to drop a shell via file stream exploitation. The write-after-free bug in the example is of varied length, meaning that a designer may overwrite one or more bytes of free metadata as they choose. This primitive can also be coerced by lining up the same write-after-free with different fields of free metadata, or by writing to different fields of the freed object. The technique is leveraged against GLIBC version 2.27, but a different approach using the same tools is effective against GLIBC version 2.29.

Using the write-after-free bug to execute an unsortedbin attack against the `global_max_fast` variable results in a House of Prime primitive in which freeing large chunks writes their address to an arbitrary location at an offset from the heap's arena's fastbins. In the case the heap belongs to the main arena, this primitive can be used to tamper with the libc writable segment. The unsortedbin attack is made possible by overwriting the 2 least-significant bytes of an unsorted chunk's `bk` pointer with the write-after-free bug, doing so involves guessing 4 bits of libc load address entropy.

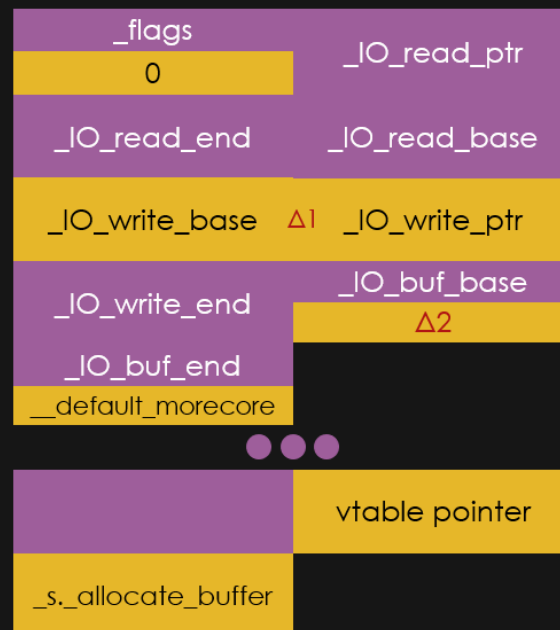
The House of Prime primitive is improved upon by combining it with the write-after-free bug to tamper with memory in a more controlled manner. Once a large chunk has been freed after tampering with the `global_max_fast` variable, the value at the target address is written into the first quadword of the free chunk's user data as a fastbin `fd` pointer. Using the write-after-free to tamper with this value then requesting the same sized chunk will write the tampered value back into its original location in memory. This allows a designer to modify the least-significant bytes of an address in the libc writable segment or replace a value entirely.

One further adjustment can be made to provide a primitive which can transplant values between writable memory locations. Changing the size of a chunk between freeing and allocating it allows a value to be read onto the heap from one address, then written to a second address after being changed. This requires a designer to emulate a double-free bug using their write-after-free, which is achieved by requesting 2 nearby chunks, freeing them, then modifying the least-significant byte of the chunk's `fd` that points to the other chunk to point back to itself instead. When this victim chunk is allocated, a pointer to it remains in the fastbin slot overlapping the transplant destination. Now the victim chunk size can be changed via a write-after-free aligned with its size field, then it is freed again to copy the transplant source data into its `fd` on the heap. At this point the designer can modify the data with the write-after-free. Lastly, the victim chunk size is changed again, and the chunk allocated, writing the target data to its destination fastbin slot.

To ensure the above primitive is successful a designer must write "safety" values to the heap where the fastbin next size checks are applied against the victim chunk. This can be done by requesting large chunks to write the top chunk size field into the appropriate location beforehand.

These primitives are combined into a file stream exploit by tampering with various `stderr` fields then triggering a failed assert. The libio vtable integrity check is bypassed by modifying the `stderr` vtable pointer such that a function that uses a function pointer is called when the assert fails. The location

of this function pointer is overwritten with the address of a call rax gadget, at a point when the rax register contains a designer-controlled offset into the libc DSO.



$$\Delta 1 \quad _IO_write_ptr - _IO_write_base > _IO_buf_end - _IO_buf_base$$

$$\Delta 2 \quad _IO_buf_end - _IO_buf_base == \text{call rax gadget}$$

Further use

The House of Corrosion can be leveraged against GLIBC version 2.29 by disabling the libio vtable integrity check entirely. This requires using the House of Corrosion primitives to tamper with the libc linkmap in such a way that the check interprets the libc DSO as being in a different linker namespace.

Limitations

The House of Corrosion uses gadgets in the libc DSO, therefore a designer must develop their exploit on a GLIBC build-specific basis.

Tcache Dup

Overview

Leverage a double-free bug to coerce malloc into returning the same chunk twice, without freeing it in between. This technique is typically capitalised upon by corrupting tcache metadata to link a fake chunk into a tcachebin. This fake chunk can be allocated, then program functionality could be used to read from or write to an arbitrary memory location.

Detail

The Tcache Dup technique operates in a similar manner to the Fastbin Dup, the primary difference being that in GLIBC versions < 2.29 there is no tcache double-free mitigation. The Tcache Dup is a very powerful primitive because there is no chunk size integrity check on allocations from a tcachebin, making it very easy to overlap a fake tcache chunk with any memory address.

Further use

In GLIBC version 2.29 a tcache double-free check was introduced: when a chunk is linked into a tcachebin, the address of that thread's tcache is written into the slot usually reserved for a free chunk's bk pointer, which is relabelled as a "key" field. When chunks are freed their key field is checked and if it matches the address of the tcache then the appropriate tcachebin is searched for the freed chunk. If the chunk is found to be already in the tcache then abort() is called.

This check can be bypassed by filling the target tcachebin to free a victim chunk into the same sized fastbin, emptying the tcachebin then freeing the victim chunk a 2nd time. Next, the victim chunk is allocated from the tcachebin at which point a designer can tamper with its fastbin fd pointer. When the victim chunk is allocated from its fastbin, the remaining chunks in the same fastbin are dumped into the tcache, including the fake chunk, tcache dumping does not include a double-free check. Note that the fake chunk's fd must be null for this to succeed.

Since the tcache itself resides on the heap it can be subject to corruption after a heap leak.

Appendix A: Quick Reference

Pwndbg

Arenas

Show information on **all arenas**:

```
pwndbg> arenas
```

Show information on **a specific arena** (defaults to main_arena):

```
pwndbg> arena [arena address]
```

Bins

Show information on **all bins** within an arena (defaults to main_arena and current thread):

```
pwndbg> bins [arena address] [tcache address]
```

Show an arena's **fastbins** contents (defaults to main_arena):

```
pwndbg> fastbins [arena address]
```

Show an arena's **smallbins** contents (defaults to main_arena):

```
pwndbg> smallbins [arena address]
```

Show an arena's **largebins** contents (defaults to main_arena):

```
pwndbg> largebins [arena address]
```

Show an arena's **unsortedbin** contents (defaults to main_arena):

```
pwndbg> unsortedbin [arena address]
```

Show a thread's **tcachebins** contents (defaults to the current thread):

```
pwndbg> tcachebins [tcache address]
```

Chunks

Show information about **chunks on a heap** (defaults to the main_arena heap):

```
pwndbg> heap [heap address]
```

Show information about an arena's **top chunk** (defaults to the main_arena):

```
pwndbg> top_chunk [arena address]
```

Show information about **a single chunk**:

```
pwndbg> malloc_chunk [chunk address]
```

Visualize a heap (defaults to the main_arena heap):

```
pwndbg> vis_heap_chunks [count] [heap address]
```

Miscellaneous

Show information on a **thread cache** (defaults to the current thread):

```
pwndbg> tcache [tcache address]
```

Show the **mp_struct** members:

```
pwndbg> mp
```

Pwntools

Where **elf** is an ELF object representing the binary, **libc** is an ELF object representing GLIBC and **io** is the process object.

Symbols

To access the “main” symbol of the binary:

```
elf.sym.main
```

To access the “system” symbol of GLIBC:

```
libc.sym.system
```

Packing

Pack a 64-bit value into a string:

```
p64(libc.sym.main_arena)
```

Pack a 32-bit value into a string:

```
p32(0xdeadbeef)
```

Pack an 8-bit value into a string:

```
p8(0)
```

Unpack an 8-character string into an integer:

```
u64("\xef\xbe\xad\xde\xff\x7f\x00\x00)
```

Interacting

To interact with the binary manually:

```
io.interactive()
```

One-Gadget

Search for & print any one-gadgets in the GLIBC binary that <target program> was linked against:

```
$ one_gadget $(ldd <target program> | grep libc.so | cut -d' ' -f3)
```