

Total Revenue
\$590,85

Total Transaksi
198

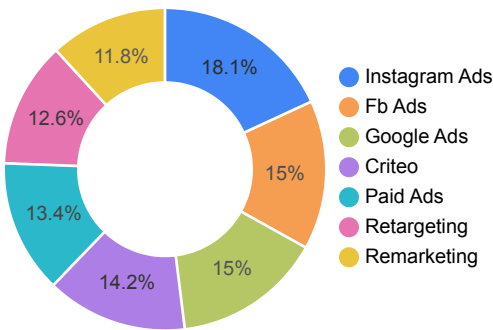
DATA SALES PT. TUMBUH BERSAMA

JAN - DEC

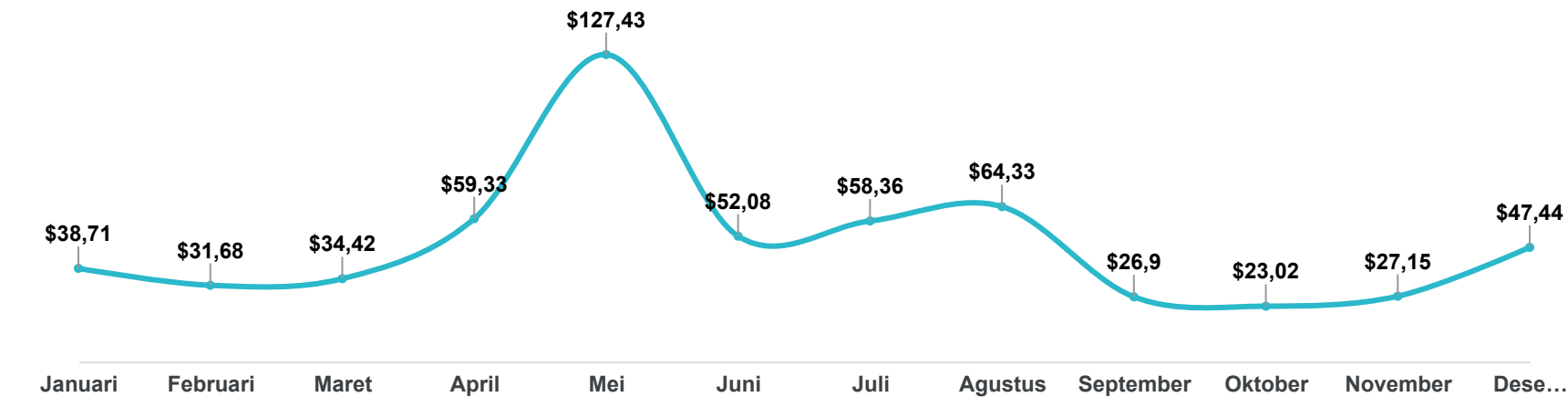
Download

InvoiceDate ▾

%Source Penjualan



Total Penjualan

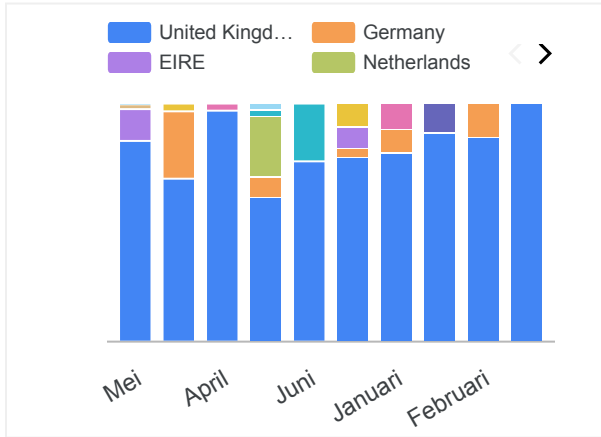


	Source	Revenue ▾
1.	Instagram Ads	\$129,3
2.	Fb Ads	\$93,68
3.	Criteo	\$79,56
4.	Google Ads	\$76,14
5.	Paid Ads	\$73,68

1 - 5 / 7 < >

	Country	Total Transaksi	Revenue ▾	AVG Of Revenue	MAX Revenue	MIN Revenue
1.	United Kingdom	173	\$478,61	\$2,77	\$12,75	\$0,12
2.	Germany	7	\$33,17	\$4,74	\$18	\$0,42
3.	EIRE	3	\$24,95	\$8,32	\$16,95	\$3,75
4.	Netherlands	1	\$15	\$15	\$15	\$15
5.	Spain	2	\$14,24	\$7,12	\$12,75	\$1,49

1 - 5 / 13 < >



	Country	Revenue ▾
1.	United Kingdom	\$478,61
2.	Germany	\$33,17
3.	EIRE	\$24,95
4.	Netherlands	\$15
5.	Spain	\$14,24

1 - 13 / 13 < >