

# Injury Overview & Patterns

Overview

Performance

Outcome

Total Injuries

15.00K

Female 9,828.00 Male 5,172.00

Avg Recovery(Days)

49

Female 48 Male 50

Treatment Cost

€ 27.70M

Female 17,879,754 Male 9,822,367

Cost per Injury

1.85K

Female 1,819 Male 1,899

Fully Recovered

11.98K

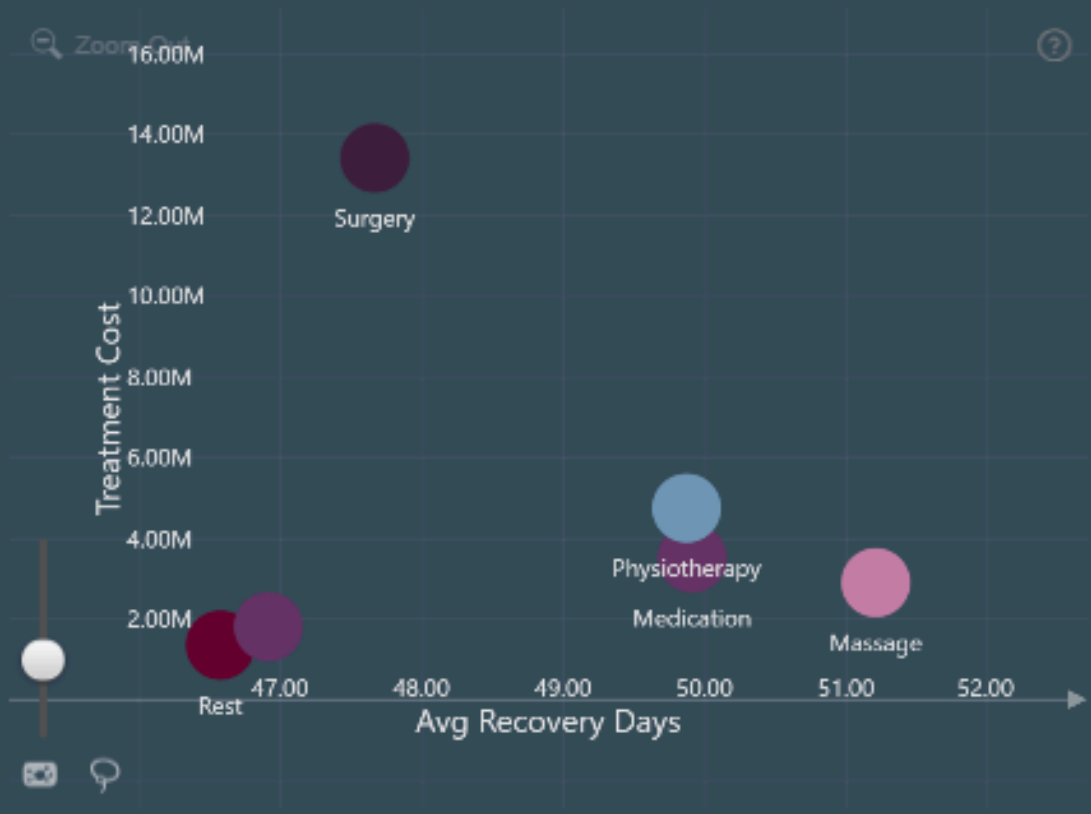
Female 7,855 Male 4,127

SEE INFO

RESET

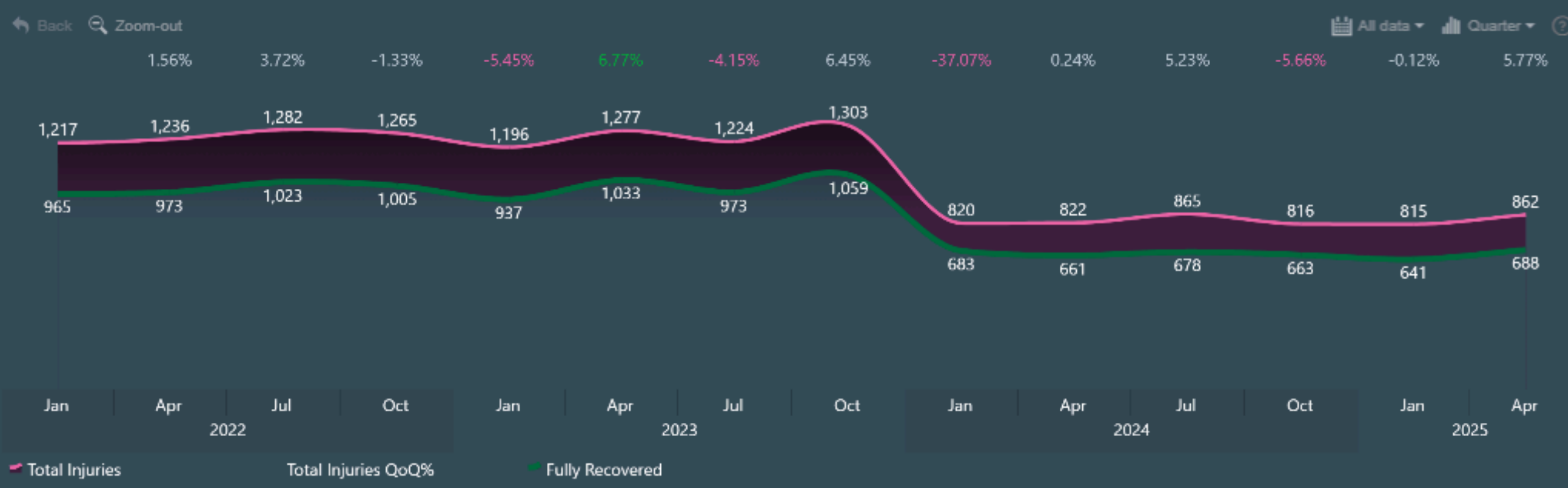
This shows the Treatment Cost vs Recovery Duration

By Treatment Method → Injury Type → Cause → Surface



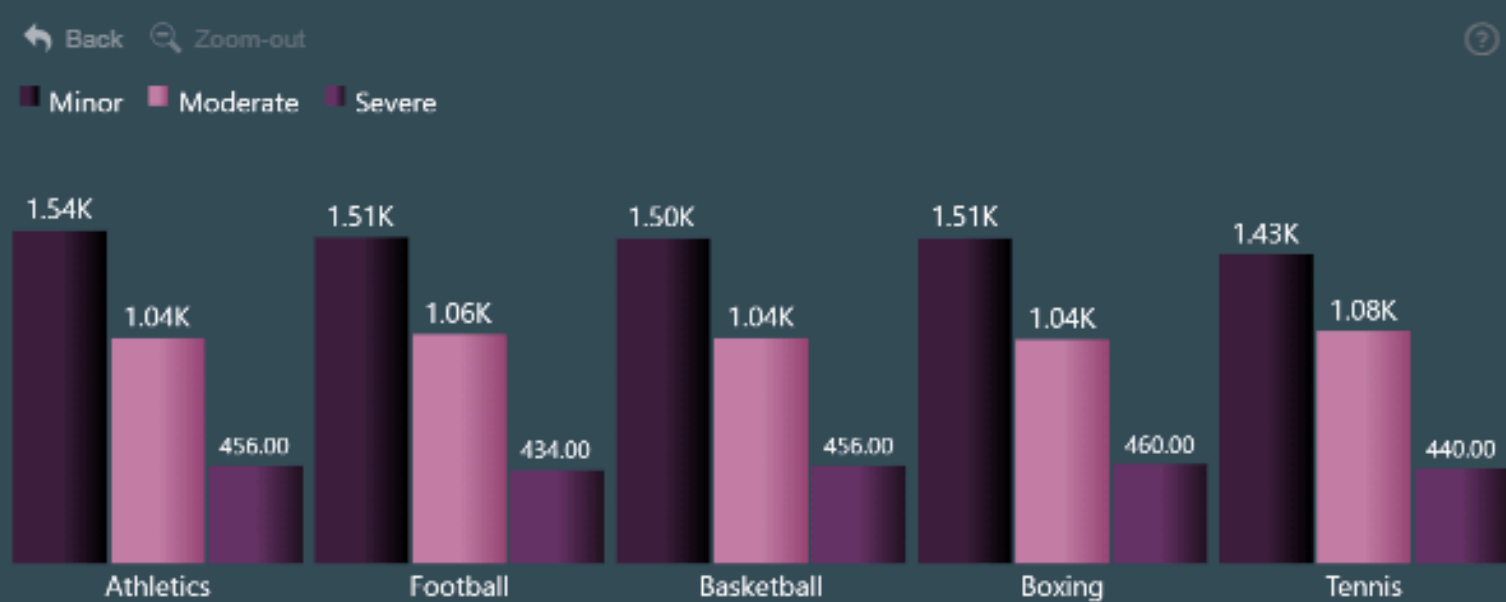
This shows the Injury & Recovery Trends Over Time

Total injuries vs Fully recovered (Quarter → Month)



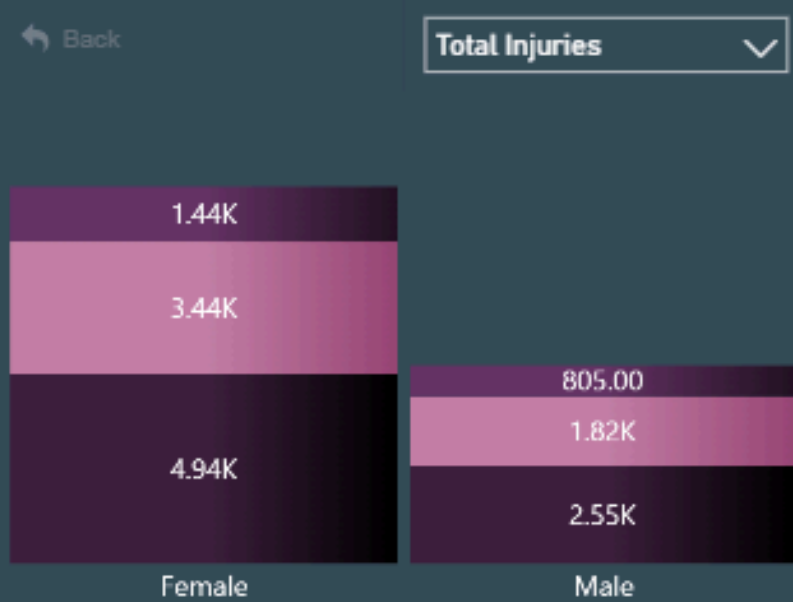
This shows Injury Metrics by Sport

Drill into Event Type → Event Name



This shows Injury Severity by Demographics

Gender → Age group



This shows Injury Type Breakdown

Top body part, cause, treatment, and sport

InjuryType	Count	Days	Body Part	Cause	Treatment	Sport
Fracture	2,043	51	Shoulder	Non-contact	Rest	Football
Muscle Strain	1,486	49	Calf	Overuse	Medication	Basketball
Tendon Injury	1,049	44	Foot	Non-contact	Massage	Athletics
Concussion	1,001	49	Head	Fall	Medication	Football
Back Strain	999	51	Back	Overuse	Medication	Tennis
Knee Injury	987	46	Knee	Fall	Medication	Basketball
Ankle Sprain	979	49	Ankle	Fall	Medication	Basketball
Total	15,000	49	Knee	Fall	Medication	Athletics

# Player Risk & Performance Factors

Overview

Performance

Outcome

Total Injuries

15.00K

Female 9,828.00

Male 5,172.00

Avg Recovery(Days)

49

Female 48

Male 50

Avg Mins Played

1.35K

Female 1,355.69

Male 1,350.92

Cost per Injury

1.85K

Female 1,356

Male 1,351

High Risk Players

2.04K

Female 1,301

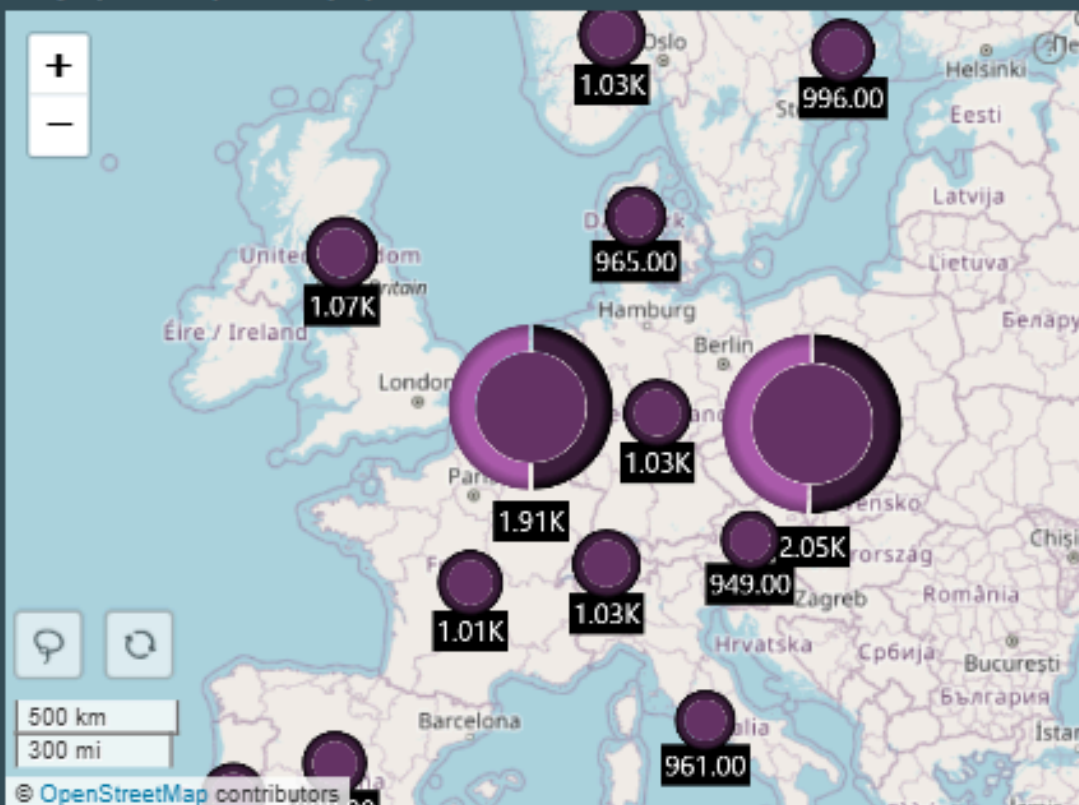
Male 738

SEE INFO

RESET

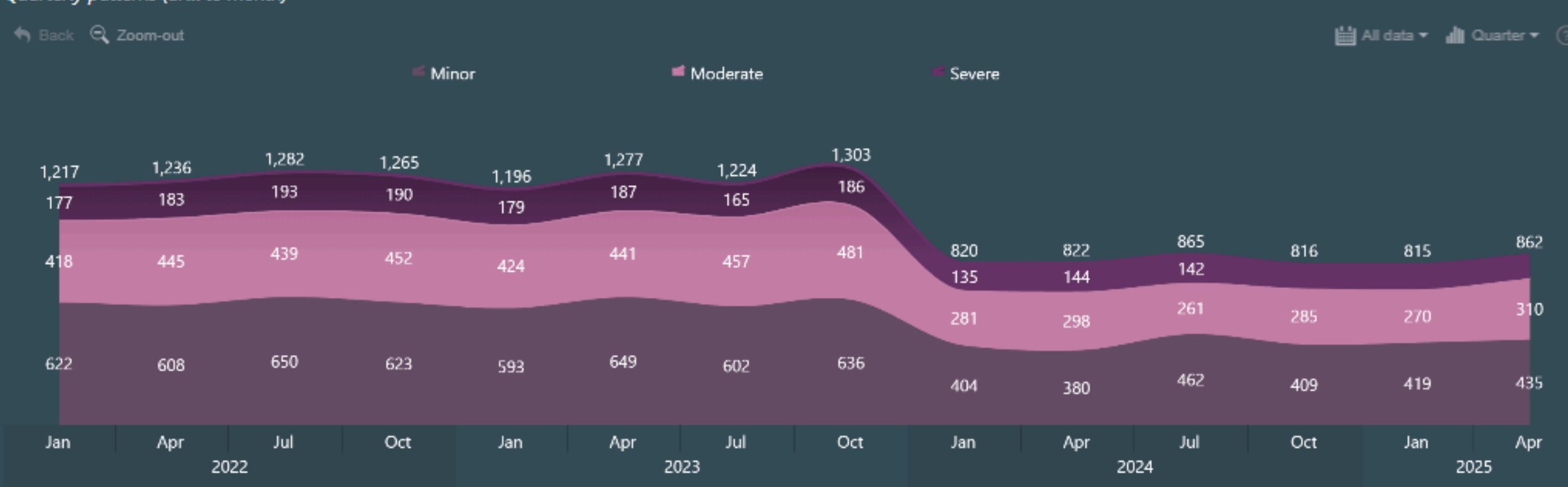
## Injury Distribution by Country

Geographic hotspots of injury cases



## Injury Trends by Severity

Quarterly patterns (drill to month)

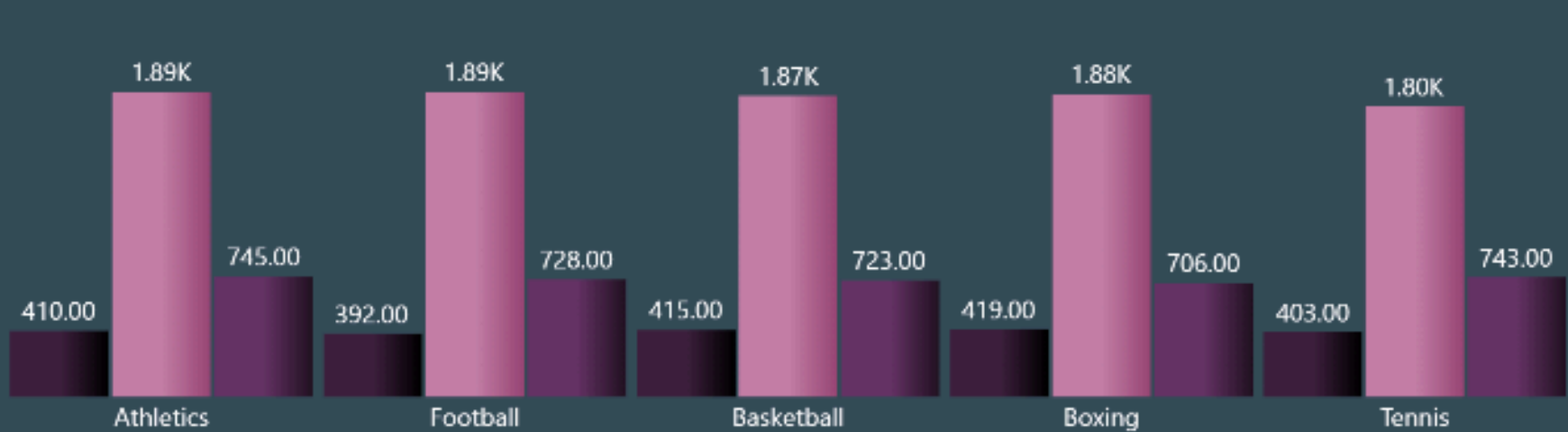


## Injury Pathway Analysis

Sport → Injury Type → Body Part → Treatment → Outcome

Back Zoom-out

High Risk 90+ Low Risk ≤30 Medium Risk 31-90



## Recurrent Injuries by Age Group

Age → Cause (legend = recurrence)

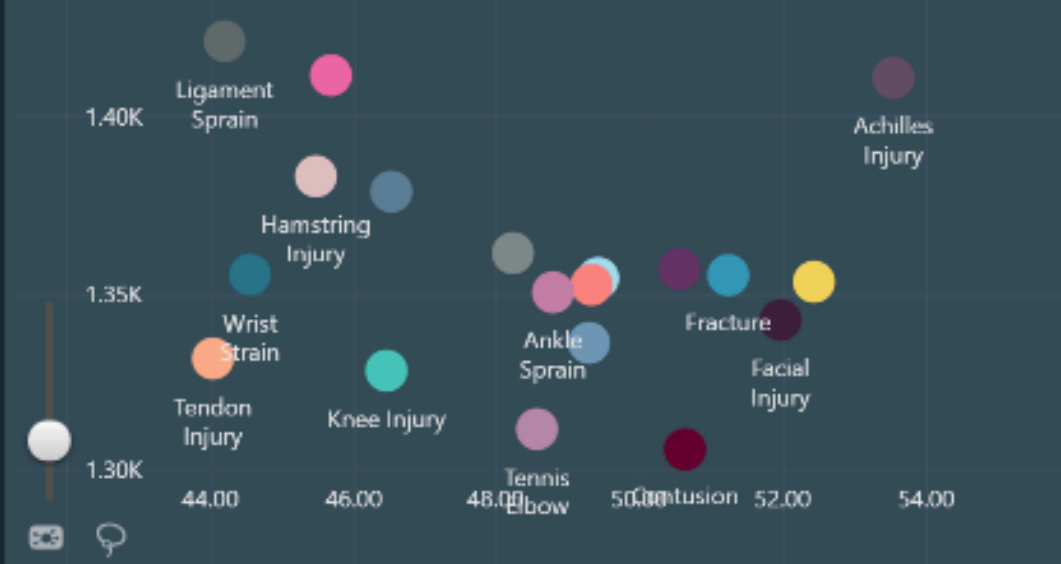
Back Zoom-out



## Workload vs Recovery

Avg minutes last 30 days → Injury Type → Cause → Surface

Zoom Out

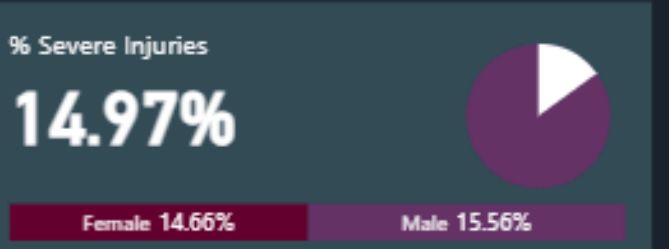



# Outcomes & Effectiveness

Overview

Performance

Outcome

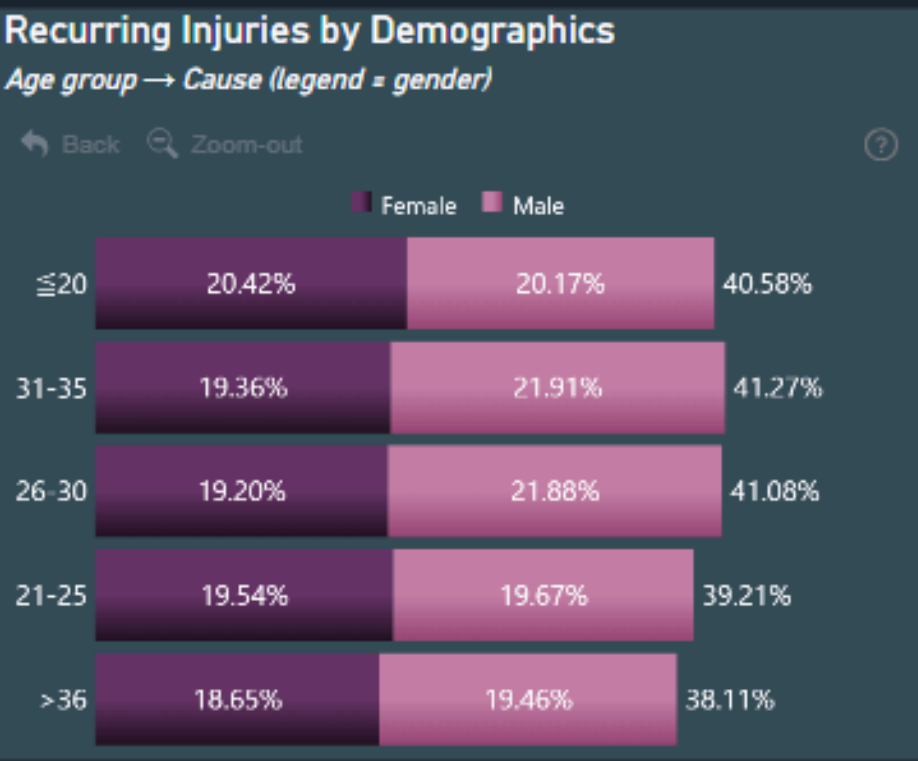
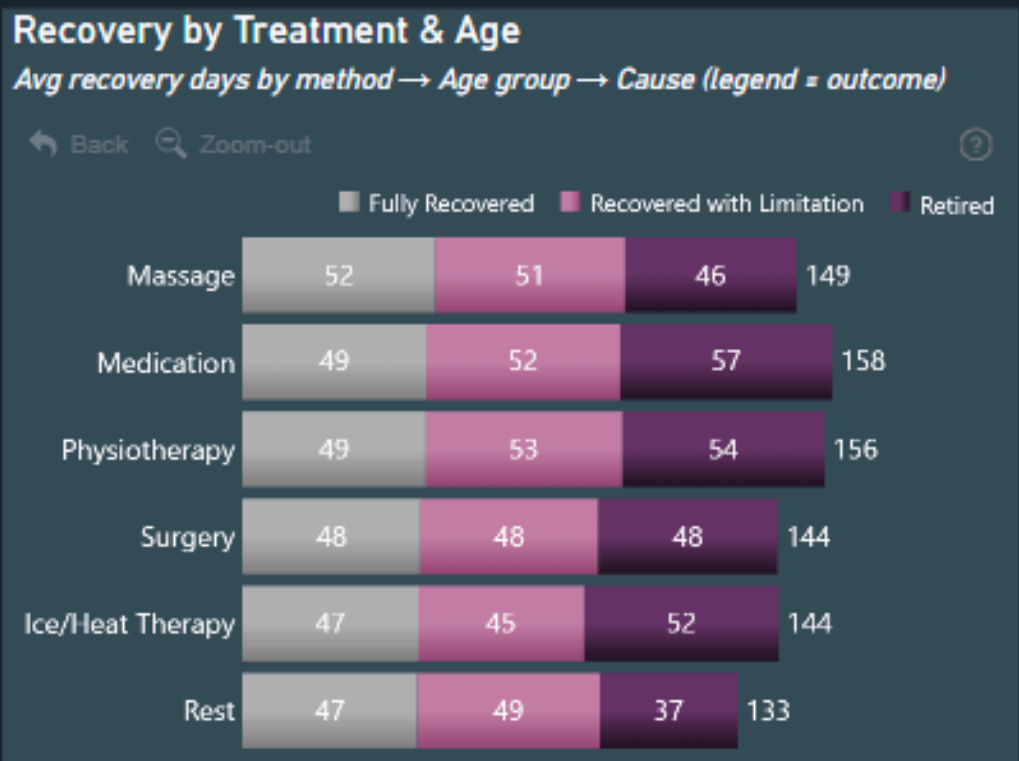
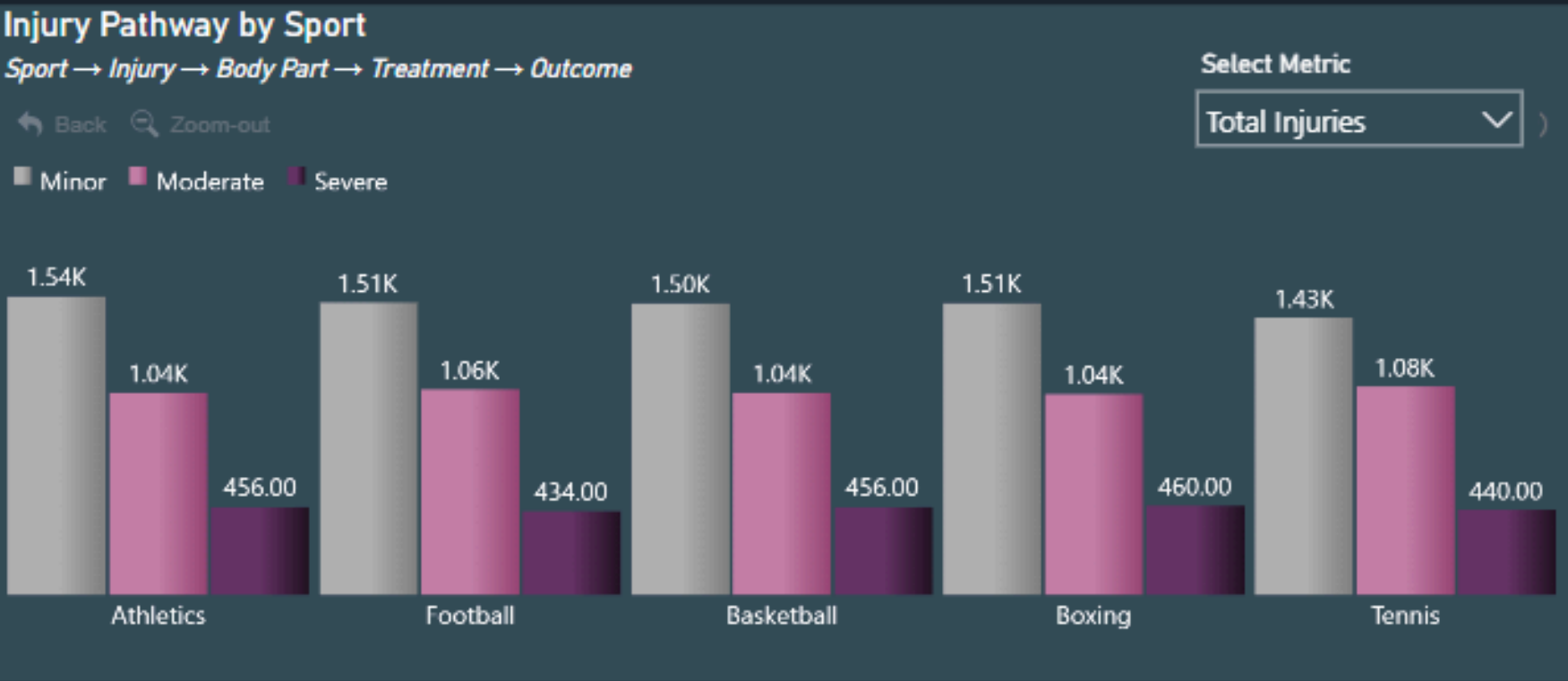
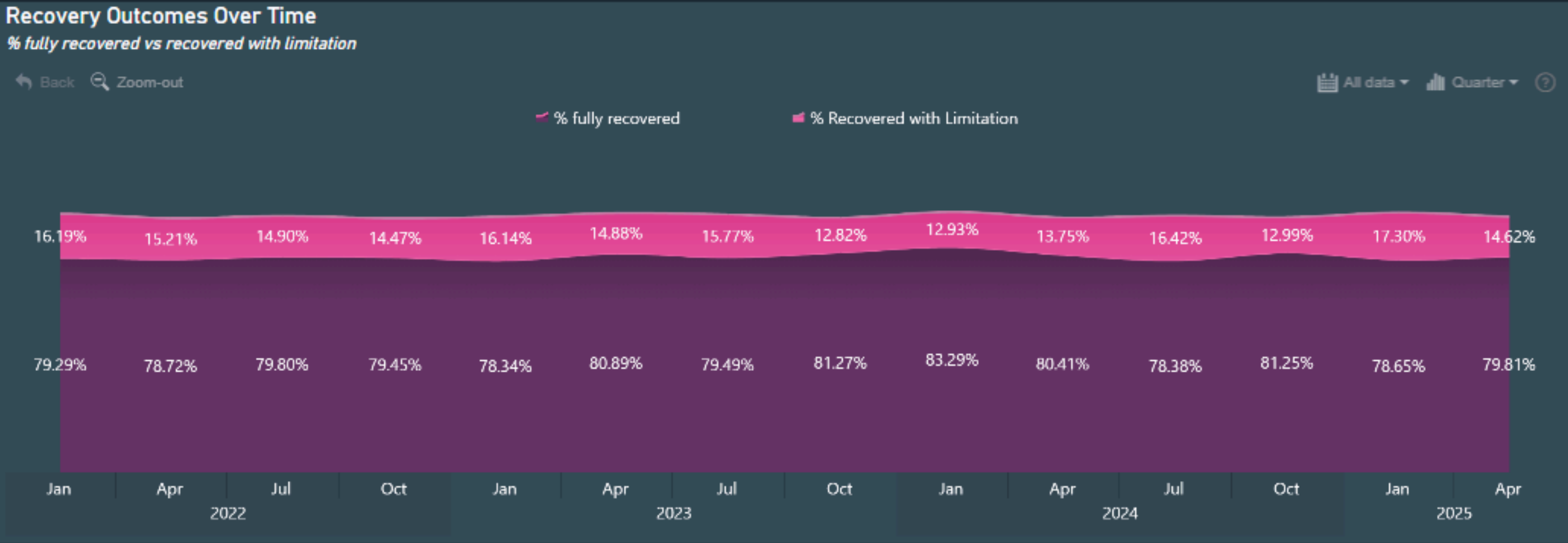
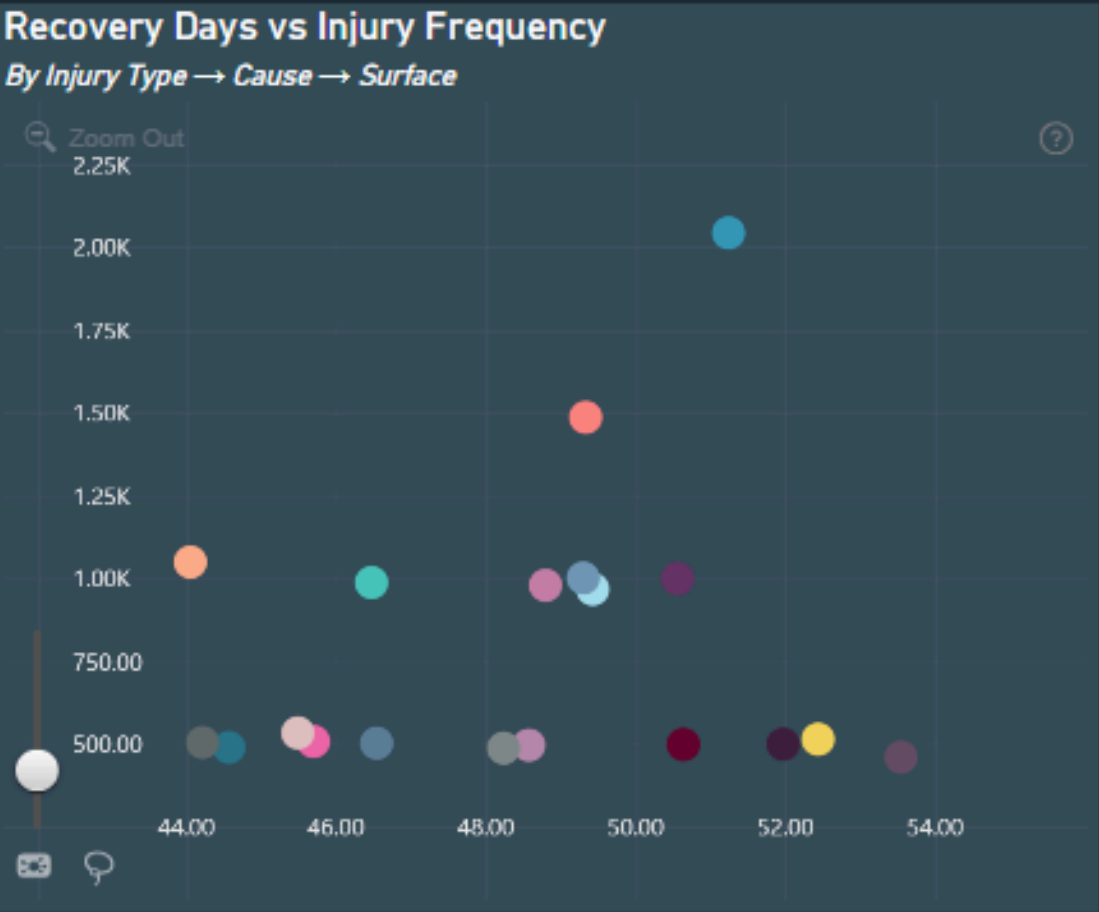


SEE INFO

RESET

≡

📄





PLAYER OVERVIEW AND BREAKDOWN														
This shows insights into each player														
PlayerName	Gender	Age	Trainer Name	Total Injuries	Mins Played	Treatment Cost	Treatment	Injury Cause	Sport	% Reoccurring	Avg Recovery Days	% Severe Injuries	Player Risk	Cost per Injury
Catherine Peron	Female	26	Mandy Greenwood	2	2,591.00	€ 12,212.60	Medication	Contact, Fall	Basketball		101	50.00%	Low Risk ≤30	6,106.30
Graziano Frescobaldi	Male	31	Saverio Venier	2	4,688.00	€ 104.67	Ice/Heat Therapy	Contact, Fall	Basketball		4		Low Risk ≤30	52.34
Guy Maury	Female	29	Dott. Dionigi Montecchi	2	3,259.00	€ 729.26	Ice/Heat Therapy, Massage	Fall	Basketball		21		Low Risk ≤30	364.63
Justin Turner	Male	25	Lodovico Turchetta	2	1,536.00	€ 1,417.48	Ice/Heat Therapy, Medication	Fall	Basketball		27		Medium Risk 31-90	708.74
Lauren Lewis	Male	19	Svea Wulff	2	2,800.00	€ 1,493.36	Ice/Heat Therapy, Medication	Overuse	Basketball		49		Medium Risk 31-90	746.68
Vincent Matthews	Male	21	Ms Caroline Cunningham	2	2,858.00	€ 1,243.98	Rest	Overuse, Fall	Basketball		28		Medium Risk 31-90	621.99
a Wagner	Female	30	Catharina Sorgatz	1	413.00	€ 86.99	Ice/Heat Therapy	Fall	Basketball		10		Low Risk ≤30	86.99
Aarón Gisbert-Campo	Male	18	Maritta Eberhardt-Stumpf	1	2,170.00	€ 3,664.77	Surgery	Non-contact	Basketball		51		Medium Risk 31-90	3,664.77
Aaron Reynolds	Female	40	Blanca Barrios Almazán	1	1,840.00	€ 491.89	Medication	Contact	Basketball		44		Medium Risk 31-90	491.89
Abdul James	Male	22	Francis Douglas	1	2,331.00	€ 4,631.75	Surgery	Fall	Basketball		51		Medium Risk 31-90	4,631.75
Abdul Russell	Female	40	William Antoine du Carre	1	811.00	€ 4,510.45	Surgery	Fall	Basketball		23		Low Risk ≤30	4,510.45
Abdullah Kāster	Male	34	Henri Rousseau	1	2,041.00	€ 7,449.89	Massage	Overuse	Basketball		335	100.00%	High Risk 90+	7,449.89
Abdullah Matthäi	Male	34	Dr Kevin Cook	1	1,909.00	€ 225.72	Medication	Contact	Basketball		11		Low Risk ≤30	225.72
Abel Clemente-Ochoa	Female	36	Toni Migliaccio	1	2,155.00	€ 408.48	Physiotherapy	Fall	Basketball		2		Low Risk ≤30	408.48
Abigail Collins	Male	23	Mrs Samantha Banks	1	1,892.00	€ 350.76	Physiotherapy	Overuse	Basketball		7		Low Risk ≤30	350.76
Abigail Díaz Miró	Female	23	Frank Freeman	1	515.00	€ 2,387.35	Massage	Non-contact	Basketball		129	100.00%	High Risk 90+	2,387.35
Abigail Martin	Male	32	Katja Juncken-Adolph	1	1,113.00	€ 41.46	Ice/Heat Therapy	Fall	Basketball		13		Low Risk ≤30	41.46
Abraham Boada García	Female	40	Katrin Ladeck	1	50.00	€ 3,973.47	Surgery	Contact	Basketball		52		Medium Risk 31-90	3,973.47





Go Back

# BODY PART OVERVIEW

Showing the total injuries, % to total, most effective treatment and most affected sport for each body part

Filter By:

Season

All

EventType

All

InjuryCause

All

CompetitionLevel

All

EventType

All

Age Group

All

Gender

All

IsRecurrentInjury

All

