



# User Guide For Contribution Dashboard

# Document History

Paper copies are valid only on the day they are printed. Contact the author if you are in any doubt about the accuracy of this document.

---

## Revision History

Revision Number	Revision Date	Summary of Changes	Author
1.0.0	30-Dec-2017	Creation of Document	Jace Er
1.0.1	04-Jan-2017	Revision of Flow Diagram, Change of Screenshot	Jace Er

---

## Reference Documents

Please see the following documents for more information.

Reference	Summary
NIL	NIL

---

## Distribution List

This document has been distributed to the following.

Name	Company	Action
GBX Management Team		
Contribution Dashboard Customer Service Team		
GBX Admin Team		
Rock Token Investors		To upload to website

# Contents

1	Manual Overview .....	4
1.1	Target Audience .....	4
1.2	Learning Objectives.....	4
1.3	Roles.....	4
1.4	Glossary.....	4
2	How to Purchase Rock Token.....	5
3	Registration and Login .....	6
3.1	Registration.....	6
3.2	Login.....	9
4	KYC Submission .....	10
5	Contribute to Rock Token .....	14

# 1 Manual Overview

This user manual provides a step by step guide to facilitate you, GBX Investors, in purchasing Rock Token. It walks you through the process of registering an account, getting your identity verified and how to contribute to Rock Token.

## 1.1 Target Audience

Intend Target Audience of this manual mainly focus on the GBX Investors who are interested in purchasing rock token.

## 1.2 Learning Objectives

Upon reading this manual, users will be able to:

- a. Register and Login
- b. Identity Verification
- c. Contribution [How to purchase rock token]
- d. Status of Token

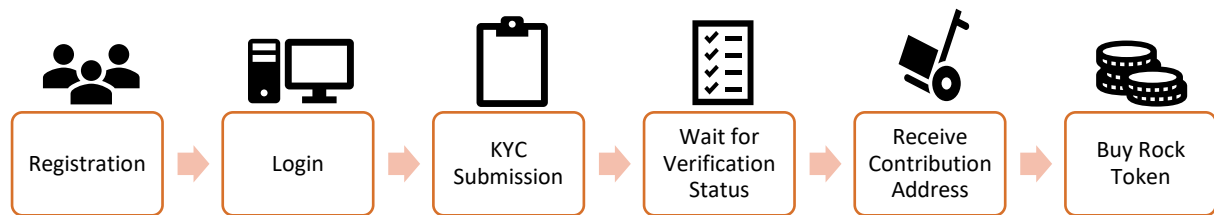
## 1.3 Roles

Name	Summary
Investors	Investors who are interested in purchasing rock token

## 1.4 Glossary

Glossary	Definition
KYC – Know Your Customer	KYC Verification is the process where your identity is being verified for contribution.
Contribution Address	The address where you transfer your Ethereum to purchase rock token.
Customer Service	GBX Contribution Dashboard Customer Service Support who will serve all your queries.

## 2 How to Purchase Rock Token



To purchase rock token, you need to get yourself an account in GBX Contribution Dashboard.

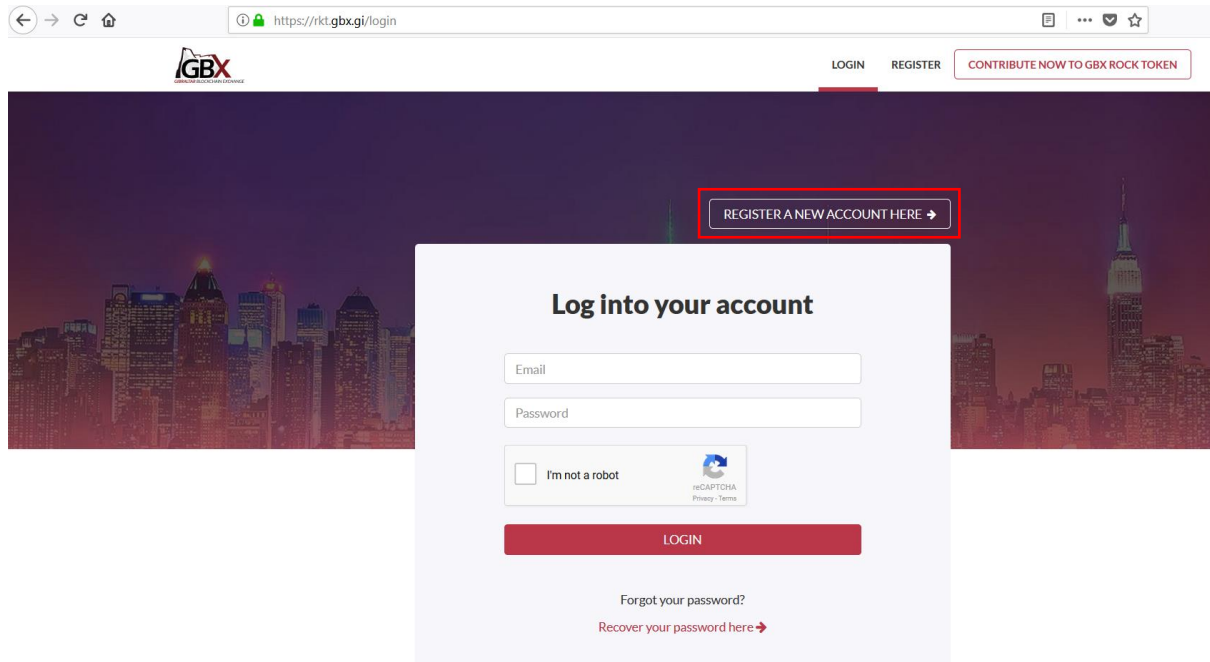
Once you get an account, you will be able to login and submit your KYC details. Your details will be verified by our GBX Customer Service Support and you will be able to know your verification status shortly.

Hours before the start of the sales, you will receive your unique Contribution Address. With the contribution address, you are now able to purchase rock token.

## 3 Registration and Login

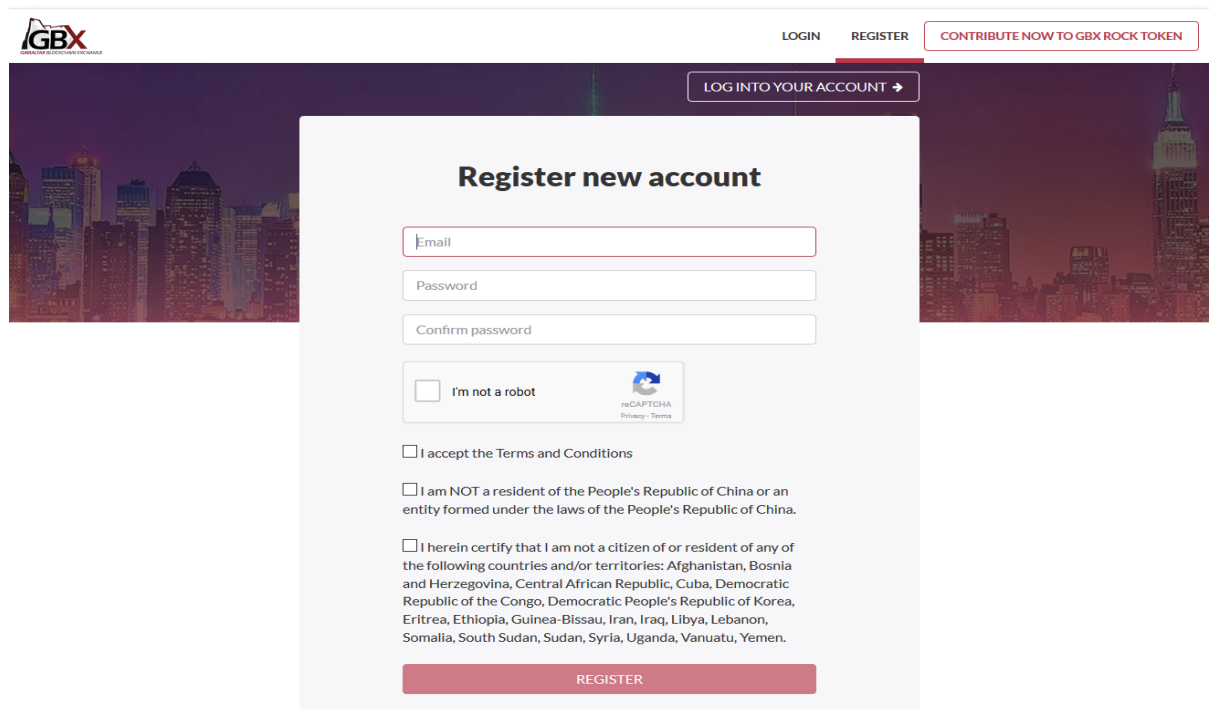
In this section, a step by step guide you to get yourself register with an account.

### 3.1 Registration



The screenshot shows the GBX login page at <https://rkt.gbx.gi/login>. The page features a dark background with a city skyline. A white modal box is centered on the page with the title "Log into your account". Inside the modal, there are input fields for "Email" and "Password", a checkbox for "I'm not a robot" with a reCAPTCHA logo, and a red "LOGIN" button. Below the button is a link for "Forgot your password?" with the text "Recover your password here" and a right-pointing arrow. In the top right corner of the page, there is a red button labeled "REGISTER A NEW ACCOUNT HERE" with a right-pointing arrow, which is highlighted with a red rectangle.

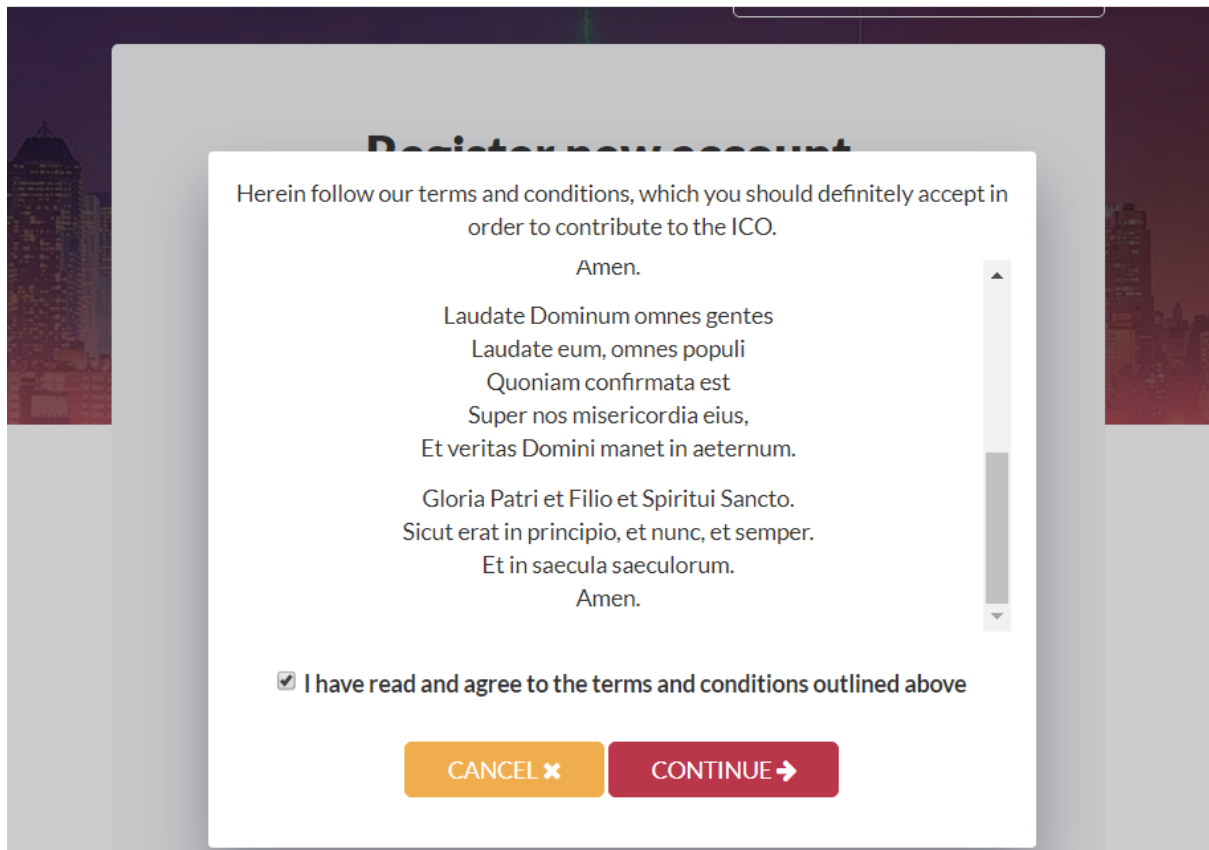
1. Launch Brower and access the GBX Contribution Link  
url: <https://rkt.gbx.gi/login>
2. Click "Register new account here"



The screenshot shows the GBX registration page at <https://rkt.gbx.gi/login>. The page features a dark background with a city skyline. A white modal box is centered on the page with the title "Register new account". Inside the modal, there are input fields for "Email", "Password", and "Confirm password", a checkbox for "I'm not a robot" with a reCAPTCHA logo, and a red "REGISTER" button. Below the button, there are three checkboxes with their respective terms and conditions: "I accept the Terms and Conditions", "I am NOT a resident of the People's Republic of China or an entity formed under the laws of the People's Republic of China.", and "I herein certify that I am not a citizen of or resident of any of the following countries and/or territories: Afghanistan, Bosnia and Herzegovina, Central African Republic, Cuba, Democratic Republic of the Congo, Democratic People's Republic of Korea, Eritrea, Ethiopia, Guinea-Bissau, Iran, Iraq, Libya, Lebanon, Somalia, South Sudan, Sudan, Syria, Uganda, Vanuatu, Yemen."

3. Enter the following information:


- a. Email
- b. Password – At least 8 characters with 1 uppercase, 1 lowercase & 1 special character
- c. Confirm Password
- d. ReCAPTCHA



4. Check ☐ I accept the Terms and Conditions , a pop up screen for terms and condition will appear. Please read through and click “Continue” to proceed.

## Register new account

✓
I'm not a robot


  
reCAPTCHA  
Privacy - Terms

☒ I accept the Terms and Conditions

☒ I am NOT a resident of the People's Republic of China or an entity formed under the laws of the People's Republic of China.

☒ I herein certify that I am not a citizen of or resident of any of the following countries and/or territories: Afghanistan, Bosnia and Herzegovina, Central African Republic, Cuba, Democratic Republic of the Congo, Democratic People's Republic of Korea, Eritrea, Ethiopia, Guinea-Bissau, Iran, Iraq, Libya, Lebanon, Somalia, South Sudan, Sudan, Syria, Uganda, Vanuatu, Yemen.

REGISTER

5. Click “Register” to continue. A confirmation mail will be sent to your account.

◀ Back to list
📄 Download
✕ Delete
🔗 Source

### Email Confirmation

👤 From: GBX DEV

🕒 Date: 30-12-2017 03:12:00

Hello,

Thank you for joining GBX! To finish signing up, please click on this

**Confirm Email Address**

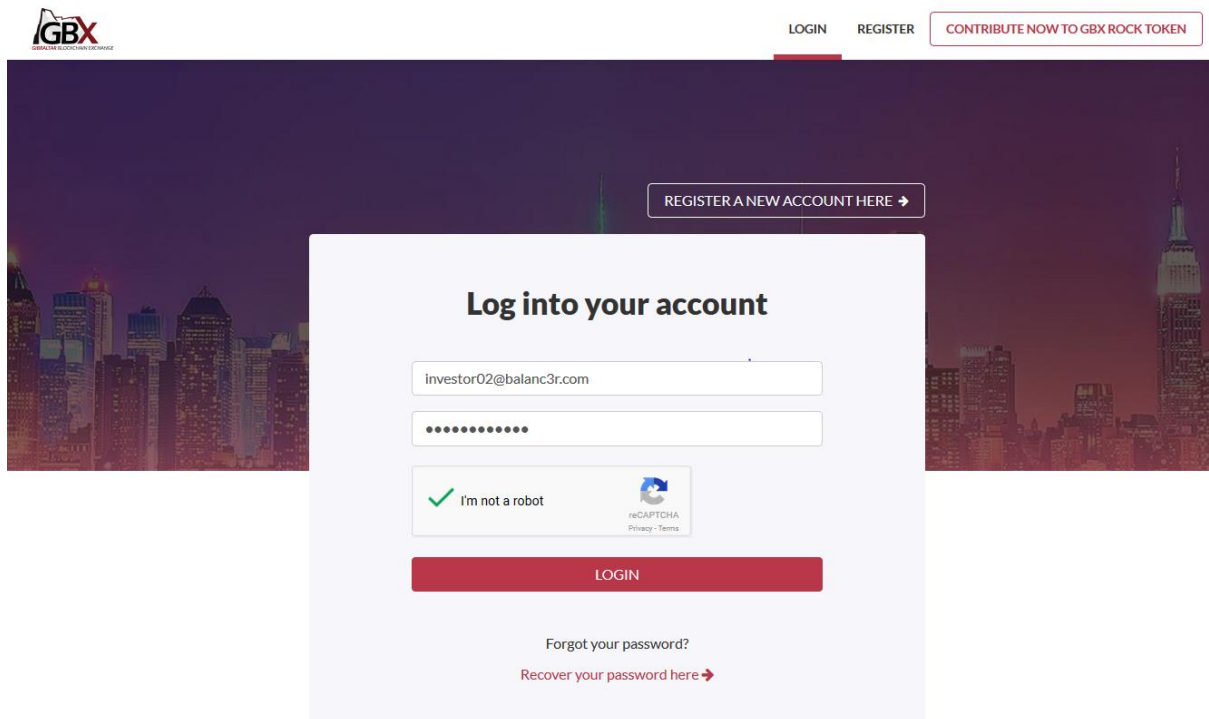
If you have trouble opening it in your browser, please copy and paste the link below: [http://ico.c64f.com/confirm?code=2gQPErj9Mzkg7-1-GGTztjV-MBfU9eqkLtgtUUz71CJWwqxhP7\\_NRfG-ho6lleLFCK\\_o](http://ico.c64f.com/confirm?code=2gQPErj9Mzkg7-1-GGTztjV-MBfU9eqkLtgtUUz71CJWwqxhP7_NRfG-ho6lleLFCK_o)

Thank you,  
The GBX Team

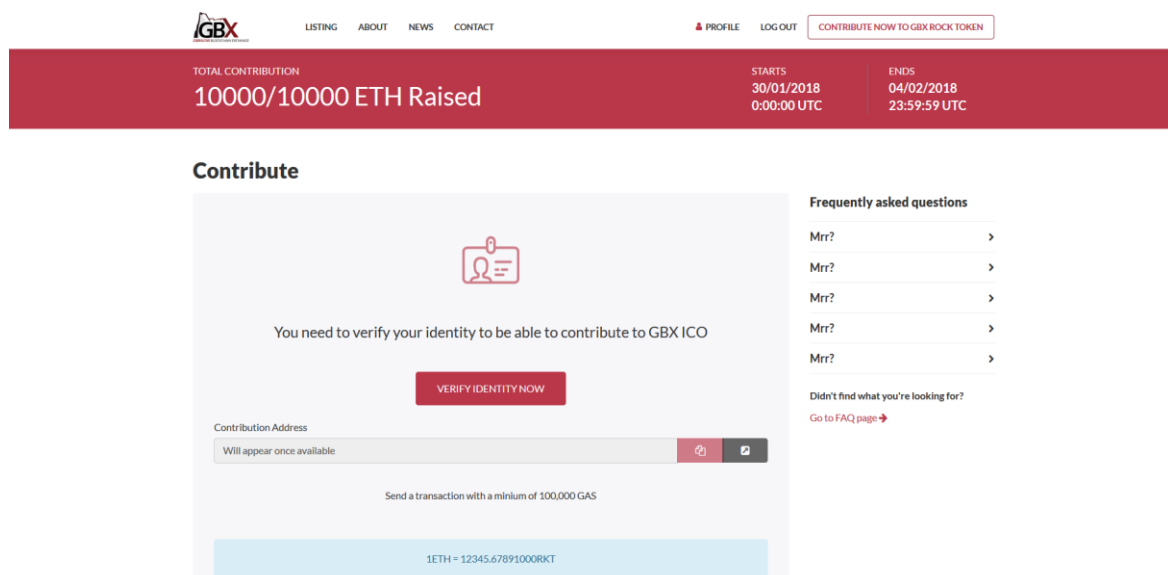
6. Click “Confirm Email Address” to get your email account activated. You will also be re-directed to the login page.



## 3.2 Login




1. To login, navigate to the following url:  
url: <https://rkt.gbx.gi/login>
2. Enter your login username and password.
  - a. Username – your email address
  - b. Password
  - c. ReCAPTCHA
3. Click Login, you will successfully navigate to the dashboard.



## 4 KYC Submission

To purchase Rock Token, your identity must be verified.

### Contribute



You need to verify your identity to be able to contribute to GBX ICO

**VERIFY IDENTITY NOW**

Contribution Address

Will appear once available

1. From the home page after login, click “Verify Identity Now”.

### Identity Verification

Verify your identity to be able to participate in the GBX ICO

First Name

First name

Last Name

Surname / Family Name

Gender

Date of birth

Date of birth

Nationality

Country of residence

Home address

Home address

Identity document type

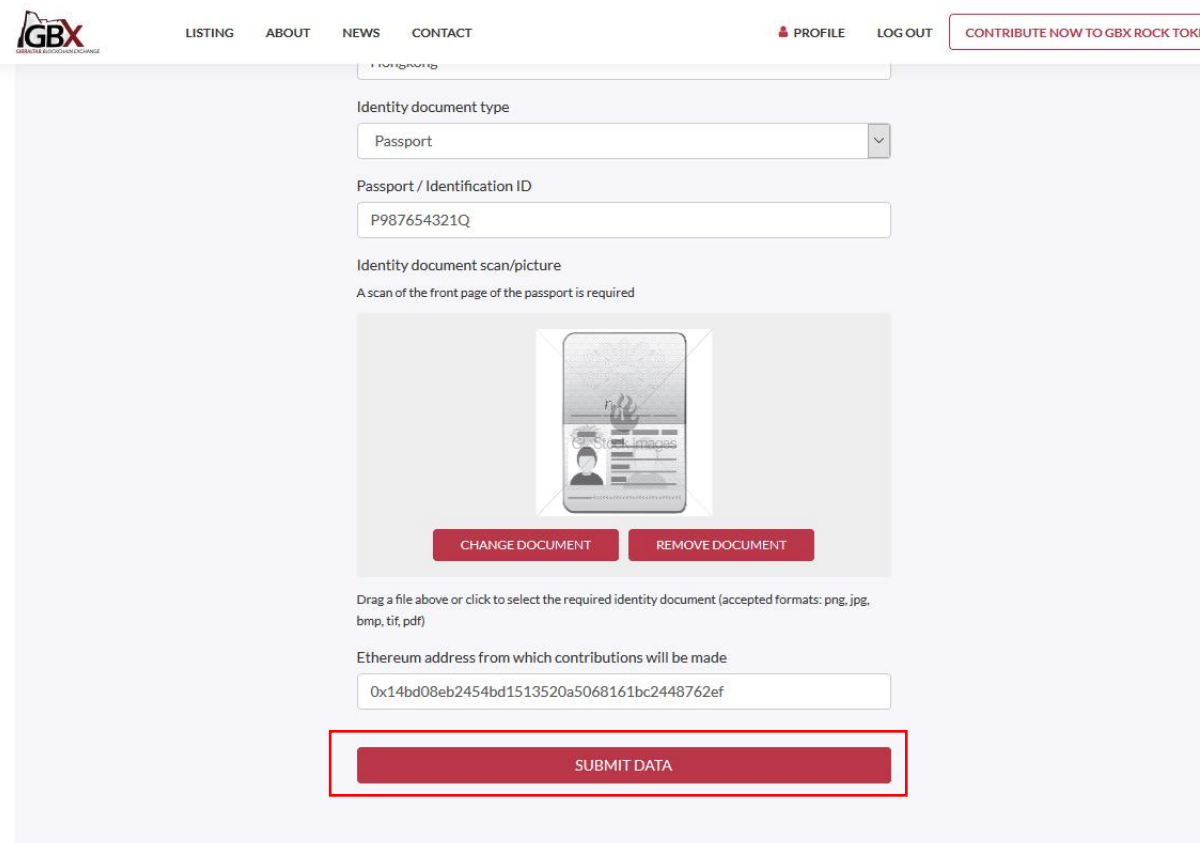
Passport / Identification ID

2. You will be redirected to the Identity Verification Page.

3. Enter the following information:


- a. First Name
- b. Last Name – Surname / Family Name
- c. Gender
- d. Date of Birth – Must be at least of 16 years
- e. Nationality
- f. Country of Residence
- g. Home Address
- h. Identity Document Type
  - i. Passport ID
  - ii. Identification ID – Only for Europeans Country
- i. Passport ID / Identification ID Document
- j. Proof of Residency Document -
- k. Ethereum address from which contributions will be made

(Do NOT put your exchange wallet address!)



The screenshot shows the GBX user profile page. At the top, there is a navigation bar with links: LISTING, ABOUT, NEWS, CONTACT, PROFILE, LOG OUT, and a button CONTRIBUTE NOW TO GBX ROCK TOKI. The main content area is a form for identity verification. It includes a dropdown menu for 'Identity document type' with 'Passport' selected. Below it is a text input field for 'Passport / Identification ID' containing 'P987654321Q'. There is a section for 'Identity document scan/picture' with a note 'A scan of the front page of the passport is required'. It features a placeholder image of a passport and two buttons: 'CHANGE DOCUMENT' and 'REMOVE DOCUMENT'. Below this is a text input field for 'Ethereum address from which contributions will be made' containing '0x14bd08eb2454bd1513520a5068161bc2448762ef'. At the bottom, there is a red button labeled 'SUBMIT DATA' which is highlighted with a red rectangle.

4. Once all your personal details are entered, click “Submit Data”.



[LISTING](#)
[ABOUT](#)
[NEWS](#)
[CONTACT](#)

[PROFILE](#)
[LOG OUT](#)
[CONTRIBUTE NOW TO GBX ROCK TOKEN](#)

TOTAL CONTRIBUTION  
**10000/10000 ETH Raised**

STARTS  
**30/01/2018**  
0:00:00 UTC

ENDS  
**04/02/2018**  
23:59:59 UTC

## Verification in progress

Thank you for submitting the KYC documents, please allow up to 48 hours for your request to be verified.

- Your verification is in process. Click “Contribute Now to GBX Rock Token” on the top right corner to go back to the home page.



[LISTING](#)
[ABOUT](#)
[NEWS](#)
[CONTACT](#)

[PROFILE](#)
[LOG OUT](#)
[CONTRIBUTE NOW TO GBX ROCK TOKEN](#)

TOTAL CONTRIBUTION  
**10000/10000 ETH Raised**

STARTS  
**30/01/2018**  
0:00:00 UTC

ENDS  
**04/02/2018**  
23:59:59 UTC

## Contribute

Thank you for submitting the KYC documents, please allow up to 48 hours for your request to be verified.

Contribution Address


Will appear once available

Send a transaction with a minimum of 100,000 GAS

Only send funds from the address you registered with, listed below:

0x14bD08eB2454BD1513520A5068161bc2448762ef

1ETH = 12345.67891000RKT



Your profile is being processed

[VIEW INFO](#)

### Frequently asked questions

- Mrr? >
- Mrr? >
- Mrr? >
- Mrr? >
- Mrr? >

Didn't find what you're looking for?

[Go to FAQ page](#) →

TOTAL CONTRIBUTION

10000/10000 ETH Raised

STARTS

30/01/2018  
0:00:00 UTC

ENDS

04/02/2018  
23:59:59 UTC

## Contribute

Contribution Address

Will appear once available



Send a transaction with a minimum of 100,000 GAS

Only send funds from the address you registered with, listed below:

0x14bD08eB2454BD1513520A5068161bc2448762ef

1ETH = 12345.67891000RKT



Your profile is verified  
You can contribute

[VIEW INFO](#)

### Frequently asked questions

- Mrr? >
- Mrr? >
- Mrr? >
- Mrr? >
- Mrr? >

Didn't find what you're looking for?

[Go to FAQ page](#) →

7. Once your KYC verification is approved, your status will be updated to “Verified”.
8. An email will be sent to your account as well.

## 5 Contribute to Rock Token

The screenshot shows the GBX website header with navigation links (LISTING, ABOUT, NEWS, CONTACT), a LOG OUT button, and a button to CONTRIBUTE NOW TO GBX ROCK TOKEN. A red banner displays 'TOTAL CONTRIBUTION 10000/10000 ETH Raised', 'STARTS 30/01/2018 0:00:00 UTC', and 'ENDS 04/02/2018 23:59:59 UTC'. The main content area is titled 'Contribute' and features a message: 'You need to verify your identity to be able to contribute to GBX Rock Token Sale' with a 'VERIFY IDENTITY NOW' button. Below this, a 'Contribution Address' field is highlighted with a red box; it contains the placeholder text 'Will appear once available' and a red 'x' icon. A footer note says 'Send a transaction with a minimum of 100,000 GAS'. On the right, a 'Frequently asked questions' section lists several questions with expandable arrows.

After your KYC Verification is completed, you will have to wait for your unique contribution address to be generated.

This screenshot is identical to the previous one, but the 'Contribution Address' field now contains the unique address '0x14bd08eb3454bd1513520a5068161bc2448762e'. The red box highlights this address and the 'x' icon. The rest of the page, including the header, banner, and FAQ section, remains unchanged.

This unique contribution address will be available a few hours before the start of the token sales. And it will look something like this.

From your wallet, you may send funding to the given contribution address to purchase rock token.

Do NOT send contribution from an exchange wallet!

Rock Token will be deposit to the your Ethereum address once the transaction is successfully transferred.