
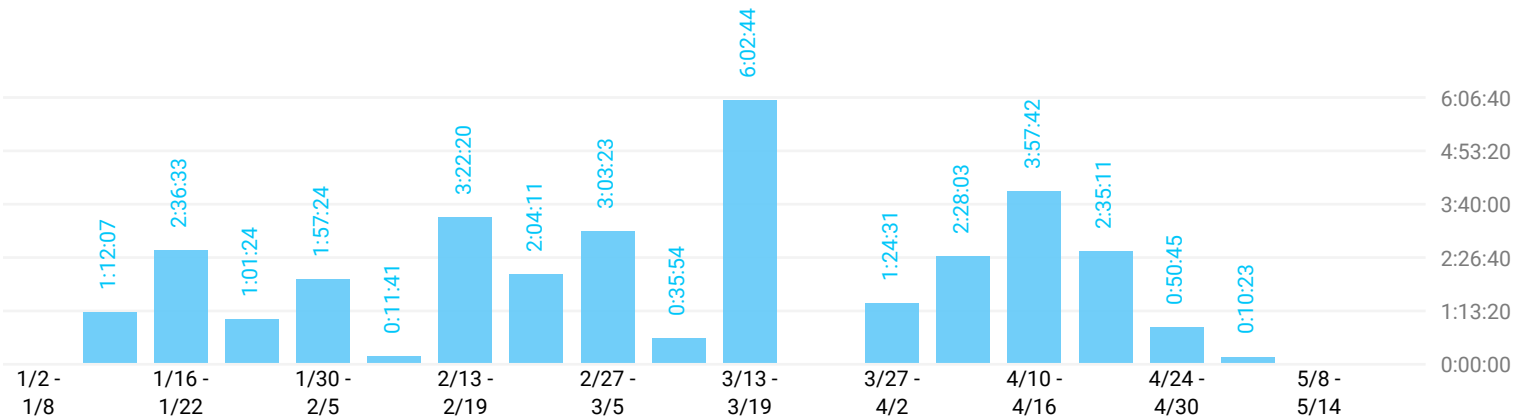


Summary Report

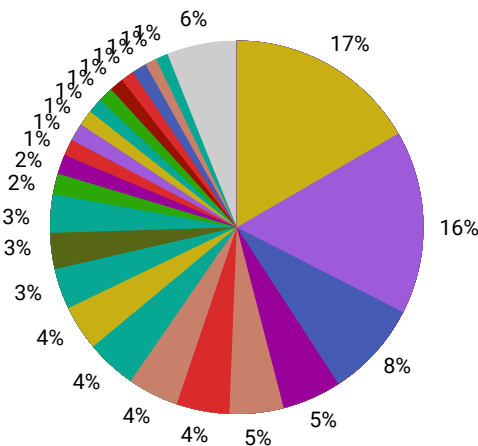


01/02/2023 – 05/16/2023

TOTAL HOURS: 33:34:16



PROJECT
Database Management • S2023
DURATION
33:34:16



TIME ENTRY
SQL Exam
Project Work
Lab 3
Lab 4
Lab 2
Lab 7
Project Report
Lab 1
Lab 5
NoSQL Poster
Lab 6
Project Meeting
Create/Insert/Update/Delete Reading
Normalization Reading
Concurrency and Transactions Reading
1.2 Reading
DURATION
5:35:32
5:18:50
2:47:35
1:42:42
1:35:55
1:30:21
1:30:07
1:28:05
1:17:55
1:09:52
1:05:19
1:05:00
0:36:33
0:34:45
0:29:45
0:29:26

● Space Reading	0:27:12
● More Select Reading	0:26:19
● Lab 0	0:25:46
● Constraints/Views Reading	0:24:51
● Week 1 WS (Snow Day)	0:24:16
● Select Pt. 2 Reading	0:24:12
● Boyce Codd NF Reading	0:21:29
● ERD Reading	0:21:29
● Other time entries	2:01:00

PROJECT - TIME ENTRY

DURATION

PERCENTAGE

● Database Management • S2023	33:34:16	100.0%
1.2 Reading	0:29:26	1.46%
Aggregate Reading	0:13:59	0.69%
Boyce Codd NF Reading	0:21:29	1.07%
Concurrency and Transactions Reading	0:29:45	1.48%
Constraints/Views Reading	0:24:51	1.23%
Create/Insert/Update/Delete Reading	0:36:33	1.81%
ERD Reading	0:21:29	1.07%
ERD to SQL Reading	0:11:41	0.58%
Join Reading	0:20:00	0.99%
Lab 0	0:25:46	1.28%
Lab 1	1:28:05	4.37%

PROJECT - TIME ENTRY	DURATION	PERCENTAGE
Lab 2	1:35:55	4.76%
Lab 3	2:47:35	8.32%
Lab 4	1:42:42	5.1%
Lab 5	1:17:55	3.87%
Lab 6	1:05:19	3.24%
Lab 7	1:30:21	4.49%
More Select Reading	0:26:19	1.31%
Normalization Reading	0:34:45	1.73%
NoSQL Peer Review	0:10:23	0.52%
NoSQL Poster	1:09:52	3.47%
Outer Join Video	0:09:35	0.48%
Project Meeting	1:05:00	3.23%
Project Report	1:30:07	4.47%
Project Work	5:18:50	15.83%
psql configuration	0:16:55	0.84%
Select Pt. 2 Reading	0:24:12	1.2%
Space Reading	0:27:12	1.35%

PROJECT - TIME ENTRY	DURATION	PERCENTAGE
SQL Exam	5:35:32	16.66%
SQL Injection Reading	0:04:16	0.21%
SQL Peer Eval	0:13:49	0.69%
Subqueries Reading	0:20:22	1.01%
Week 1 WS (Snow Day)	0:24:16	1.2%