

Key influencers Top segments

What influences Noshow to be ?

When...
...the likelihood of Noshow being No increases by

SMS_received is No

1.15x

Scholarship is No

1.06x

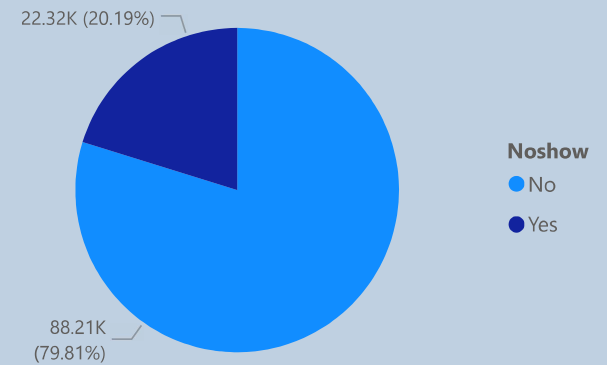
Sort by: Impact Count

No Show Appointments Dataset

This dataset collects information from 100k medical appointments in Brazil and is focused on the question of whether or not patients show up for their appointment.

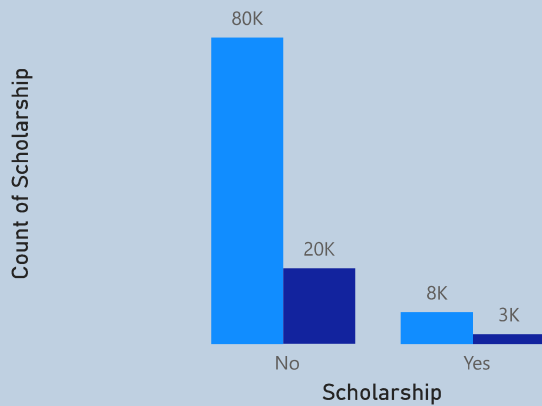
Noshow - No = Customers showed up for their appointments
Noshow - Yes = Customers did not show up for their appointments

Noshow



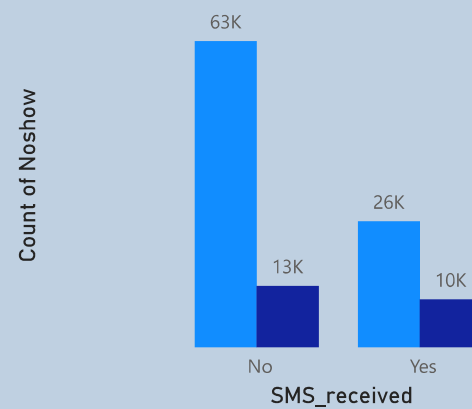
Scholarship Versus Showup

Noshow ● No ● Yes



SMS_received/not Versus Showup

Noshow ● No ● Yes



Gender Versus Showup

Noshow ● No ● Yes

