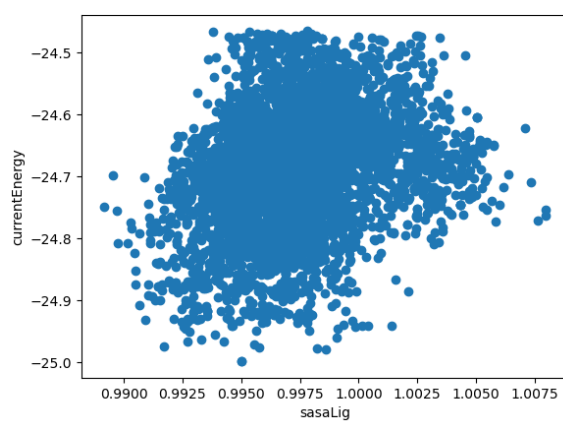


**Score -24.957019230769234 kcal/mol**

## Plots

sasaLig\_currentEnergy\_plot



## Top poses

0.10.82\_BindEner-24.93.pdb

0.1.82\_BindEner-24.97.pdb

0.39.53\_BindEner-24.93.pdb

0.6.95\_BindEner-24.98.pdb

0.44.21\_BindEner-24.95.pdb

0.5.69\_BindEner-24.94.pdb

0.1.90\_BindEner-24.94.pdb

0.31.69\_BindEner-24.92.pdb

0.27.95\_BindEner-24.98.pdb

0.6.96\_BindEner-24.98.pdb

0.5.68\_BindEner-24.91.pdb

0.1.52\_BindEner-24.93.pdb

0.23.96\_BindEner-24.96.pdb

0.31.64\_BindEner-24.90.pdb

0.7.70\_BindEner-24.92.pdb

0.6.93\_BindEner-24.94.pdb

0.10.83\_BindEner-24.92.pdb

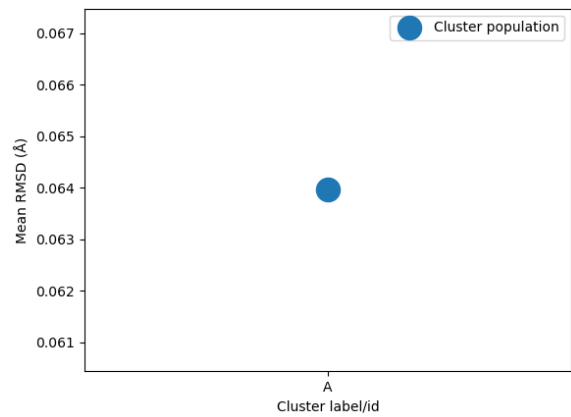
0.20.92\_BindEner-24.93.pdb

0.19.96\_BindEner-24.93.pdb

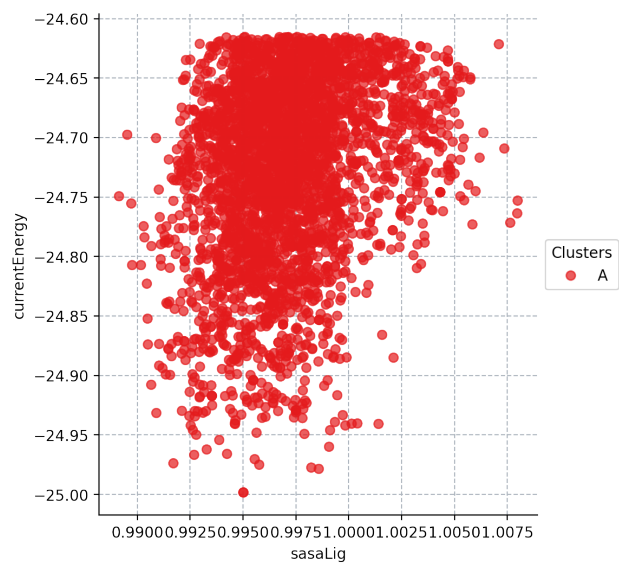
0.23.99\_BindEner-24.93.pdb

# Clusters

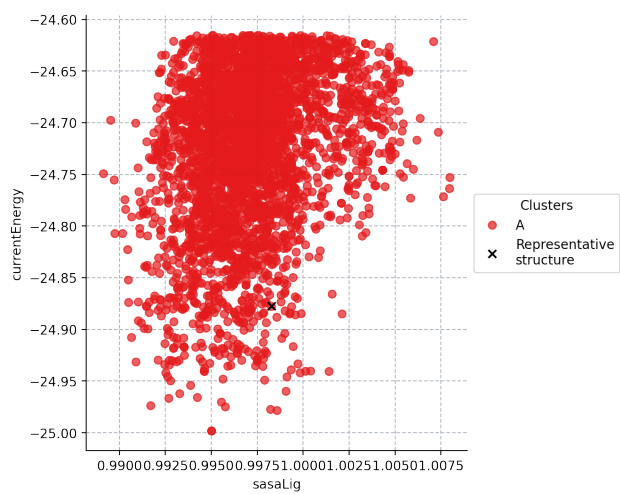
clusters\_meanRMSD



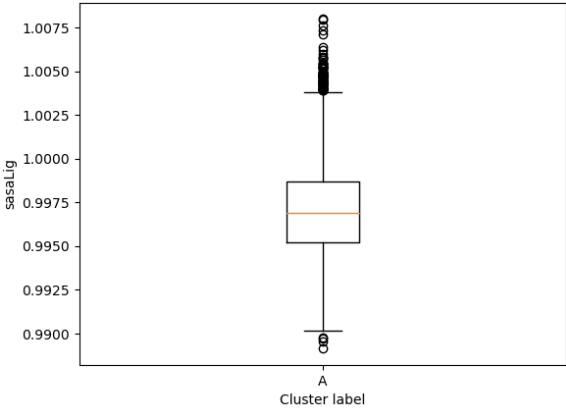
sasaLig\_currentEnergy\_plot



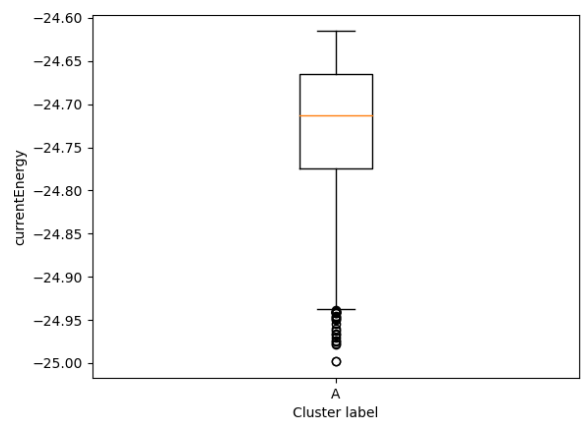
sasaLig\_currentEnergy\_representatives\_plot



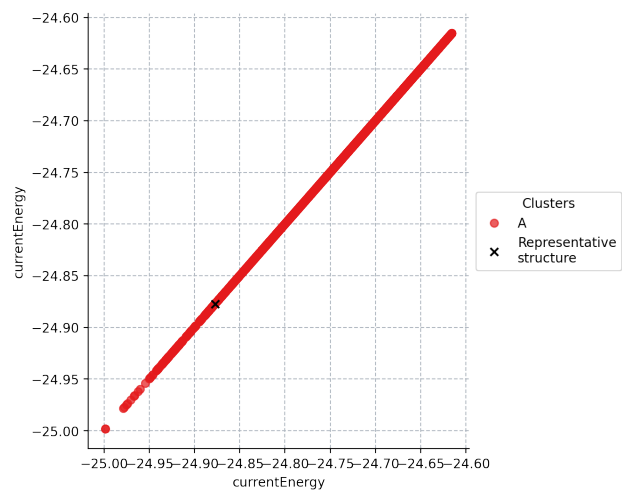
top\_clusters\_sasaLig\_boxplot



top\_clusters\_currentEnergy\_boxplot



currentEnergy\_currentEnergy\_representatives\_plot



currentEnergy\_currentEnergy\_plot

