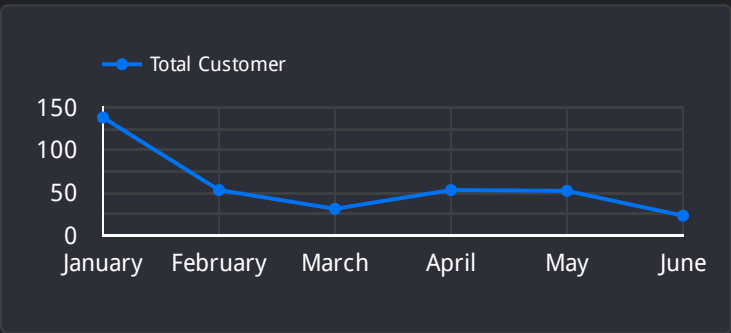
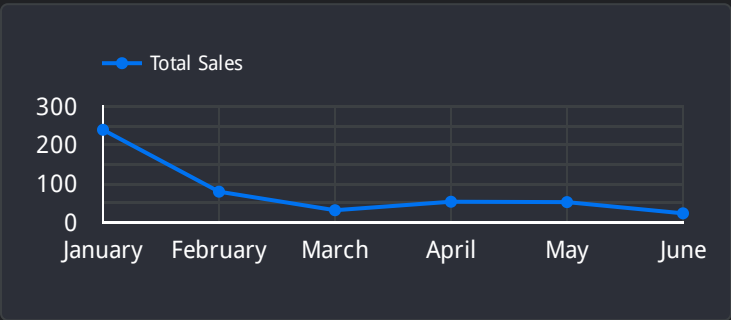
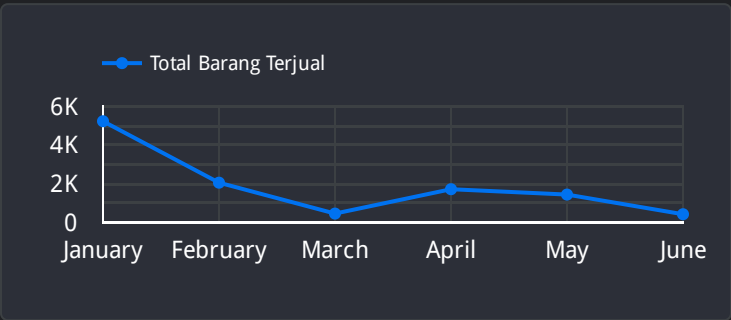
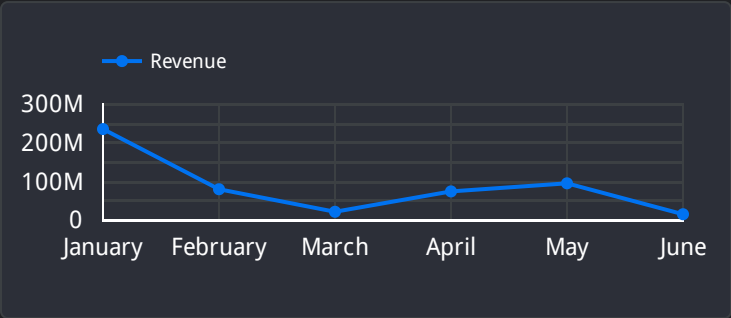


Kimia Farma

Semester 1 2022 Sales Dashboard



OVERALL SALES

Total Revenue

Rp521,192,100.00

Total Barang Terjual

11,247

Total Sales

477

Total Customer

350

	ID Barang	Nama Barang	Total Revenue ▾	Total Barang Terjual
1.	BRG0001	ACYCLOVIR DUS	130.6M <div></div>	1,360 <div></div>
2.	BRG0002	ALERGINE TABLET SALUT	122.8M <div></div>	1,096 <div></div>
3.	BRG0007	ERGOTAMINE COFFEINE	55.7M <div></div>	861 <div></div>
4.	BRG0005	KLORPROMAZINA TABLET SALU...	50.8M <div></div>	1,081 <div></div>
5.	BRG0006	KETOCONAZOLE TABLET 200 MG	41.4M <div></div>	1,061 <div></div>
6.	BRG0009	AMBROXOL HC	31.5M <div></div>	1,017 <div></div>
7.	BRG0004	TRAMADOL KAPSUL 50 MG	31.2M <div></div>	1,274 <div></div>
8.	BRG0003	AMPICILLIN	24.9M <div></div>	1,463 <div></div>
9.	BRG0010	PARACETAMOL	23.3M <div></div>	1,111 <div></div>
10.	BRG0008	TETRACYCLINE KAPSUL 250 MG	9M <div></div>	923 <div></div>
				1 - 10 / 10 < >

	Brand ▾	Revenue	Quantity Sold	Total Sales	Total Custom...
1.	VNS	62.7M <div></div>	2,291 <div></div>	101 <div></div>	86 <div></div>
2.	SLCYL	74.1M <div></div>	2,192 <div></div>	86 <div></div>	75 <div></div>
3.	OGB & PH	171.9M <div></div>	2,421 <div></div>	105 <div></div>	92 <div></div>
4.	MARCKS	33.9M <div></div>	2,386 <div></div>	92 <div></div>	82 <div></div>
5.	ETIKAL	178.5M <div></div>	1,957 <div></div>	93 <div></div>	85 <div></div>
1 - 5 / 5 < >					

	Nama Distributor ▾	Lokasi	Revenue	Quantity Sold	Total Sales	Total Customer
1.	KLINIK SAHABAT	Tangerang	85.3M <div></div>	1,360 <div></div>	63 <div></div>	47 <div></div>
2.	KLINIK GM	Jakarta	46.9M <div></div>	1,999 <div></div>	65 <div></div>	47 <div></div>
3.	KLINIK DR. ANDRI	Lampung	19.2M <div></div>	537 <div></div>	30 <div></div>	23 <div></div>
4.	APOTEK TAPAK	Aceh	72.7M <div></div>	1,601 <div></div>	76 <div></div>	47 <div></div>
5.	APOTEK SINAR JAYA	Bekasi	64.7M <div></div>	1,219 <div></div>	57 <div></div>	46 <div></div>
6.	APOTEK SAHABAT	Padang	40.8M <div></div>	850 <div></div>	51 <div></div>	46 <div></div>
7.	APOTEK MERDEKA	Bandung	85.8M <div></div>	1,841 <div></div>	70 <div></div>	47 <div></div>
8.	APOTEK MAJA	Kuningan	105.9M <div></div>	1,840 <div></div>	65 <div></div>	47 <div></div>
1 - 8 / 8 < >						

Kimia Farma

Semester 1 2022 Sales Dashboard

Kimia Farma

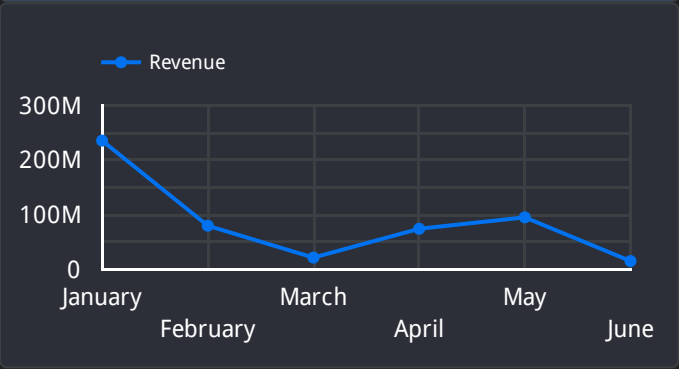
Semester 1 2022 Sales Dashboard

Per Brand / Product SALES

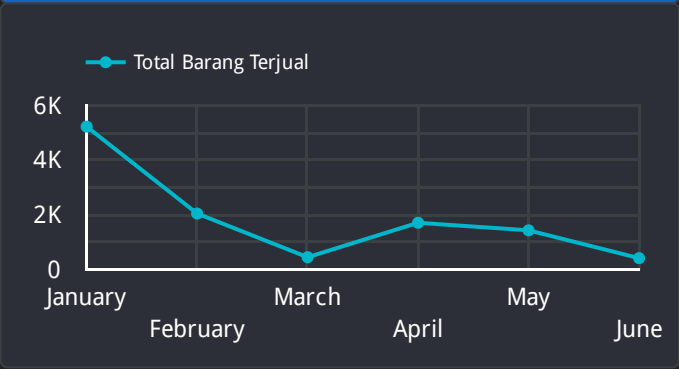
Brand ▾

Nama Produk ▼

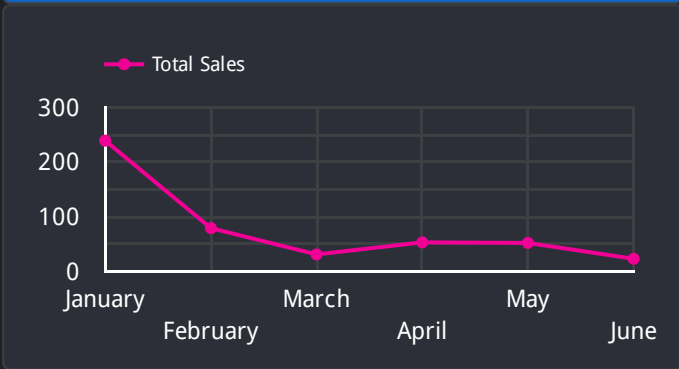
Total Revenue
Rp521.19M



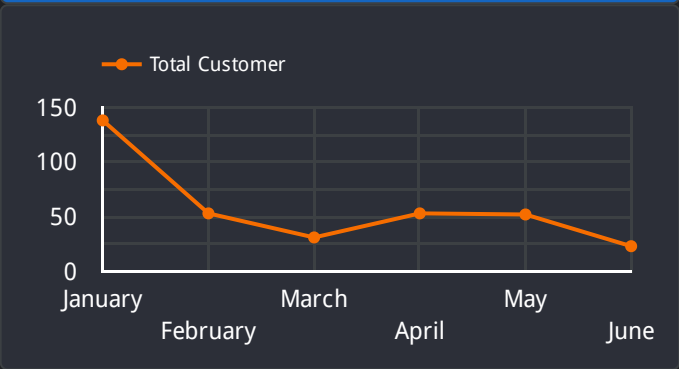
Total Barang Terjual
11,247



Total Sales
477



Total Customer
350



Nama		Lokasi	Revenue ▾	Quantity Terjual	Total Sales	Total Customer
1.	APOTEK MAJA	Kuningan	105,894,100 <div><div></div></div>	1,840 <div><div></div></div>	65 <div><div></div></div>	47 <div><div></div></div>
2.	APOTEK MERDEKA	Bandung	85,759,900 <div><div></div></div>	1,841 <div><div></div></div>	70 <div><div></div></div>	47 <div><div></div></div>
3.	KLINIK SAHABAT	Tangerang	85,342,000 <div><div></div></div>	1,360 <div><div></div></div>	63 <div><div></div></div>	47 <div><div></div></div>
4.	APOTEK TAPAK	Aceh	72,682,500 <div><div></div></div>	1,601 <div><div></div></div>	76 <div><div></div></div>	47 <div><div></div></div>
5.	APOTEK SINAR JAYA	Bekasi	64,704,300 <div><div></div></div>	1,219 <div><div></div></div>	57 <div><div></div></div>	46 <div><div></div></div>
6.	KLINIK GM	Jakarta	46,864,500 <div><div></div></div>	1,999 <div><div></div></div>	65 <div><div></div></div>	47 <div><div></div></div>
7.	APOTEK SAHABAT	Padang	40,771,600 <div><div></div></div>	850 <div><div></div></div>	51 <div><div></div></div>	46 <div><div></div></div>
1 - 8 / 8 < >						