

Credit Card Dashboard

Credit Card Transaction Report

Revenue

55M

Interest Earned

7.84M

Amount

45M

Count

656K

Card_Category	Sum of Revenue	Sum of Total_Trans_Amt	Sum of Interest_Earned
Blue	46139398	36957875	64,95,887.74
Gold	2454072	2024078	3,73,784.16
Platinum	1135608	953314	1,61,629.05
Silver	5586332	4586746	8,12,081.28
Total	55315410	44522013	78,43,382.23

Q4

Q3

Q2

Q1

Week Start Date

All

F

M

Medium

Low

High

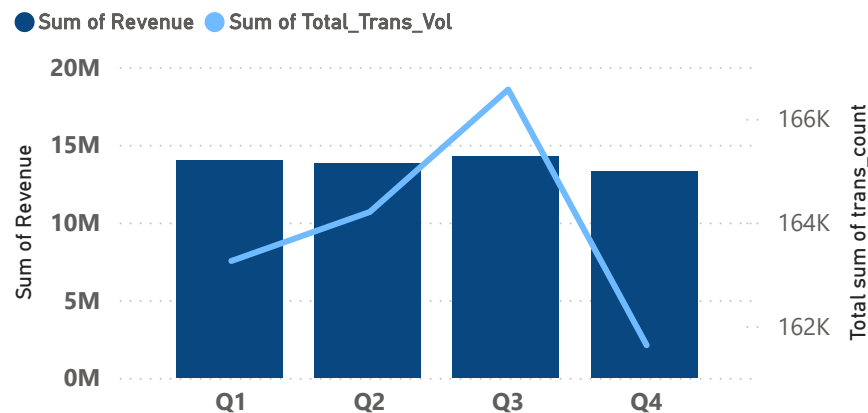
Silver

Blue

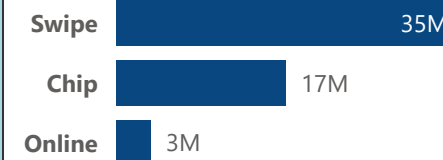
Gold

Platinum

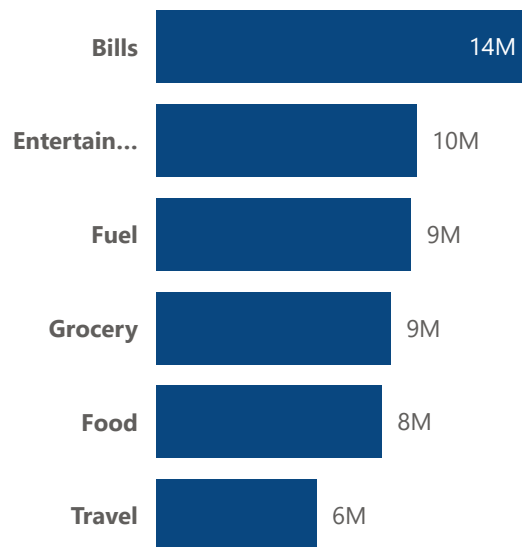
QTR Revenue and Total trans count



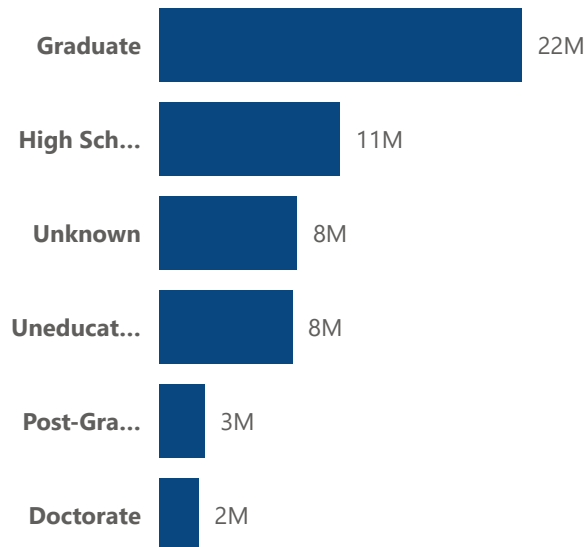
Revenue by Card Usage



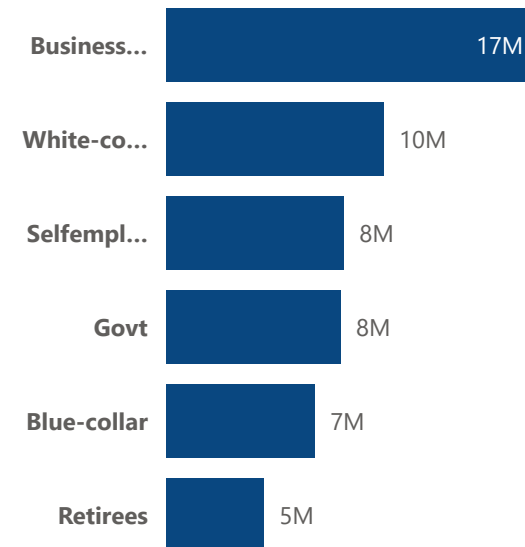
Revenue by expenditure



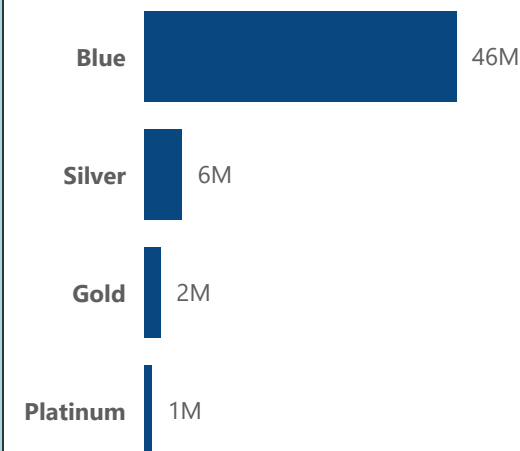
Revenue by Education



Revenue by Customer Job



Revenue by Card type



Credit Card Customer Report

Revenue

55M

Interest Earned

7.84M

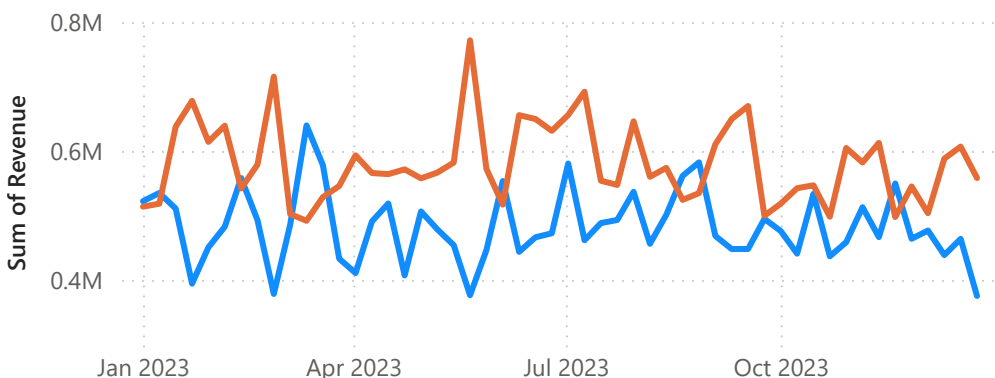
Income

576M

CSS

3.19

Revenue by Week



Q4

Q3

Q2

Q1

Week Start Date

All

M

30M

F

25M

Silver

Blue

Gold

Platinum

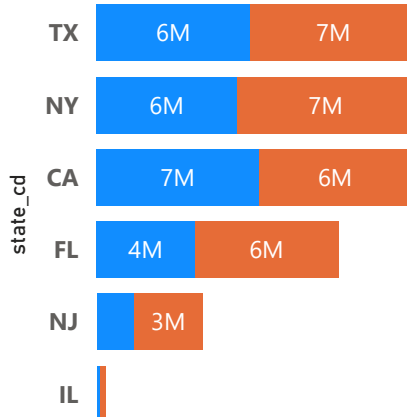
Swipe

Online

Chip

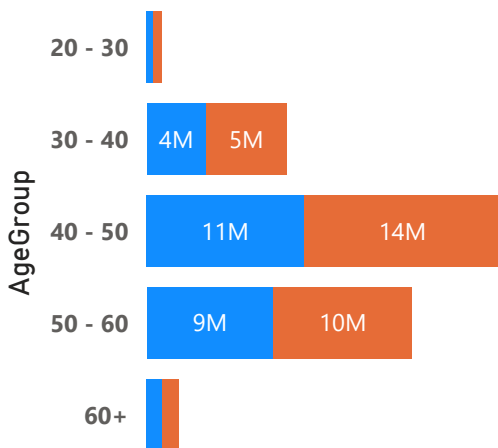
Revenue by State

F M

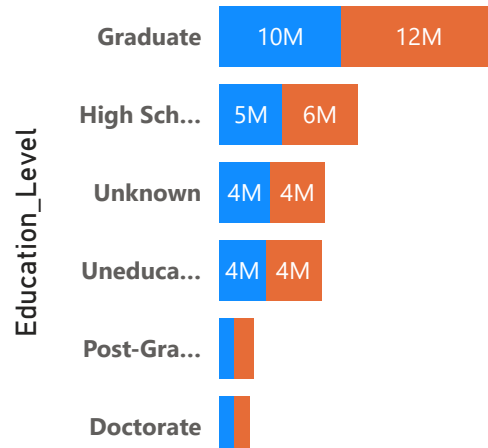


Customer_Job	Sum of Revenue	Sum of Interest_Earned	Sum of Inco
Businessman	17387832	25,39,390.31	1869599
White-collar	10114656	14,41,073.93	1039300
Selfemployeed	8261758	11,19,741.81	753132
Govt	8111701	11,60,016.37	887739
Blue-collar	6904279	9,52,800.57	722621
Total	55315410	78,43,382.23	5759144

Revenue by Age

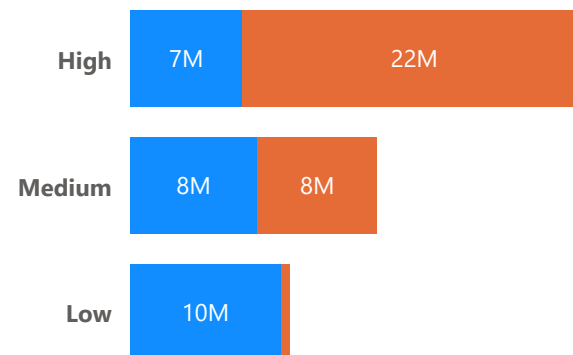


Revenue by Education level



Revenue by Income

F M



Revenue by Dependent Count

