

Region

☐ Central

☐ East

☐ South

☐ West

286.40K

Profit

9994

Quantity

229.86

Average Sales

2.30M

Sales

0.80

Discount

State

☐ Alabama

☐ Arizona

☐ Arkansas

☐ California

☐ Colorado

☐ Connecticut

☐ Delaware

☐ District of Columbia

City

☐ Aberdeen

☐ Abilene

☐ Akron

☐ Albuquerque

☐ Alexandria

☐ Allentown

☐ Altoona

☐ Amarillo

Category

☐ Furniture

☐ Office Supplies

☐ Technology

Sub-Category

☐ Accessories

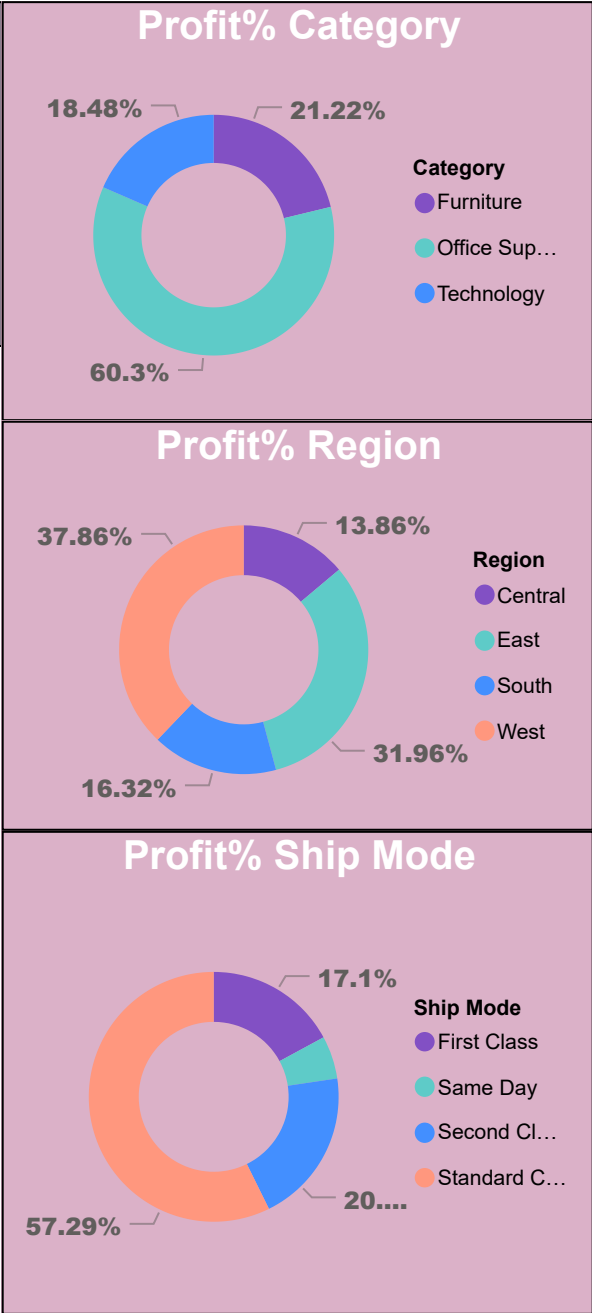
☐ Appliances

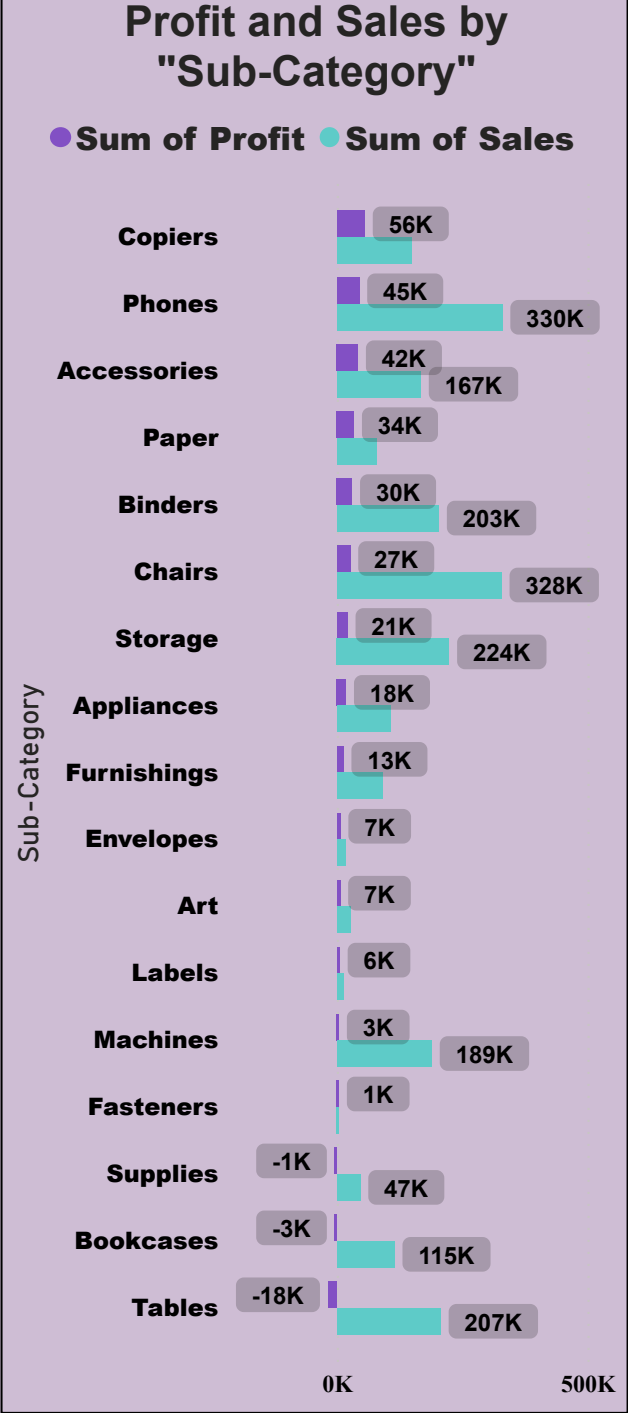
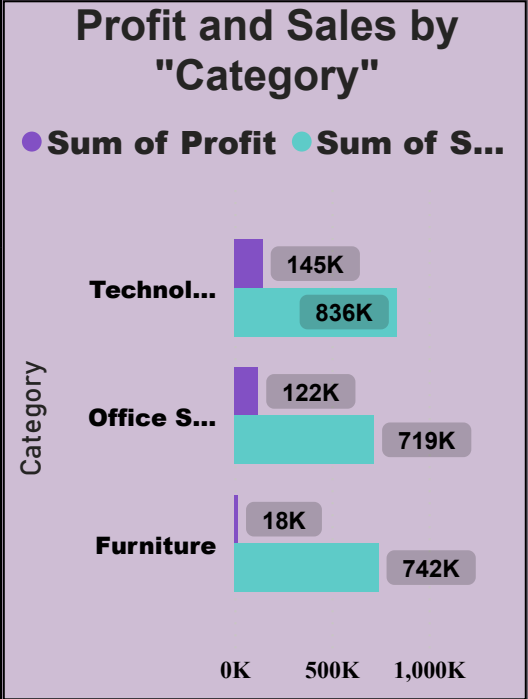
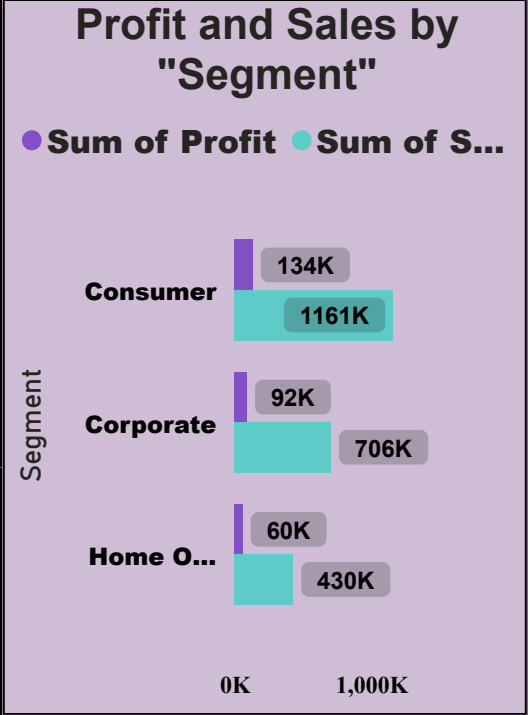
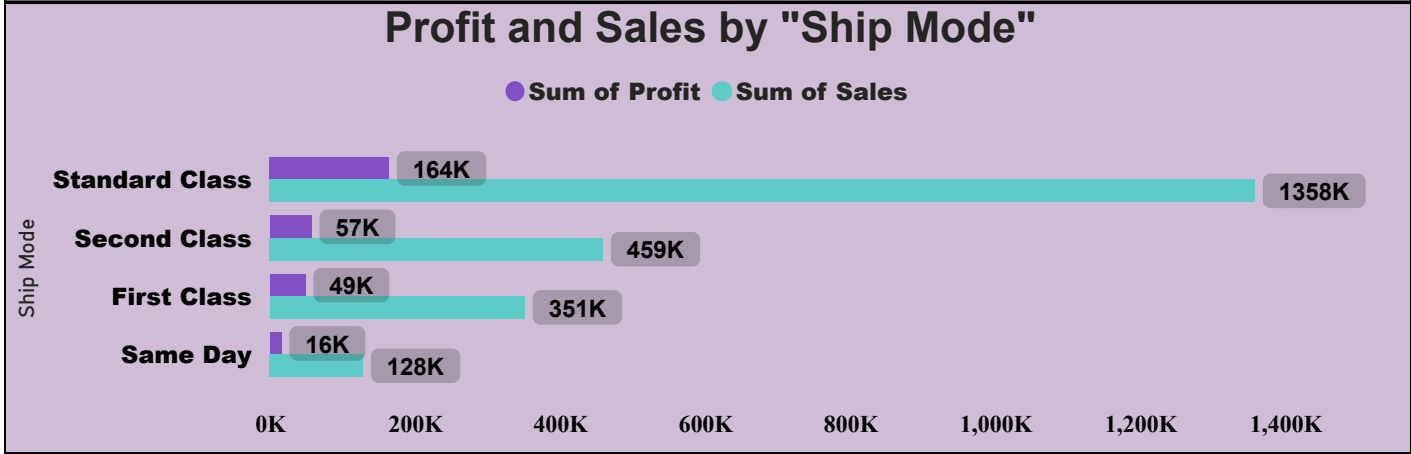
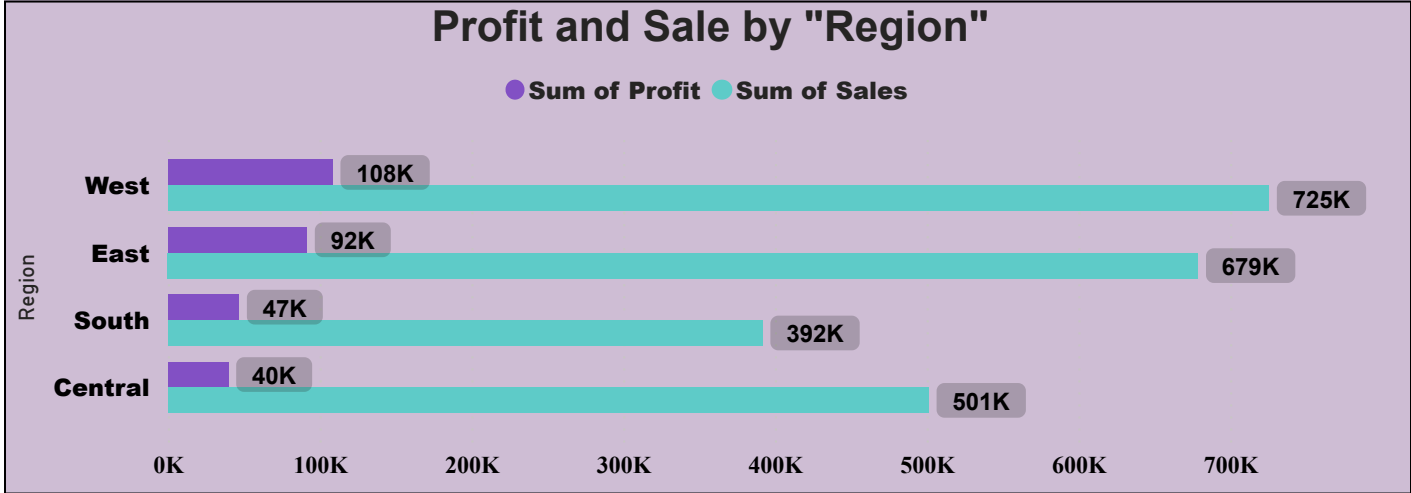
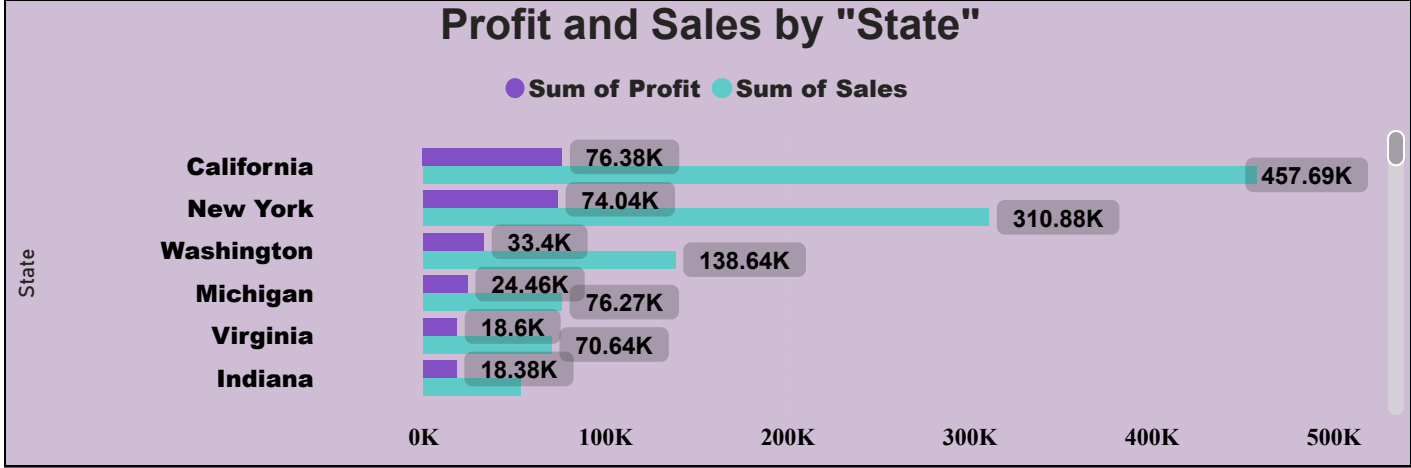
☐ Art

☐ Binders


☐ Bookcases

City	Profit	Discounts	Sales	No of Quantity	Ship Mode
Aberdeen	6.63	0.00	25.50	3	Second Class
Akron	-3.76	0.80	1.39	2	First Class
Albuquerque	-186.64	7.50	2,729.99	65	First Class
Alexandria	634.09	0.80	2,220.16	65	Same Day
Allen	318.62	0.00	5,519.57	84	Second Class
Allentown	-39.88	1.50	290.21	13	First Class
Altoona	-226.45	1.90	853.25	20	Standard Class
Amarillo	-1.18	0.90	20.45	9	First Class
Anaheim	-387.97	2.72	3,773.06	32	Same Day
Andover	1,234.00	2.20	7,986.87	112	First Class
Ann Arbor	124.19	0.00	435.85	13	First Class
Antioch	228.92	0.10	889.27	23	First Class
Apopka	9.33	0.00	19.44	3	First Class
Apple Valley	54.36	2.90	904.55	31	Same Day
Appleton	292.59	0.55	2,053.02	32	First Class
Arlington	554.77	0.00	1,671.31	12	First Class
Arlington Heights	4,169.70	10.70	20,214.53	259	First Class
Arvada	1.23	0.20	14.11	6	Standard Class
Asheville	59.86	0.80	503.40	10	Second Class
Athens	77.51	1.90	1,475.38	28	Same Day
Atlanta	479.32	0.00	1,720.81	30	First Class
Atlanta City	286,397.02	1,561.09	2,297,200.86	37873	First Class
Total					







Discount by "Ship Mode"



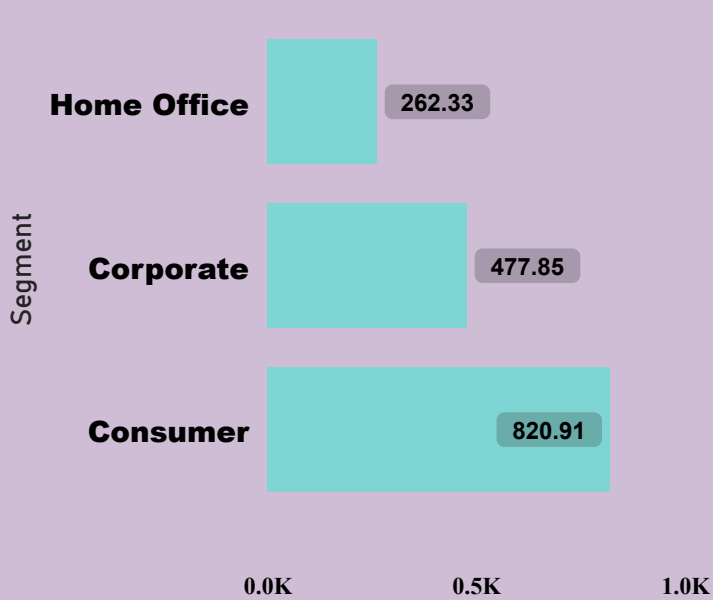
Discount by "Region"



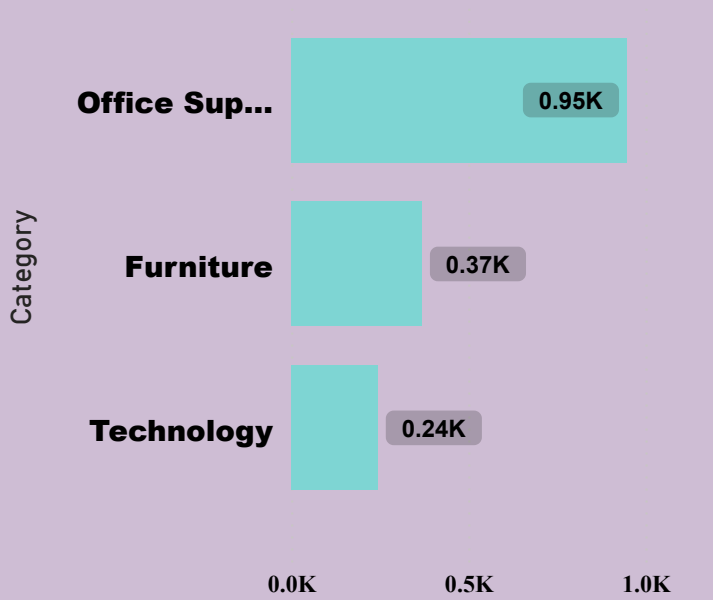
Discount by "Ship Mode"



Discount by "Segment"



Discount by "Category"



Discount by "Sub-Category"

