





# ATTUEYI CODING ACADEMY PERFORMANCE METRICS



Data Analysis



Cyber Security



Backend  
Development



Frontend  
Development

DEMOGRAPHICS

LEARNING  
EXPERIENCE

LONG-TERM

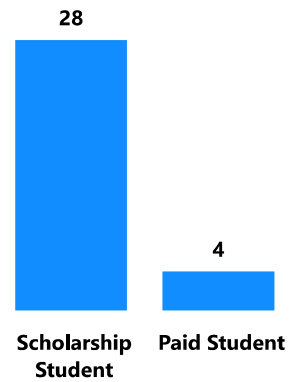


# DEMOGRAPHICS

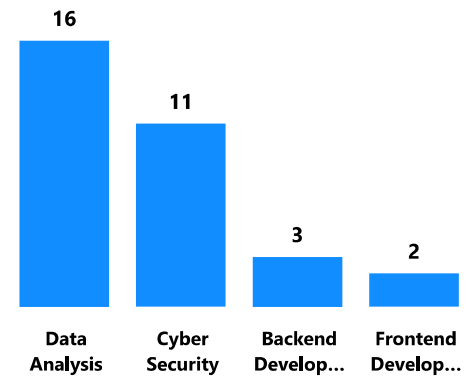
## ACADEMIC STATUS



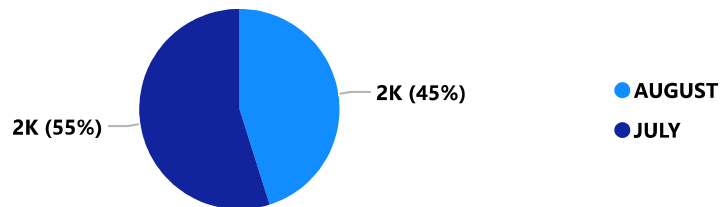
## ENROLLMENT STATUS



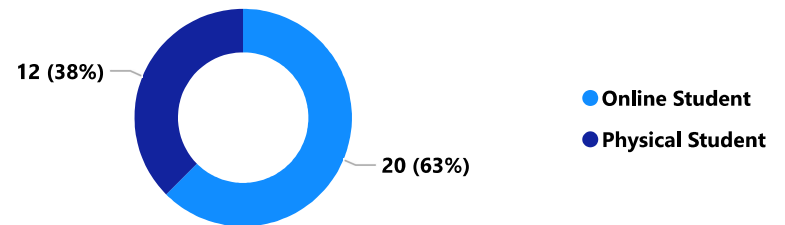
## TRACKS



## LEVEL OF ATTENDANCE FOR JULY AND AUGUST



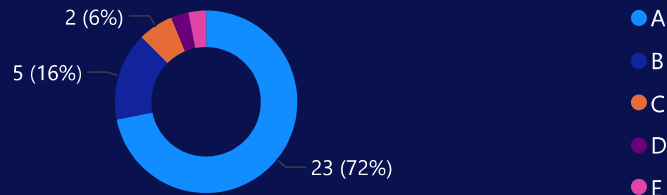
## ENROLLEMENT TYPE



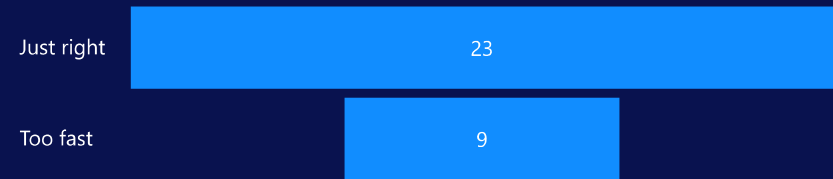


# LEARNING EXPERIENCE

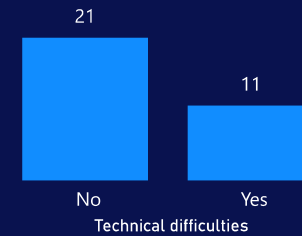
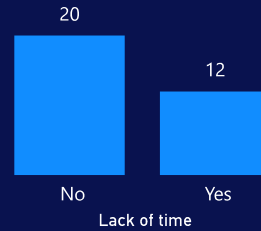
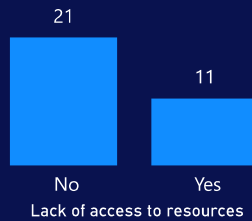
## Rate of Satisfaction with Instructors



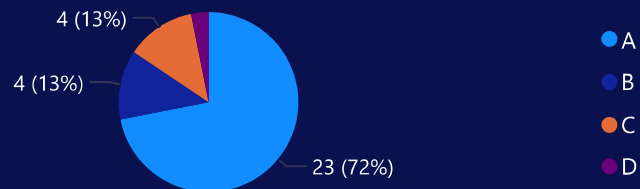
## No. of Students by Level of Learning Pace



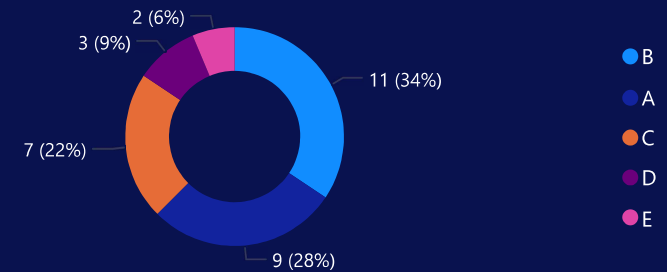
## CHALLENGES



## Level of Effective Communication Between Students and Instructors



## CONFIDENCE LEVEL IN TOOLS LEARNED





# LONG-TERM IMPACT

## Source of Referral

Friends/Family

WhatsApp

4

Billboards/Posters

Facebook

2

2

Located in my school

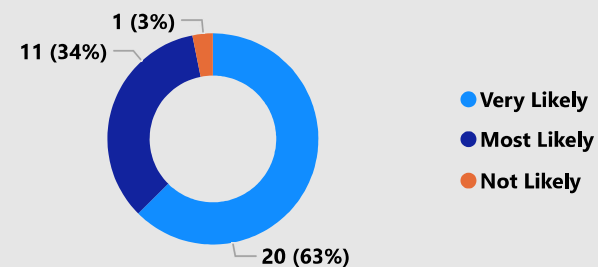
1

23

## No. of Students Prepared to take on Job Opportunities



## No. of Students Likely to Pursue Further Learning with the Academy



## No. of Students Interested in Job Placement from Academy

