

Credit Card Transaction Report

Revenue

56M

Amount

45M

Count

667K

Interest

8M

Low

Med

High

Card_Category	Sum of Revenue	Sum of Total_Trans_Amt	Sum of Interest_Earned
Blue	47107602	37761286	6612680
Silver	5659121	4647596	821923
Gold	2533683	2091362	384755
Platinum	1135608	953314	161629
Total	56436014	45453558	7980987

Gold

Silver

Blue

Platinum

Week_Start_Date

All

Q4

Q3

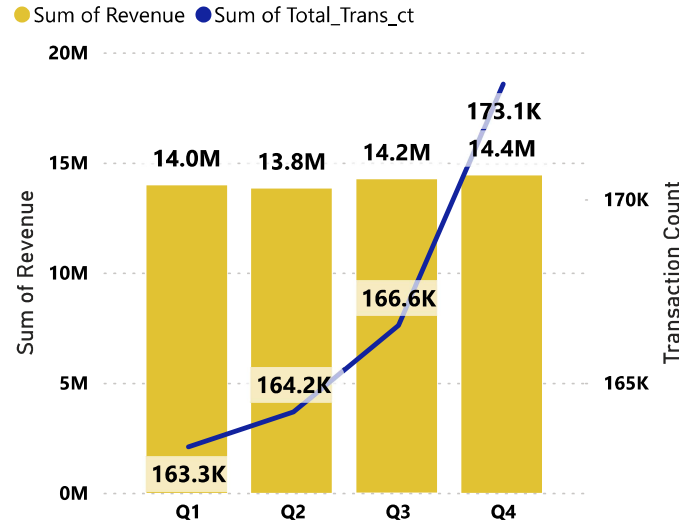
Q2

Q1

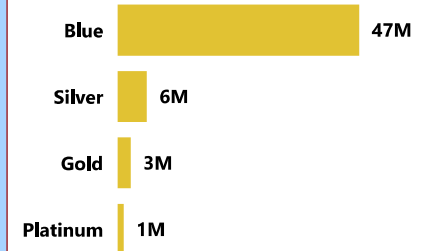
F

M

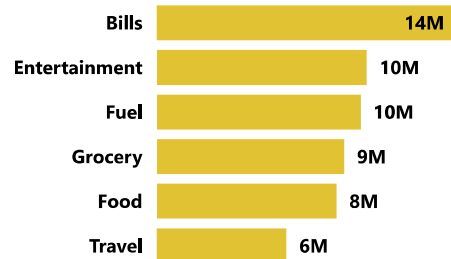
QTR Revenue and Total Transaction Count



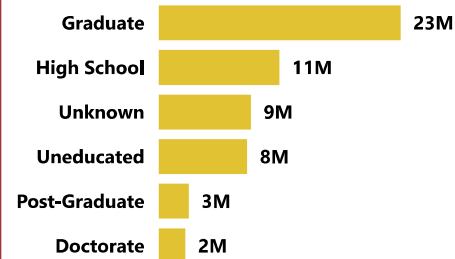
Revenue by Card Type



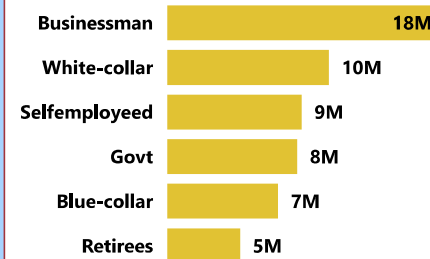
Revenue by Expenditure Type



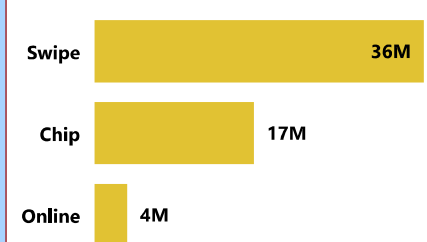
Revenue by Education Type



Revenue by Job Type



Revenue by Transaction Type



Credit Card Customer Report

Q4

Q3

Q2

Q1

Week_Start_Date

All

Revenue

56M

Interest

8M

Income

587M

CSS

3.19

Revenue by Income

High

7M

22M

Med

8M

8M

Low

10M

M

31M

F

26M

Gold

Silver

Blue

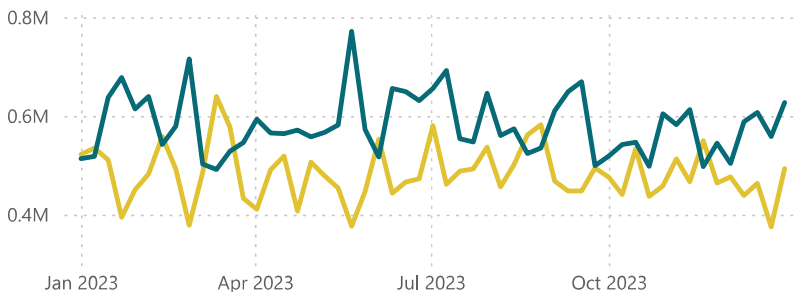
Plati...

Swipe

Online

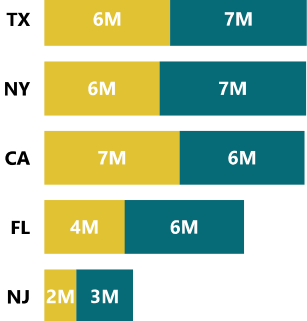
Chip

Revenue by Week

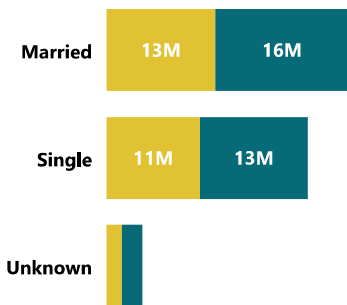


Customer_Job	Sum of Revenue	Sum of Income	Sum of Interest_Earned
Blue-collar	7040633	73516911	967751
Businessman	17697491	190350431	2584604
Govt	8254429	90730943	1180738
Retirees	4617456	49619308	641692
Selfemployed	8542852	77659931	1141510
White-collar	10283153	105618475	1464691
Total	56436014	587495999	7980987

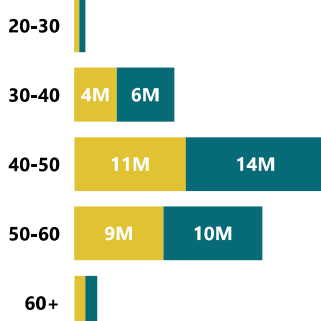
Top 5 States



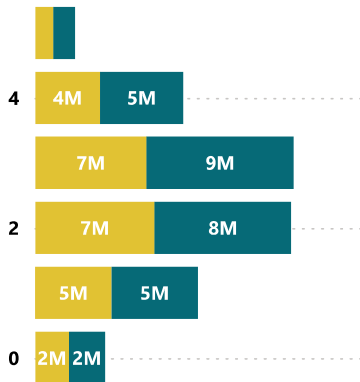
Revenue by Marital Status



Revenue by Age Group



Revenue by Dependent



Revenue by EducationType

