



Decoro Commercial Bldg. Lot 1, Blk 1, Circumferential Rd. Brgy. San Roque Antipolo City


Name : **SORIANO, JOAQUIN ZAKI BAGUNA**  
PID : AN044154  
Age : 22 Sex : MALE  
Source : HIVE HEALTH PHILIPPINES INC.  
Clinician : N/A


Lab. Number : **2483009447**  
Birthdate : 05-21-2001  
Dispatch : ONLINE/PICK-UP  
Page : 1 of 3

Date Requested : 03-18-2024 12:15 PM

Received : 03-18-2024 02:23 PM

TEST	Result	(SI Unit)	Result	(Conv. Unit)
	Reference Interval		Reference Interval	
<b>HEMATOLOGY</b>				
<b>CBC and Platelet</b>				
White Blood Cells	6.79 4.23~9.07	X10 <sup>9</sup> /L	6.79 4.23~9.07	X10 <sup>3</sup> /mm <sup>3</sup>
Red Blood Cells	5.37 4.63~6.08	X10 <sup>12</sup> /L	5.37 4.63~6.08	X10 <sup>6</sup> /mm <sup>3</sup>
Hemoglobin	155.00 137.00~175.00	g/L	15.50 13.70~17.50	g/dL
Hematocrit	0.45 0.400~0.510	Vol.Fraction	45.00 40.00~51.00	%
Mean Corpuscular Volume	84.50 79.00~92.20	fL	84.50 79.00~92.20	u <sup>3</sup>
Mean Corpuscular Hb	28.90 25.70~32.20	pg	28.90 25.70~32.20	pg
Mean Corpuscular Hb Conc.	34.10 32.30~36.50	%	34.10 32.30~36.50	g/dL
RBC Distribution Width	12.20 11.60~14.60	%	12.20 11.60~14.60	%
Platelet Count	310.00 150.00~450.00	X10 <sup>9</sup> /L	310.00 150.00~450.00	X10 <sup>3</sup> /mm <sup>3</sup>
Mean Platelet Volume	9.30 6.50~12.00	fL	9.30 6.50~12.00	fL
<b>Differential Count</b>				
Neutrophils	42.80 34.00~68.00	%	42.80 34.00~68.00	%
Lymphocytes	41.50 22.00~53.00	%	41.50 22.00~53.00	%
Monocyte	9.30 5.00~12.00	%	9.30 5.00~12.00	%
Eosinophil	5.40 1.00~7.00	%	5.40 1.00~7.00	%
Basophil	1.00 0.00~1.00	%	1.00 0.00~1.00	%

HM:   
CASTRO, MICHAEL LURXE S.  
Lic. #0106530

  
LUNNAY, JANICE T.  
Lic. # 0070067

  
ML PINEDA-SANTOS, MD, FPSP  
Lic. # 0078301

REGISTERED MEDICAL TECHNOLOGIST

QUALITY CONTROL

PATHOLOGIST

\*\* Report Electronically Signed Out \*\*

HPD

Decoro Commercial Bldg. Lot 1, Blk 1, Circumferential Rd. Brgy. San Roque Antipolo City

Name : **SORIANO, JOAQUIN ZAKI BAGUNA**  
 PID : AN044154  
 Age : 22 Sex : MALE  
 Source : HIVE HEALTH PHILIPPINES INC.  
 Clinician : N/A

Lab. Number : **2483009447**  
 Birthdate : 05-21-2001  
 Dispatch : ONLINE/PICK-UP  
 Page : 2 of 3

Date Requested : 03-18-2024 12:15 PM

Received : 03-18-2024 02:23 PM

TEST	RESULT	SI UNIT	Reference Interval	RESULT	Conventional UNIT	Reference Interval
------	--------	---------	--------------------	--------	-------------------	--------------------

## CLINICAL MICROSCOPY

### Urinalysis

Date of Collection : 03-18-24  
 Time of Collection : 2:03 PM

### Physical / Macroscopic


Color : DARK YELLOW  
 Transparency : CLEAR


### Urine Chemical

Sp. Gravity	1.025	1.005~1.025
pH	5.00	5.00~7.00
Protein	+	NEGATIVE
Glucose	NEGATIVE	NEGATIVE
Bilirubin	NEGATIVE	NEGATIVE
Blood (ERY/Hb)	NEGATIVE	NEGATIVE
Leukocytes	NEGATIVE	NEGATIVE
Nitrite	NEGATIVE	NEGATIVE
Urobilinogen	NEGATIVE	NEGATIVE
Ketone	NEGATIVE	NEGATIVE

### Microscopic

RBC	0	/hpf	0~3
WBC	0	/hpf	0~5
Bacteria	FEW		

CM:   
 ALBA, LARA PATRICIA  
 Lic. # 0107611

  
 LUNNAY, JANICE T.  
 Lic. # 0070067

  
 ML PINEDA-SANTOS, MD, FPSP  
 Lic. # 0078301

REGISTERED MEDICAL TECHNOLOGIST

QUALITY CONTROL

PATHOLOGIST

\*\* Report Electronically Signed Out \*\*

HPD

Decoro Commercial Bldg. Lot 1, Blk 1, Circumferential Rd. Brgy. San Roque Antipolo City

Name : **SORIANO, JOAQUIN ZAKI BAGUNA**  
PID : AN044154  
Age : 22 Sex : MALE  
Source : HIVE HEALTH PHILIPPINES INC.  
Clinician : N/A

Lab. Number : **2483009447**  
Birthdate : 05-21-2001  
Dispatch : ONLINE/PICK-UP  
Page : 3 of 3

Date Requested : 03-18-2024 12:15 PM

Received : 03-18-2024 02:23 PM

Test	Result	Unit
------	--------	------

## Routine Fecalysis

Date of Collection 03-18-24  
Time of Collection 2:03 PM


## Physical Exam


Color BROWN  
Consistency SEMI FORMED

## Microscopic Examination

White Blood Cell NONE SEEN  
Red Blood Cell NONE SEEN  
Ova & Parasite NO INTESTINAL  
PARASITE SEEN

**NOTE :** \*PAB Accredited test/s.  
The results are best interpreted by a healthcare professional and are not intended to be used as the sole means for diagnosis or management.  
Specimen rechecked, result/s verified.

CM:   
ALBA, LARA PATRICIA  
Lic. # 0107611

  
LUNNAY, JANICE T.  
Lic. # 0070067

  
ML PINEDA-SANTOS, MD, FPSP  
Lic. # 0078301

REGISTERED MEDICAL TECHNOLOGIST

QUALITY CONTROL

PATHOLOGIST

\*\* Report Electronically Signed Out \*\*

HPD

## PATIENT CUMULATIVE RESULTS

**Name :** SORIANO, JOAQUIN ZAKI BAGUNA  
**PID :** AN044154

**Age :** 22  
**Sex :** Male

**Page :** 1 of 2

TEST	SI UNIT	03-18-2024 12:15 PM 2483009447	02-25-2023 11:18 AM 2383005659			
<b>CLINICAL MICROSCOPY</b>						
<b>Urinalysis</b>						
Date of Collection		03-18-24	02-25-23			
Time of Collection		2:03 PM	11:36 AM			
<b>Physical / Macroscopic</b>						
Color		DYELow	DYELow			
Transparency		CLEAR	CLEAR			
<b>Urine Chemical</b>						
Sp. Gravity		1.025	1.015			
pH		5.00	5.00			
Protein		+	NEG			
Glucose		NEG	NEG			
Bilirubin		NEG	NEG			
Blood (ERY/Hb)		NEG	NEG			
Leukocytes		NEG	NEG			
Nitrite		NEG	NEG			
Urobilinogen		NEG	NEG			
Ketone		NEG	NEG			
<b>Microscopic</b>						
RBC	/hpf	NONE.				
WBC	/hpf	NONE.				
Bacteria		FEW				
<b>CAST</b>						
<b>Routine Fecalalysis</b>						
Date of Collection		03-18-24	02-25-23			
Time of Collection		2:03 PM	9:00 AM			
<b>Physical Exam</b>						
Color		BROWN	BROWN			
Consistency		SEMIF	SEMIF			
<b>Microscopic Examination</b>						
White Blood Cell	/hpf	NOSEEN	NOSEEN			
Red Blood Cell	/hpf	NOSEEN	NOSEEN			
Ova & Parasite		NIPS	NIPS			
<b>HEMATOLOGY</b>						
<b>CBC and Platelet</b>						
White Blood Cells	X10^9/L	6.79	5.58			
Red Blood Cells	X10^12/L	5.37	5.30			
Hemoglobin	g/L	155.00	152.00			
Hematocrit	Vol.Fraction	0.45	0.45			

**LEGEND :**      **PROC - PROCESSING**      **PEN - PENDING**      **SR - SCHEDULED RUNNING**

\*\* Report Electronically Signed Out \*\*

## PATIENT CUMULATIVE RESULTS

**Name :** SORIANO, JOAQUIN ZAKI BAGUNA  
**PID :** AN044154

**Age :** 22  
**Sex :** Male

**Page :** 2 of 2

TEST	SI UNIT	03-18-2024 12:15 PM 2483009447	02-25-2023 11:18 AM 2383005659				
Mean Corpuscular Volume	fL	84.50	85.50				
Mean Corpuscular Hb	pg	28.90	28.70				
Mean Corpuscular Hb Conc.	%	34.10	33.60				
RBC Distribution Width	%	12.20	12.30				
Platelet Count	X10^9/L	310.00	272.00				
Mean Platelet Volume	fL	9.30	8.70				
<b>Differential Count</b>							
Neutrophils	%	42.80	45.80				
Lymphocytes	%	41.50	38.50				
Monocyte	%	9.30	11.60				
Eosinophil	%	5.40	3.20				
Basophil	%	1.00	0.90				

END OF REPORT. PRINTED AT 04-07-2024 01:04

**LEGEND :**      **PROC - PROCESSING**      **PEN - PENDING**      **SR - SCHEDULED RUNNING**

\*\* Report Electronically Signed Out \*\*