

Test Case ID: 001

Description:

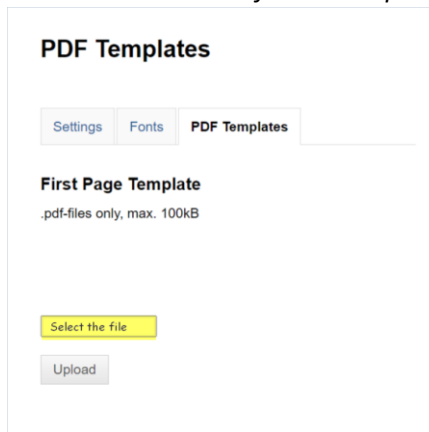
Upload the file on PDF Templates Tab

Pre-Conditions:

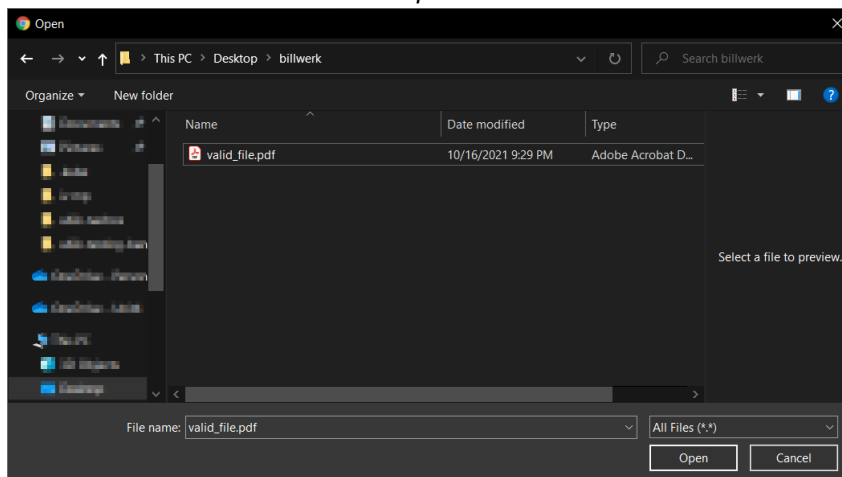
1. Download attached files (see Checklist/Test Data)
2. Open app, log in and navigate to PDF Templates and select the PDF Templates tab

Steps:

1. Click on *Select the file* field. *Open file* dialog should appear.



2. Select the file and click on the *Open* button



3. Verify that the correct file name is presented on the PDF Templates tab
4. Click on the **Upload** button

Test Case ID: 002**Description:**

Upload button is active only after the file has been selected

Pre-Conditions:

Open app, log in and navigate to PDF Templates and select the PDF Templates tab

PDF Templates**Steps:**

1. Click on the *Upload* button
2. Verify that button is disabled and no action takes place

Post-Conditions:

1. Button is disabled

Test Case ID: 003

Description:

File is not selected when open file action is cancelled

Pre-Conditions:

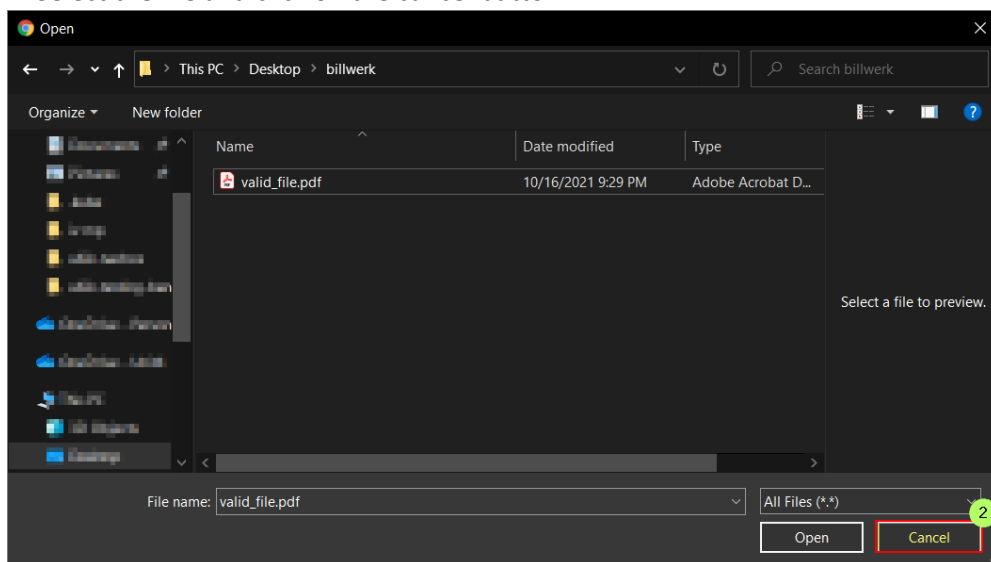
Open app, log in and navigate to PDF Templates and select the PDF Templates tab

PDF Templates



Steps:

1. Click on the *Select the file* button
2. Select the file and click on the cancel button



Post-Conditions:

1. File was not selected – *Select the file* field is empty