



BERITA ACARA SERAH TERIMA BARANG

Pada Hari Sabtu Tanggal 23 Bulan 07 Tahun 2022
Bahwa yang bertanda tangan di bawah ini telah melakukan serah terima barang berdasarkan

Dokumen	: IBS-WHO-XAP-TUPD-07-2022-00023
Nama Site	: PAP 7537 SATORAM (power)
Nama Proyek	: BAKTI
Jumlah & jenis kendaraan	: 000 LUSBAK
Vol/Berat/Colli	:
Mode Transportasi	: DARAT

Pelaksanaan Pengiriman

Langsung Ke site : _____ Menginap di site sejak tanggal _____
Relokasi/Di alihkan alasannya : _____
Di Kembalikan Ke Gudang, Alasannya : _____
Di Simpan sementara, sejak tanggal : _____

Kondisi Kemasan/Peti/Karton/Kardus ☒ Baik ☐ Rusak

Jumlah & Jenis Barang Sesuai Dengan Dokumen ☒ Ya ☐ Tidak

Keterangan Lain : _____

Demikian Berita acara ini di buat dengan sebenarnya dan untuk di penggunaan sebagai mana mestinya.

Mengetahui

PT. INFRASTRUKTUR BISNIS
SEJAHTERA



Nama :
Tanggal :
No Telp :

Menyerahkan



Nama : Fit
Tanggal : 23/07/22
No Telp :

Transportasi



Nama : Anton
Tanggal : 22/7/22
No Telp : 081344545322

Penerima








Nama : Anton
Tanggal : 22/7/22
No Telp :

DELIVERY NOTE

PT Infrastruktur Bisnis Sejahtera (IBS) Jayapura, Entrop, Jayapura Sel., Kota Jayapura, Papua 99221		Order Number : 20220723/Out/YP001/0001 Request Number : 2022/07/22 Order Date : 2022-07-23 Delivery Date :	
Project Name : BAKTI		WO No : IBS-WHO-JAP-TOPO-07-2022-00013 PO No : -	
Site ID : PAP7537 Site Name : SOHORAM-POWER Address : YALIMO, PAPUA, INDONESIA		Site WBS : - MOT : CDD LOSBAK Vendor : GRIT PAPUA	

NO	PRODUCT CODE	MATERIAL NAME	UOM	QTY	REMARK
1	PWR-BTR-CBN	ZXDUPA-WR12(V2.6R03M13) Outdoor	Set	1	
2	PWR-SCC-CBN	BC8910 cabinet system	Set	1	
3	PWR-ACC	Power Accessories (Cable, Skun, etc)	Set	1	
4	PWR-ACC-INV-1	Acc Box, Conector Panel Surya, Baut Set, Accessories Tiang Gelagar	Set	1	
5	PWR-ACC-INV-CBL-1	Kabel DC, 6 mm ² (100m)	Set	1	
6	PWR-ACC-INV-CBL-2	Kabel NYAF 10 mm ² (40M)	Set	1	
7	PWR-ACC-INV-CBL-3	Kabel NYAF 25 mm ² (20M)	Set	1	
8	PWR-PS-SPU310MP	Panel Surya Merk iSolar Poly	Pieces	15	
9	PWR-SUPP-RAIL	Rail Aluminium, Panjang 2.6M (12 Pcs)	Set	1	
10	PWR-ACC-1	Angkur M16x700x100mm, HDG (24 Pcs)	Set	1	
11	PWR-ACC-5	L-Foot, HDG (18 Pcs)	Set	1	
12	PWR-CB31	Combiner Box, Mersen, Tipe 3 in - 1 Out	Set	1	
13	PWR-CB21	Combiner Box, Mersen, Tipe 2 in - 1 Out	Set	1	
14	PWR-TIANGPENDEK	Tiang Penyangga Pendek, Besi IWF 150x75x5x7, Panjang 1995mm, HDG (3 Bar)	Set	1	
15	PWR-TIANGPANJANG	Tiang Penyangga Panjang, Besi IWF 150x75x5x7, Panjang 2612mm, HDG (3 bar)	Set	1	
16	PWR-TIANGGELAGAR	Tiang Gelagar, Besi IWF 150x75x5x7, Panjang 3000mm, HDG (6 bar)	Set	1	
17	PWR-CB	Combiner Box, Besi Support (4 Pcs)	Set	1	
18	PWR-ADP-1	Combiner Adaptor (inverter, Mikrotik, DC Coverter)	Set	1	
19	BTS-CCTV-NVR-1	NVR	BOX	1	
20	PWRCCTVACCIM1	METAL TUBE WITH PVC SURFACE 60 METERS	Meter	1	

Note

Checker	Receiver	Driver	Supervisor
 Full Name : ASDA Company : ASDA Date : 22/07/22	 Full Name : Anfer Company : GRIT PAPUA Date : 22/7/22	 Full Name : MUH ZAIRUL Company : Date :	  Full Name : Company : Date : 22/07/22

Order - OUTBOUND WAREHOUSE JAYAPURA
TEL: 0900-140-0000-01-2002-00013

15-00000-110-0000-01-0000-0000

1.6/07/2022

VALUING

PARTIAL SUMMARY

DH3

Material Code (Material)		Material Name	Description	Qty	Unit	Weight (kg)	Price (Rp)	Notes
BASEFRAME	ASB-1	TOWER BASEFRAME (M)	1 Set	0.43054	318.5			
BASEFRAME	ASB-2	TOWER BASEFRAME (M)	1 Set	0.17735	194			
BASEFRAME	ASB-3	TOWER BASEFRAME (M)	1 Set	1.141814	487.6			
BASEFRAME	ASB-4	TOWER BASEFRAME (M)	1 Set	0.128225	162.4			
BASEFRAME	ASB-5	TOWER BASEFRAME (M)	1 Set	0.048844	31.1			
BASEFRAME	ASB-6	TOWER BASEFRAME (M)	1 Set	0.008111	59.8			
BASEFRAME	ASB-7	TOWER BASEFRAME (M)	1 Set	1.171873	108.3			
BASEFRAME	ASB-8	TOWER BASEFRAME (M)	1 Set	0.891075	108.3			
BASEFRAME	ASB-9	TOWER BASEFRAME (M)	1 Set	0.891075	108.3			
BASEFRAME	ASB-10	TOWER BASEFRAME (M)	1 Set	0.891075	108.3			
BASEFRAME	ASB-11	TOWER BASEFRAME (M)	1 Set	0.891075	108.3			
BASEFRAME	ASB-12	TOWER BASEFRAME (M)	1 Set	0.891075	108.3			
BASEFRAME	ASB-13	TOWER BASEFRAME (M)	1 Set	0.891075	108.3			
BASEFRAME	ASB-14	TOWER BASEFRAME (M)	1 Set	0.891075	108.3			
BASEFRAME	ASB-15	TOWER BASEFRAME (M)	1 Set	0.891075	108.3			
BASEFRAME	ASB-16	TOWER BASEFRAME (M)	1 Set	0.891075	108.3			
BASEFRAME	ASB-17	TOWER BASEFRAME (M)	1 Set	0.891075	108.3			
BASEFRAME	ASB-18	TOWER BASEFRAME (M)	1 Set	0.891075	108.3			
BASEFRAME	ASB-19	TOWER BASEFRAME (M)	1 Set	0.891075	108.3			
BASEFRAME	ASB-20	TOWER BASEFRAME (M)	1 Set	0.891075	108.3			
BASEFRAME	ASB-21	TOWER BASEFRAME (M)	1 Set	0.891075	108.3			
BASEFRAME	ASB-22	TOWER BASEFRAME (M)	1 Set	0.891075	108.3			
BASEFRAME	ASB-23	TOWER BASEFRAME (M)	1 Set	0.891075	108.3			
BASEFRAME	ASB-24	TOWER BASEFRAME (M)	1 Set	0.891075	108.3			
BASEFRAME	ASB-25	TOWER BASEFRAME (M)	1 Set	0.891075	108.3			
BASEFRAME	ASB-26	TOWER BASEFRAME (M)	1 Set	0.891075	108.3			
BASEFRAME	ASB-27	TOWER BASEFRAME (M)	1 Set	0.891075	108.3			
BASEFRAME	ASB-28	TOWER BASEFRAME (M)	1 Set	0.891075	108.3			
BASEFRAME	ASB-29	TOWER BASEFRAME (M)	1 Set	0.891075	108.3			
BASEFRAME	ASB-30	TOWER BASEFRAME (M)	1 Set	0.891075	108.3			
BASEFRAME	ASB-31	TOWER BASEFRAME (M)	1 Set	0.891075	108.3			
BASEFRAME	ASB-32	TOWER BASEFRAME (M)	1 Set	0.891075	108.3			
BASEFRAME	ASB-33	TOWER BASEFRAME (M)	1 Set	0.891075	108.3			
BASEFRAME	ASB-34	TOWER BASEFRAME (M)	1 Set	0.891075	108.3			
BASEFRAME	ASB-35	TOWER BASEFRAME (M)	1 Set	0.891075	108.3			
BASEFRAME	ASB-36	TOWER BASEFRAME (M)	1 Set	0.891075	108.3			
BASEFRAME	ASB-37	TOWER BASEFRAME (M)	1 Set	0.891075	108.3			
BASEFRAME	ASB-38	TOWER BASEFRAME (M)	1 Set	0.891075	108.3			
BASEFRAME	ASB-39	TOWER BASEFRAME (M)	1 Set	0.891075	108.3			
BASEFRAME	ASB-40	TOWER BASEFRAME (M)	1 Set	0.891075	108.3			
BASEFRAME	ASB-41	TOWER BASEFRAME (M)	1 Set	0.891075	108.3			
BASEFRAME	ASB-42	TOWER BASEFRAME (M)	1 Set	0.891075	108.3			
BASEFRAME	ASB-43	TOWER BASEFRAME (M)	1 Set	0.891075	108.3			
BASEFRAME	ASB-44	TOWER BASEFRAME (M)	1 Set	0.891075	108.3			
BASEFRAME	ASB-45	TOWER BASEFRAME (M)	1 Set	0.891075	108.3			
BASEFRAME	ASB-46	TOWER BASEFRAME (M)	1 Set	0.891075	108.3			
BASEFRAME	ASB-47	TOWER BASEFRAME (M)	1 Set	0.891075	108.3			
BASEFRAME	ASB-48	TOWER BASEFRAME (M)	1 Set	0.891075	108.3			
BASEFRAME	ASB-49	TOWER BASEFRAME (M)	1 Set	0.891075	108.3			
BASEFRAME	ASB-50	TOWER BASEFRAME (M)	1 Set	0.891075	108.3			
BASEFRAME	ASB-51	TOWER BASEFRAME (M)	1 Set	0.891075	108.3			
BASEFRAME	ASB-52	TOWER BASEFRAME (M)	1 Set	0.891075	108.3			
BASEFRAME	ASB-53	TOWER BASEFRAME (M)	1 Set	0.891075	108.3			
BASEFRAME	ASB-54	TOWER BASEFRAME (M)	1 Set	0.891075	108.3			
BASEFRAME	ASB-55	TOWER BASEFRAME (M)	1 Set	0.891075	108.3			
BASEFRAME	ASB-56	TOWER BASEFRAME (M)	1 Set	0.891075	108.3			
BASEFRAME	ASB-57	TOWER BASEFRAME (M)	1 Set	0.891075	108.3			
BASEFRAME	ASB-58	TOWER BASEFRAME (M)	1 Set	0.891075	108.3			
BASEFRAME	ASB-59	TOWER BASEFRAME (M)	1 Set	0.891075	108.3			
BASEFRAME	ASB-60	TOWER BASEFRAME (M)	1 Set	0.891075	108.3			
BASEFRAME	ASB-61	TOWER BASEFRAME (M)	1 Set	0.891075	108.3			
BASEFRAME	ASB-62	TOWER BASEFRAME (M)	1 Set	0.891075	108.3			
BASEFRAME	ASB-63	TOWER BASEFRAME (M)	1 Set	0.891075	108.3			
BASEFRAME	ASB-64	TOWER BASEFRAME (M)	1 Set	0.891075	108.3			
BASEFRAME	ASB-65	TOWER BASEFRAME (M)	1 Set	0.891075	108.3			
BASEFRAME	ASB-66	TOWER BASEFRAME (M)	1 Set	0.891075	108.3			
BASEFRAME	ASB-67	TOWER BASEFRAME (M)	1 Set	0.891075	108.3			
BASEFRAME	ASB-68	TOWER BASEFRAME (M)	1 Set	0.891075	108.3			
BASEFRAME	ASB-69	TOWER BASEFRAME (M)	1 Set	0.891075	108.3			
BASEFRAME	ASB-70	TOWER BASEFRAME (M)	1 Set	0.891075	108.3			
BASEFRAME	ASB-71	TOWER BASEFRAME (M)	1 Set	0.891075	108.3			
BASEFRAME	ASB-72	TOWER BASEFRAME (M)	1 Set	0.891075	108.3			
BASEFRAME	ASB-73	TOWER BASEFRAME (M)	1 Set	0.891075	108.3			
BASEFRAME	ASB-74	TOWER BASEFRAME (M)	1 Set	0.891075	108.3			
BASEFRAME	ASB-75	TOWER BASEFRAME (M)	1 Set	0.891075	108.3			
BASEFRAME	ASB-76	TOWER BASEFRAME (M)	1 Set	0.891075	108.3			
BASEFRAME	ASB-77	TOWER BASEFRAME (M)	1 Set	0.891075	108.3			
BASEFRAME	ASB-78	TOWER BASEFRAME (M)	1 Set	0.891075	108.3			
BASEFRAME	ASB-79	TOWER BASEFRAME (M)	1 Set	0.891075	108.3			
BASEFRAME	ASB-80	TOWER BASEFRAME (M)	1 Set	0.891075	108.3			
BASEFRAME	ASB-81	TOWER BASEFRAME (M)	1 Set	0.891075	108.3			
BASEFRAME	ASB-82	TOWER BASEFRAME (M)	1 Set	0.891075	108.3			
BASEFRAME	ASB-83	TOWER BASEFRAME (M)	1 Set	0.891075	108.3			
BASEFRAME	ASB-84	TOWER BASEFRAME (M)	1 Set	0.891075	108.3			
BASEFRAME	ASB-85	TOWER BASEFRAME (M)	1 Set	0.891075	108.3			
BASEFRAME	ASB-86	TOWER BASEFRAME (M)	1 Set	0.891075	108.3			
BASEFRAME	ASB-87	TOWER BASEFRAME (M)	1 Set	0.891075	108.3			
BASEFRAME	ASB-88	TOWER BASEFRAME (M)	1 Set	0.891075	108.3			
BASEFRAME	ASB-89	TOWER BASEFRAME (M)	1 Set	0.891075	108.3			
BASEFRAME	ASB-90	TOWER BASEFRAME (M)	1 Set	0.891075	108.3			
BASEFRAME	ASB-91	TOWER BASEFRAME (M)	1 Set	0.891075	108.3			
BASEFRAME	ASB-92	TOWER BASEFRAME (M)	1 Set	0.891075	108.3			
BASEFRAME	ASB-93	TOWER BASEFRAME (M)	1 Set	0.891075	108.3			
BASEFRAME	ASB-94	TOWER BASEFRAME (M)	1 Set	0.891075	108.3			
BASEFRAME	ASB-95	TOWER BASEFRAME (M)	1 Set	0.891075	108.3			
BASEFRAME	ASB-96	TOWER BASEFRAME (M)	1 Set	0.891075	108.3			
BASEFRAME	ASB-97	TOWER BASEFRAME (M)	1 Set	0.891075	108.3			
BASEFRAME	ASB-98	TOWER BASEFRAME (M)	1 Set	0.891075	108.3			
BASEFRAME	ASB-99	TOWER BASEFRAME (M)	1 Set	0.891075	108.3			
BASEFRAME	ASB-100	TOWER BASEFRAME (M)	1 Set	0.891075	108.3			
BASEFRAME	ASB-101	TOWER BASEFRAME (M)	1 Set	0.891075	108.3			
BASEFRAME	ASB-102	TOWER BASEFRAME (M)	1 Set	0.891075	108.3			
BASEFRAME	ASB-103	TOWER BASEFRAME (M)	1 Set	0.891075	108.3			
BASEFRAME	ASB-104	TOWER BASEFRAME (M)	1 Set	0.891075	108.3			
BASEFRAME	ASB-105	TOWER BASEFRAME (M)	1 Set	0.891075	108.3			
BASEFRAME	ASB-106	TOWER BASEFRAME (M)	1 Set	0.891075	108.3			
BASEFRAME	ASB-107	TOWER BASEFRAME (M)	1 Set	0.891075	108.3			
BASEFRAME	ASB-108	TOWER BASEFRAME (M)	1 Set	0.891075	108.3			
BASEFRAME	ASB-109	TOWER BASEFRAME (M)	1 Set	0.891075	108.3			
BASEFRAME	ASB-110	TOWER BASEFRAME (M)	1 Set	0.891075	108.3			
BASEFRAME	ASB-111	TOWER BASEFRAME (M)	1 Set	0.891075	108.3			
BASEFRAME	ASB-112	TOWER BASEFRAME (M)	1 Set	0.891075	108.3			
BASEFRAME	ASB-113	TOWER BASEFRAME (M)	1 Set	0.891075	108.3			
BASEFRAME	ASB-114	TOWER BASEFRAME (M)	1 Set	0.891075	108.3			
BASEFRAME	ASB-115	TOWER BASEFRAME (M)	1 Set	0.891075	108.3			
BASEFRAME	ASB-116	TOWER BASEFRAME (M)	1 Set	0.891075	108.3			
BASEFRAME	ASB-117	TOWER BASEFRAME (M)	1 Set	0.891075	108.3			
BASEFRAME	ASB-118	TOWER BASEFRAME (M)	1 Set	0.891075	108.3			
BASEFRAME	ASB-119	TOWER BASEFRAME (M)	1 Set	0.891075	108.3			
BASEFRAME	ASB-120	TOWER BASEFRAME (M)	1 Set	0.891075	108.3			
BASEFRAME	ASB-121	TOWER BASEFRAME (M)	1 Set	0.891075	108.3			
BASEFRAME	ASB-122	TOWER BASEFRAME (M)	1 Set	0.891075	108.3			
BASEFRAME	ASB-123	TOWER BASEFRAME (M)	1 Set	0.891075	108.3			
BASEFRAME	ASB-124	TOWER BASEFRAME (M)	1 Set	0.891075	108.3			
BASEFRAME	ASB-125	TOWER BASEFRAME (M)	1 Set	0.891075	108.3			
BASEFRAME	ASB-126	TOWER BASEFRAME (M)	1 Set	0.891075	108.3			
BASEFRAME	ASB-127	TOWER BASEFRAME (M)	1 Set	0.891075	108.3			
BASEFRAME	ASB-128	TOWER BASEFRAME (M)	1 Set	0.891075	108.3			
BASEFRAME	ASB-129	TOWER BASEFRAME (M)	1 Set	0.891075	108.3			
BASEFRAME	ASB-130	TOWER BASEFRAME (M)	1 Set	0.891075	108.3			
BASEFRAME	ASB-131	TOWER BASEFRAME (M)	1 Set	0.891075	108.3			
BASEFRAME	ASB-132	TOWER BASEFRAME (M)	1 Set	0.891075	108.3			
BASEFRAME	ASB-133	TOWER BASEFRAME (M)	1 Set	0.891075	108.3			
BASEFRAME	ASB-134	TOWER BASEFRAME (M)	1 Set	0.891075	108.3			
BASEFRAME	ASB-135	TOWER BASEFRAME (M)	1 Set	0.891075	108.3			
BASEFRAME	ASB-136	TOWER BASEFRAME (M)	1 Set	0.891075	108.3			
BASEFRAME	ASB-137	TOWER BASEFRAME (M)	1 Set	0.891075	108.3			
BASEFRAME	ASB-138	TOWER BASEFRAME (M)	1 Set	0.891075	108.3			
BASEFRAME	ASB-139	TOWER BASEFRAME (M)	1 Set	0.891075	108.3			
BASEFRAME	ASB-140	TOWER BASEFRAME (M)	1 Set	0.891075	108.3			
BASEFRAME	ASB-141	TOWER BASEFRAME (M)	1 Set	0.891075	108.3			
BASEFRAME	ASB-142	TOWER BASEFRAME (M)	1 Set	0.891075	108.3			
BASEFRAME	ASB-143	TOWER BASEFRAME (M)	1 Set	0.891075	108.3			
BASEFRAME	ASB-144	TOWER BASEFRAME (M)	1 Set	0.891075	108.3			
BASEFRAME	ASB-145	TOWER BASEFRAME (M)	1 Set	0.891075	108.3			
BASEFRAME	ASB-146	TOWER BASEFRAME (M)	1 Set	0.891075	108.3			
BASEFRAME	ASB-147	TOWER BASEFRAME (M)	1 Set	0.891075	108.3			
BASEFRAME	ASB-148	TOWER BASEFRAME (M)	1 Set	0.891075	108.3			
BASEFRAME	ASB-149	TOWER BASEFRAME (M)	1 Set	0.891075	108.3			
BASEFRAME	ASB-150	TOWER BASEFRAME (M)	1 Set	0.891075	108.3			
BASEFRAME	ASB-151	TOWER BASEFRAME (M)	1 Set	0.891075	108.3			
BASEFRAME	ASB-152	TOWER BASEFRAME (M)	1 Set	0.891075	108.3			
BASEFRAME	ASB-153	TOWER BASEFRAME (M)	1 Set	0.891075	108.3			
BASEFRAME	ASB-154	TOWER BASEFRAME (M)	1 Set	0.891075	108.3			
BASEFRAME	ASB-155	TOWER BASEFRAME (M)	1 Set	0.891075	108.3			
BASEFRAME	ASB-156	TOWER BASEFRAME (M)	1 Set	0.891075	108.3			
BASEFRAME	ASB-157	TOWER BASEFRAME (M)	1 Set	0.891075	108.3			
BASEFRAME	ASB-158	TOWER BASEFRAME (M)	1 Set	0.891075	108.3			
BASEFRAME	ASB-159	TOWER BASEFRAME (M)	1 Set	0.891075	108.3			
BASEFRAME	ASB-160	TOWER BASEFRAME (M)	1 Set	0.891075	108.3			
BASEFRAME	ASB-161	TOWER BASEFRAME (M)	1 Set	0.891075	108.3			
BASEFRAME	ASB-162	TOWER BASEFRAME (M)	1 Set	0.891075	108.3			
BASEFRAME	ASB-163	TOWER BASEFRAME (M)	1 Set	0.891075	108.3			
BASEFRAME	ASB-164	TOWER BASEFRAME (M)	1 Set	0.891075	108.3			
BASEFRAME	ASB-165	TOWER BASEFRAME (M)	1 Set	0.891075	108.3			
BASEFRAME	ASB-166	TOWER BASEFRAME (M)	1 Set	0.891075	108.3			
BASEFRAME	ASB-167	TOWER BASEFRAME (M)	1 Set	0.891075	108.3			
BASEFRAME	ASB-168	TOWER BASEFRAME (M)	1 Set	0.891075	108.3			

Dibuat Oleh

Diketahui: Ciri,

Diketahui Oleh,

Chickadee

Checker

LSP

(IRAN NUGRAHA)
KABUPATEN JAYABU

LIAM NUGRAHA)
MURDERER JAYARIFA

12-10-1918

(Signature)

[Hendra Kurniawan]
SPV Warehouse Papua

SPV Warehouse Papua

21/07
Charter

Checker, 2019

LP,
VRA

