



CEE/GLE 291 Midterm01: Supporting Images (All are 10-by-10 Pixels)


ExamImage01.tif




ExamImage02.tif



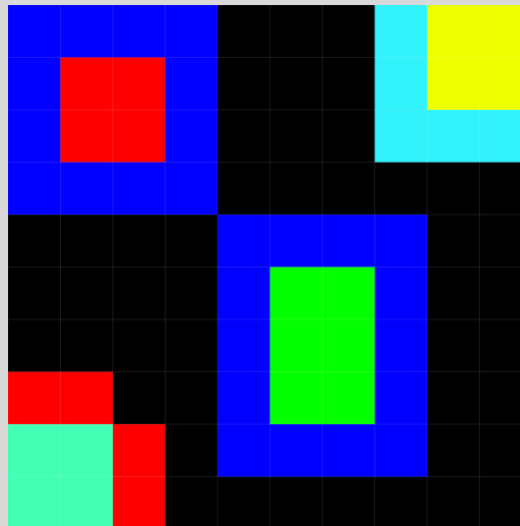
ExamImage03.tif




ExamImage04.tif



ExamImage05.tif



ExamImage06.tif



CEE/GLE 291 Midterm01: Supporting Text Files

SampleDataset00.txt

1	Timestamp,Distance
2	736,50784
3	1249,87207
4	2108,148196
5	2718,195166
6	3455,241597
7	3955,281597
8	4282,304487
9	4829,338948
10	5557,391364
11	6381,458932
12	6854,492042
13	7178,520230
14	7545,542250
15	8165,592470
16	8994,654645
17	9512,690387
18	9927,723172
19	10229,750352
20	10881,799904
21	11579,851556

SampleDataset01.txt

1	Category,Value1,Value2,Value3
2	C,6.4,3.3,5.3
3	A,3.3,6.5,2.8
4	C,6.1,8.5,7.3
5	A,5.3,2.6,2.5
6	A,3.4,5.2,4.7
7	H,2.8,5.5,4.1
8	C,4.9,4.9,2.8
9	D,5.9,5,4.8
10	B,8.5,8.7,7.4
11	C,7,3.4,3
12	C,4,7,3.4
13	B,8.7,8.4,7.5
14	E,5.1,7.9,6.1
15	E,7.2,3.3,2.5
16	E,6.7,8.1,6.2
17	D,3.6,5.6,6.8
18	E,3,8.7,8
19	E,2.9,8,3.8
20	C,8.2,3.2,7.9
21	G,2.9,4.1,2.8
22	E,5.6,7.9,7.6
23	A,4.1,5.5,6.3
24	A,3.8,4.5,3.3
25	D,4.6,7.6,4.1
26	B,4.2,6.6,2.5
27	C,3.5,7,6.8
28	E,5.4,4.5,8.3
29	A,7.6,8.4,6.4
30	G,8.2,7.5,8.5
31	F,4.3,4.8,7.1
32	F,6.9,2.8,3.4
33	A,5.3,6.9,5.9

SampleDataset02.txt

1	FirstName,LastName,Age
2	Lurline,Noar,27
3	Deloris,Reiber,32
4	Garfield,Pauletti,59
5	Annie,Somsanith,43
6	Vesta,Garcez,48
7	Roscoe,Hernandez,43
8	Elna,Collin,38
9	Terence,Lasage,26
10	Alva,Kusmierz,38
11	Cliff,Langkau,59
12	Constance,Reska,32
13	Kamila,Garlinger,60
14	Hudson,Jeppsen,36
15	Mabel,Attebury,34
16	Rita,Israelson,40
17	Nellie,Nuval,50
18	Gussie,Bresnan,33
19	Alfredo,Kenerly,45
20	Del,Panuco,56
21	Leta,Guirado,64
22	Haywood,Gerike,65
23	Trista,Metric,43
24	Evangeline,Jaremko,64
25	Izora,Sayadian,56
26	Tanisha,Sebranek,25
27	Lenard,Sternberg,21
28	Lindsey,Maybin,52
29	Hans,Balle,63
30	Kelly,Skidmore,29
31	Hertha,Sedgewick,45
32	Sheila,Laeger,58
33	Missy,Macpeek,64
34	Olga,Cibik,30

Always assume an unknown number of lines...