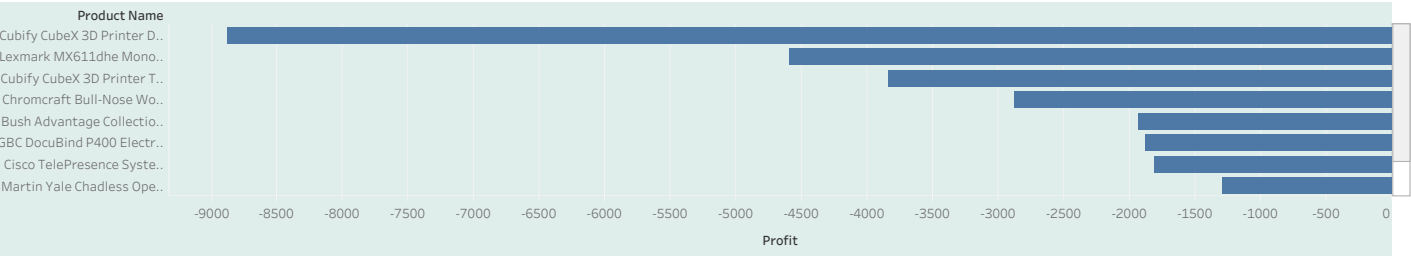


DASHBOARD-Least profitable items

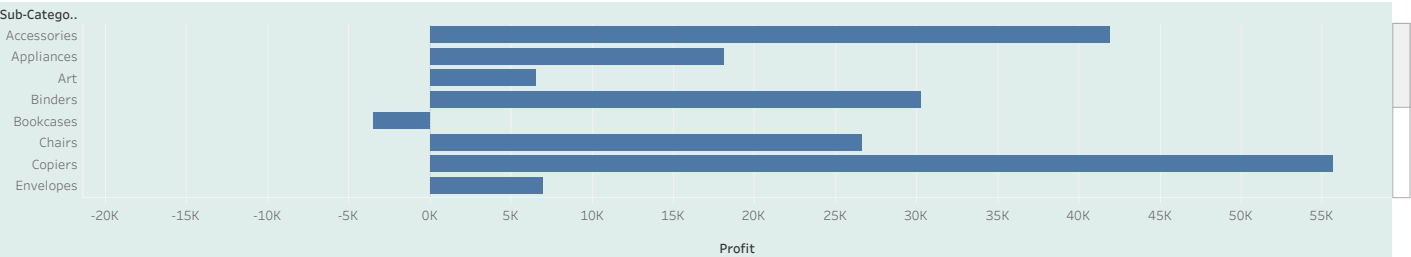
Least profitable item



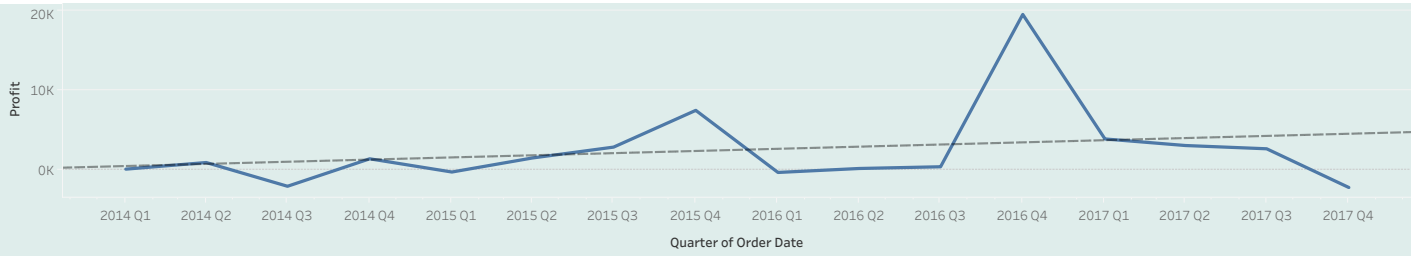
- 1. Select category from dropdown
- 2. Select item
- 3. Select a category

Category
All

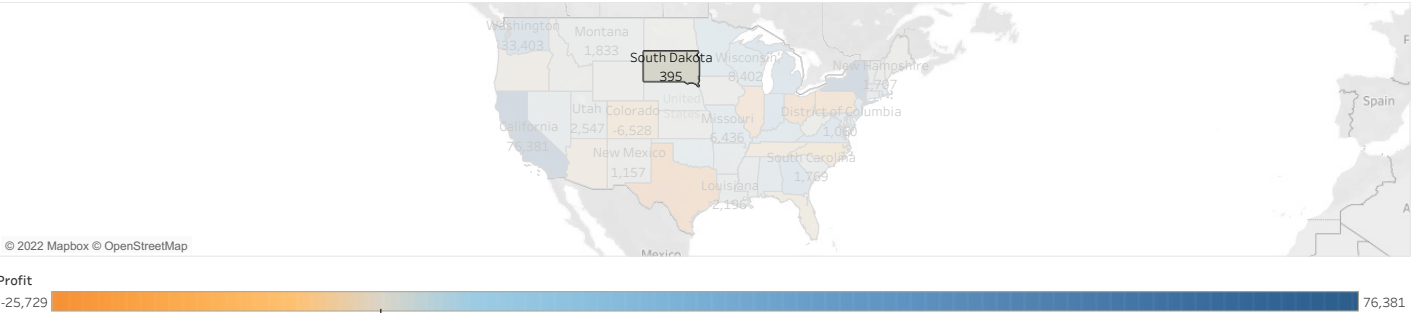
Profit by sub category



Profit over time



Profit by state



sub-category & region profit

Sub-Catego..	Region			
	West	East	Central	South
Accessories	16,485	11,196	7,252	7,005
Appliances	8,261	8,391	-2,639	4,124
Art	2,374	1,900	1,195	1,059
Binders	16,097	11,268	-1,044	3,901
Bookcases	-1,647	-1,168	-1,998	1,339
Chairs	4,028	9,358	6,593	6,612
Copiers	19,327	17,023	15,609	3,659
Envelopes	1,909	1,812	1,778	1,465
Fasteners	275	264	237	174