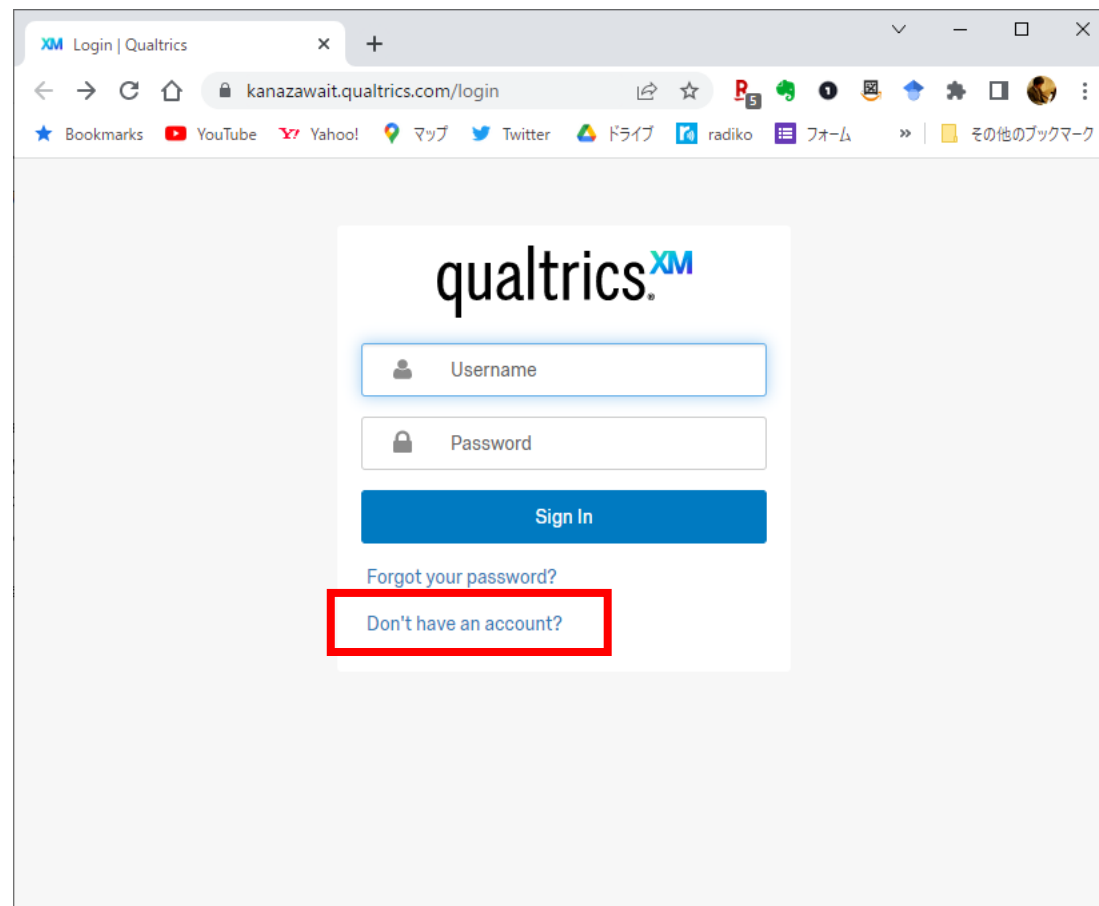
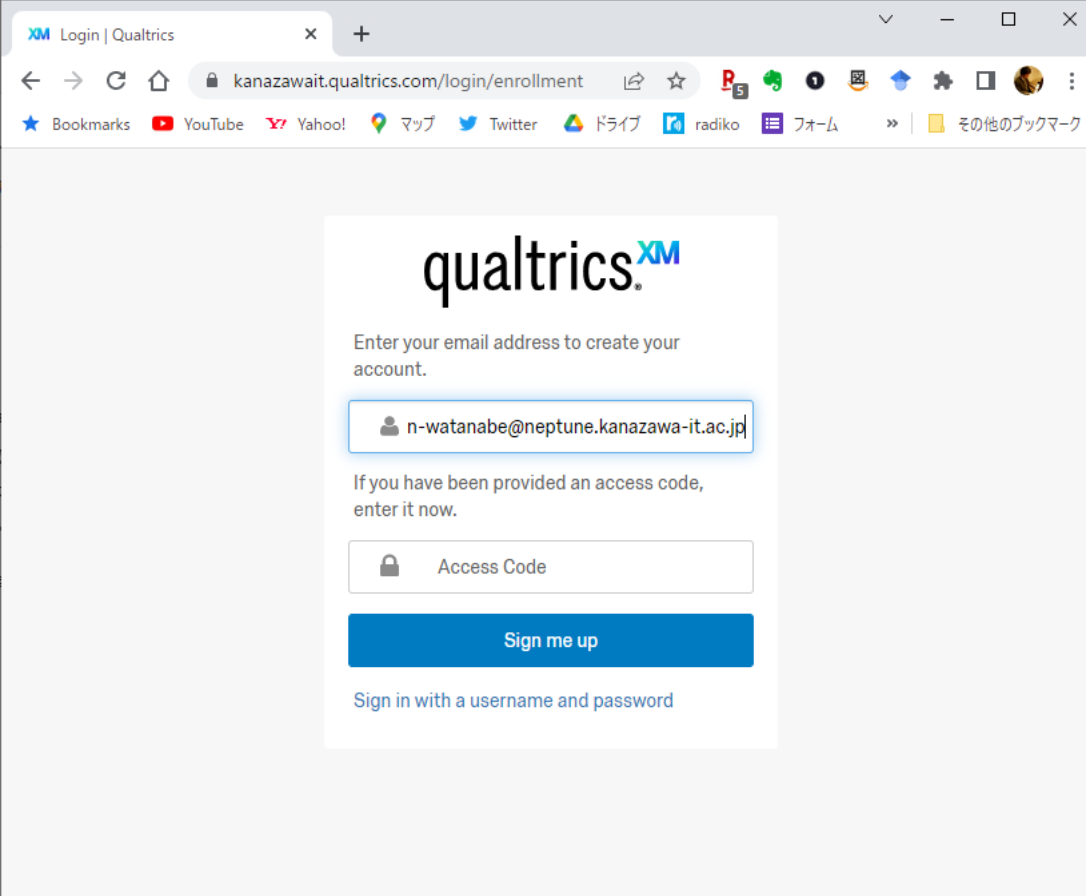


Qualtrics: はじめのアカウント作成



加藤先生から届いた招待メールのURLをクリックすると、この画面が表示される
アカウントを持っていないので、上記の赤い部分をクリック



The screenshot shows a web browser window with the Qualtrics XM login page. The browser's address bar shows the URL `kanazawait.qualtrics.com/login/enrollment`. The page features the Qualtrics XM logo at the top. Below the logo, the text "Enter your email address to create your account." is displayed. A text input field contains the email address `n-watanabe@neptune.kanazawa-it.ac.jp`. Below this, the text "If you have been provided an access code, enter it now." is shown. There is an input field for the "Access Code" with a lock icon. A blue "Sign me up" button is positioned below the access code field. At the bottom, there is a link that says "Sign in with a username and password". The browser's bookmark bar is visible at the top, showing links to Bookmarks, YouTube, Yahoo!, Maps, Twitter, Drive, radiko, and Forums.

qualtrics^{XM}

Enter your email address to create your account.

`n-watanabe@neptune.kanazawa-it.ac.jp`

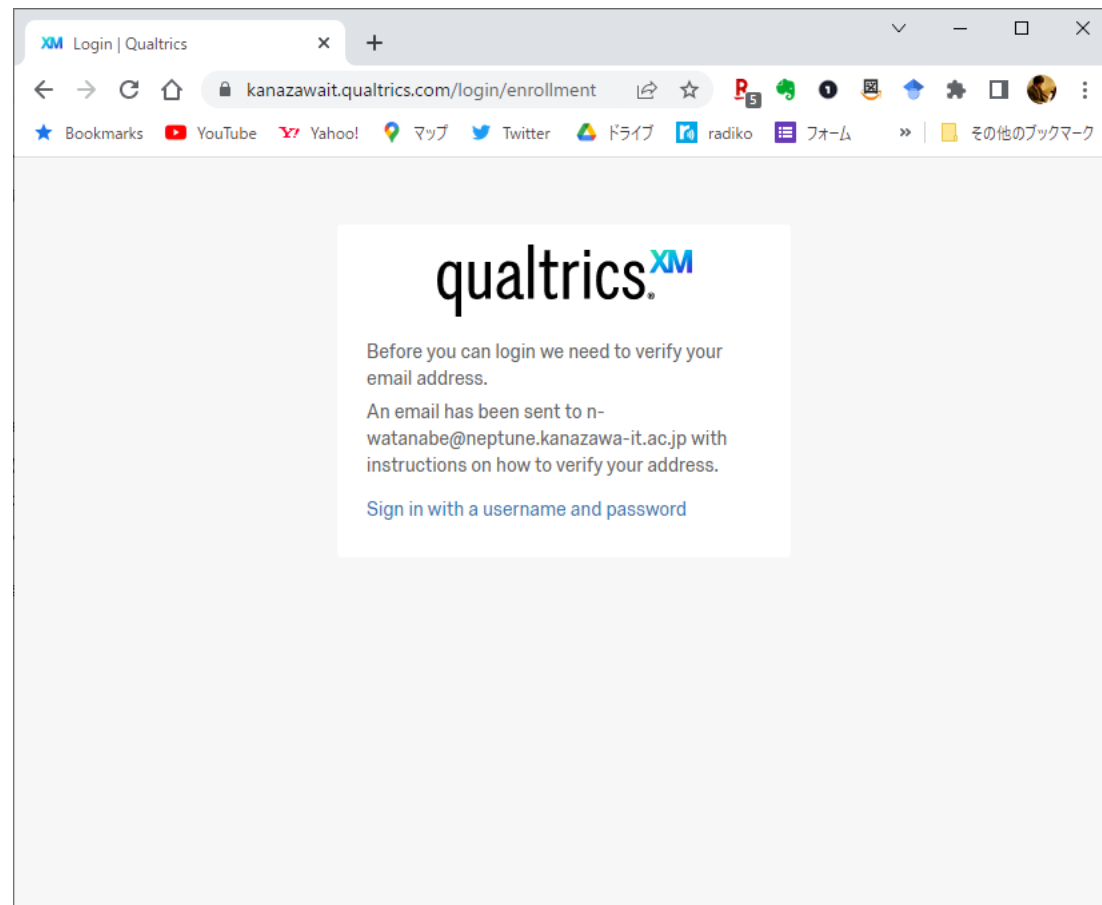
If you have been provided an access code, enter it now.

Access Code

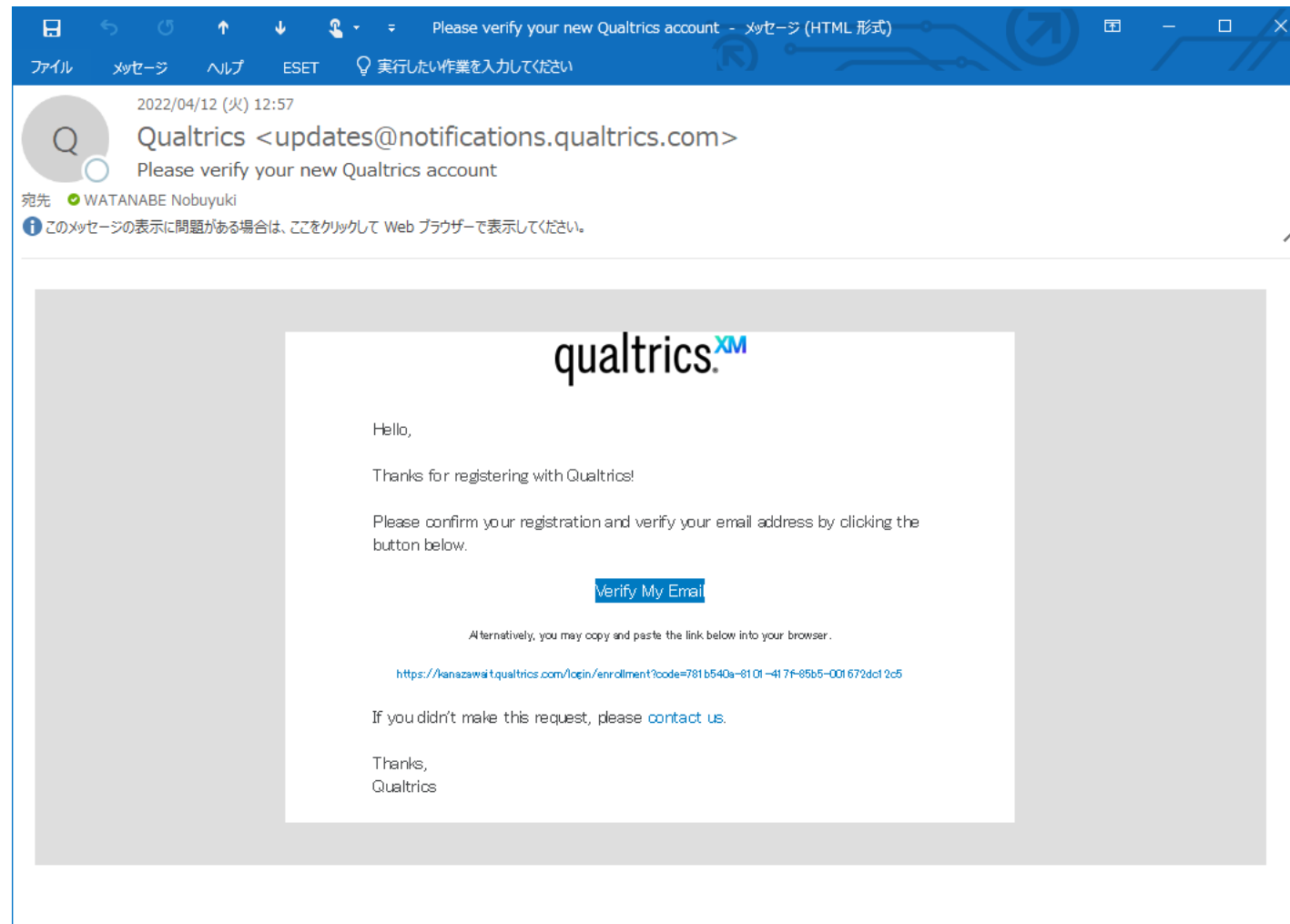
Sign me up

[Sign in with a username and password](#)

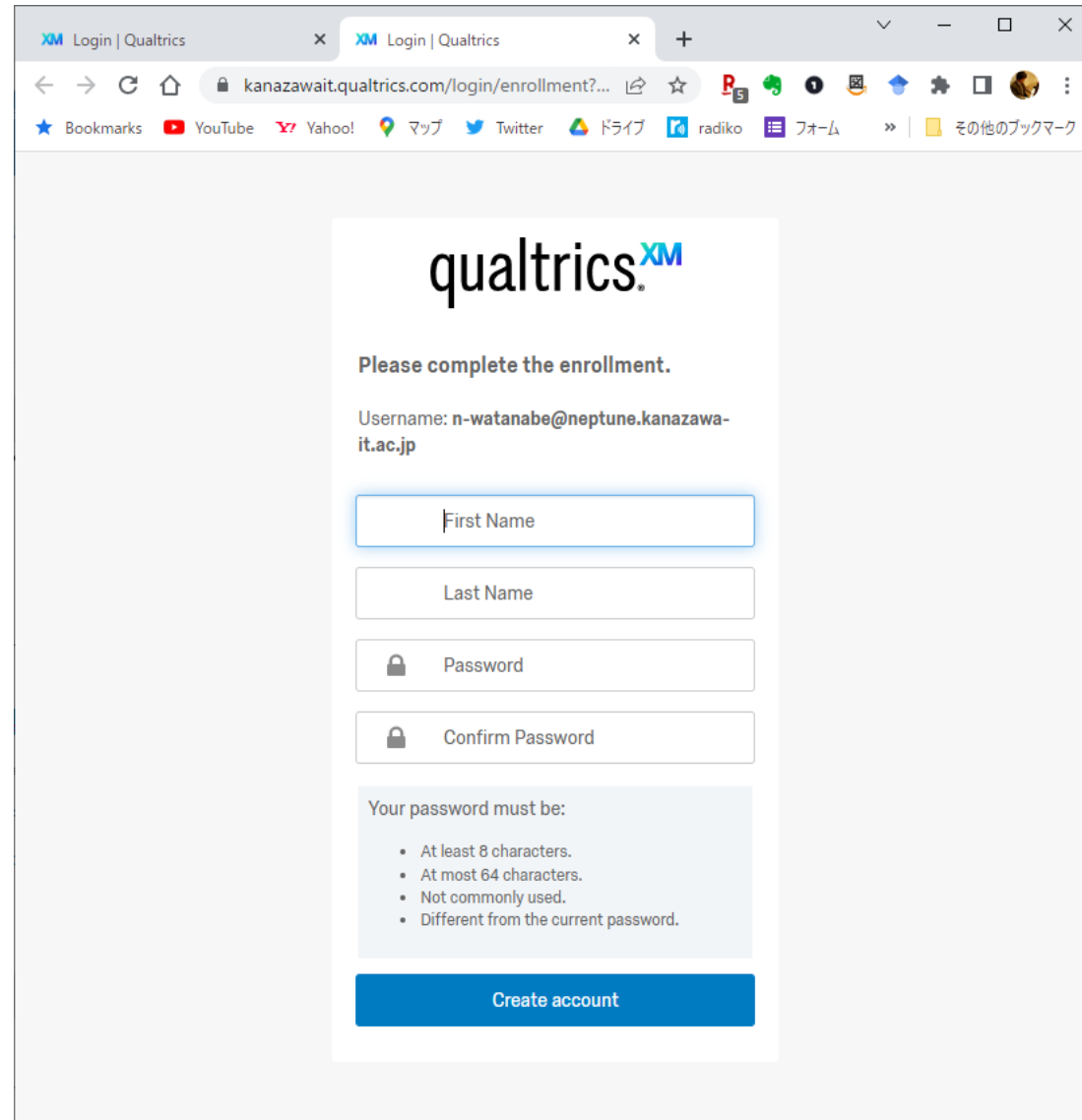
大学のメールアドレスを入力して、Sign me upをクリック



この画面が出て、メールが届く



メールを開いて、Verify My Emailをクリック



The screenshot shows a web browser window with the URL `kanazawait.qualtrics.com/login/enrollment?...`. The page displays the Qualtrics XM logo and a message: "Please complete the enrollment." Below this, the username `n-watanabe@neptune.kanazawa-it.ac.jp` is shown. The form includes four input fields: "First Name", "Last Name", "Password", and "Confirm Password". The "Password" and "Confirm Password" fields have a lock icon on the left. Below the input fields, a section titled "Your password must be:" lists four requirements: "At least 8 characters.", "At most 64 characters.", "Not commonly used.", and "Different from the current password." At the bottom of the form is a blue button labeled "Create account".

qualtrics^{XM}

Please complete the enrollment.

Username: n-watanabe@neptune.kanazawa-it.ac.jp

First Name

Last Name

Password

Confirm Password

Your password must be:

- At least 8 characters.
- At most 64 characters.
- Not commonly used.
- Different from the current password.

Create account

アカウント作成画面が出る

qualtrics^{XM}

Please complete the enrollment.

Username: n-watanabe@neptune.kanazawa-it.ac.jp

Nobuyuki

Watanabe

.....

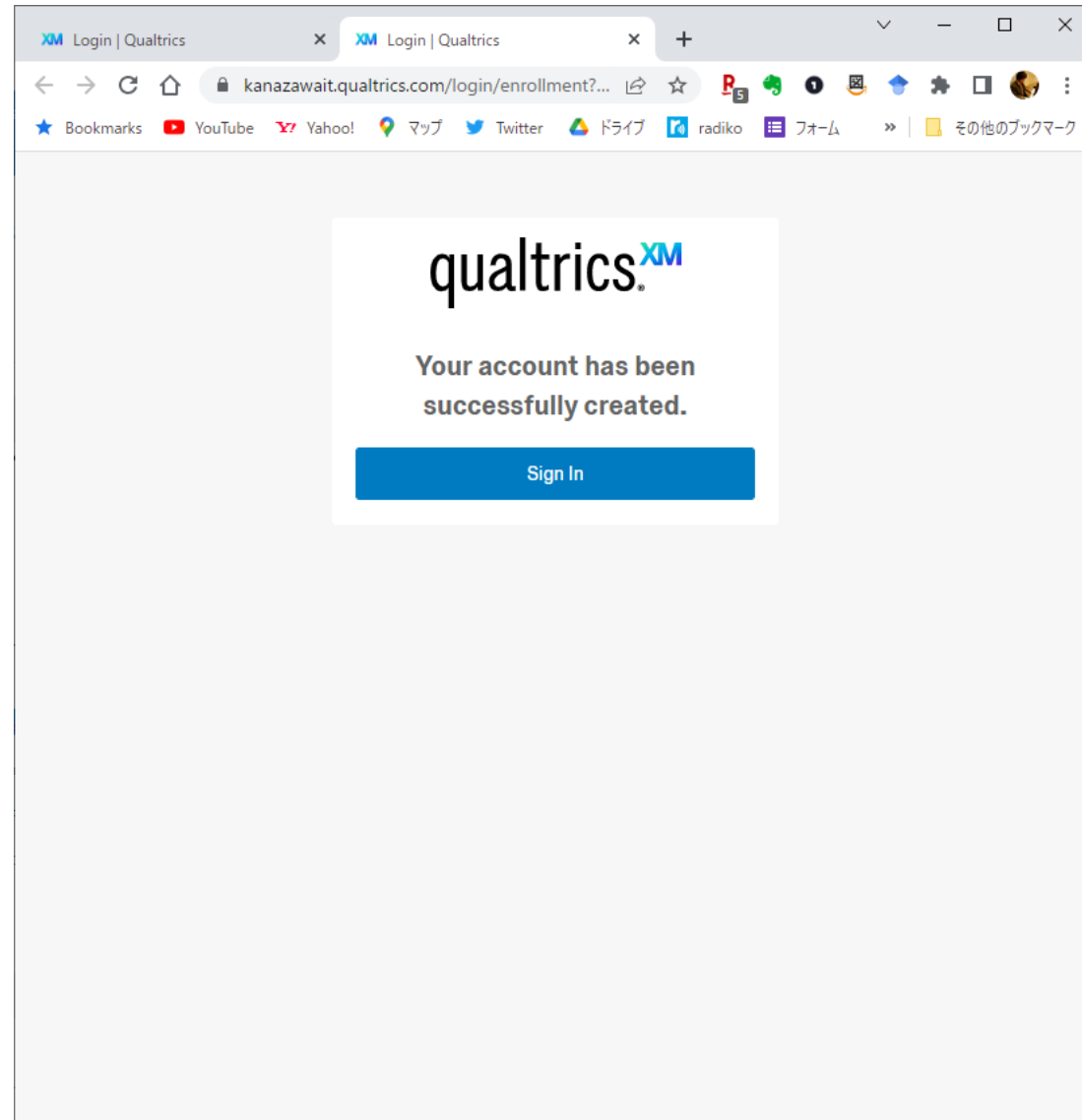
.....

Your password must be:

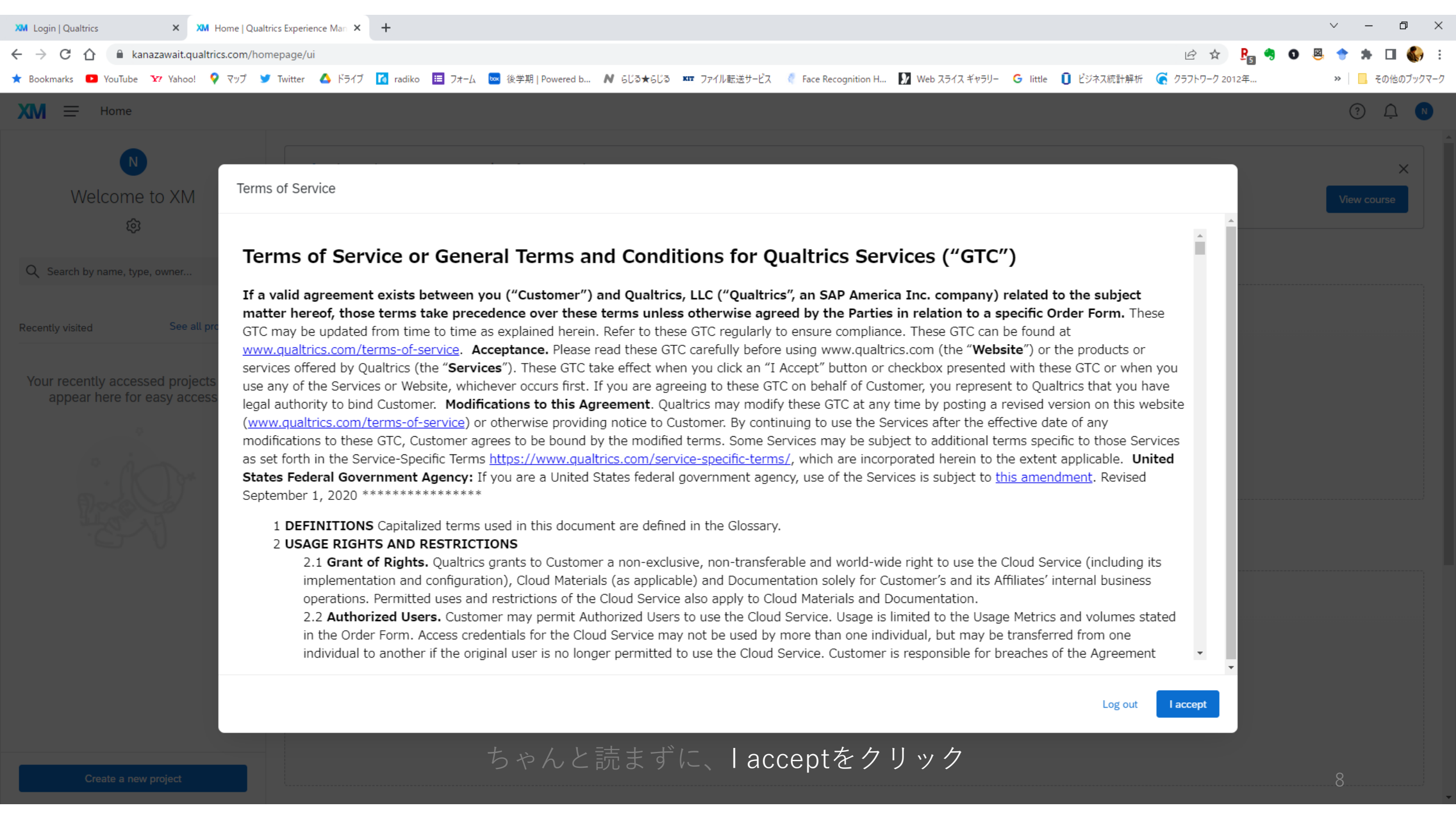
- At least 8 characters.
- At most 64 characters.
- Not commonly used.
- Different from the current password.

Create account

氏名とパスワードを入力して、Create accountをクリック



アカウント作成成功
Sign Inをクリックする



Terms of Service

Terms of Service or General Terms and Conditions for Qualtrics Services ("GTC")

If a valid agreement exists between you ("Customer") and Qualtrics, LLC ("Qualtrics", an SAP America Inc. company) related to the subject matter hereof, those terms take precedence over these terms unless otherwise agreed by the Parties in relation to a specific Order Form. These GTC may be updated from time to time as explained herein. Refer to these GTC regularly to ensure compliance. These GTC can be found at www.qualtrics.com/terms-of-service. **Acceptance.** Please read these GTC carefully before using www.qualtrics.com (the "Website") or the products or services offered by Qualtrics (the "Services"). These GTC take effect when you click an "I Accept" button or checkbox presented with these GTC or when you use any of the Services or Website, whichever occurs first. If you are agreeing to these GTC on behalf of Customer, you represent to Qualtrics that you have legal authority to bind Customer. **Modifications to this Agreement.** Qualtrics may modify these GTC at any time by posting a revised version on this website (www.qualtrics.com/terms-of-service) or otherwise providing notice to Customer. By continuing to use the Services after the effective date of any modifications to these GTC, Customer agrees to be bound by the modified terms. Some Services may be subject to additional terms specific to those Services as set forth in the Service-Specific Terms <https://www.qualtrics.com/service-specific-terms/>, which are incorporated herein to the extent applicable. **United States Federal Government Agency:** If you are a United States federal government agency, use of the Services is subject to [this amendment](#). Revised September 1, 2020 *****

1 **DEFINITIONS** Capitalized terms used in this document are defined in the Glossary.

2 **USAGE RIGHTS AND RESTRICTIONS**

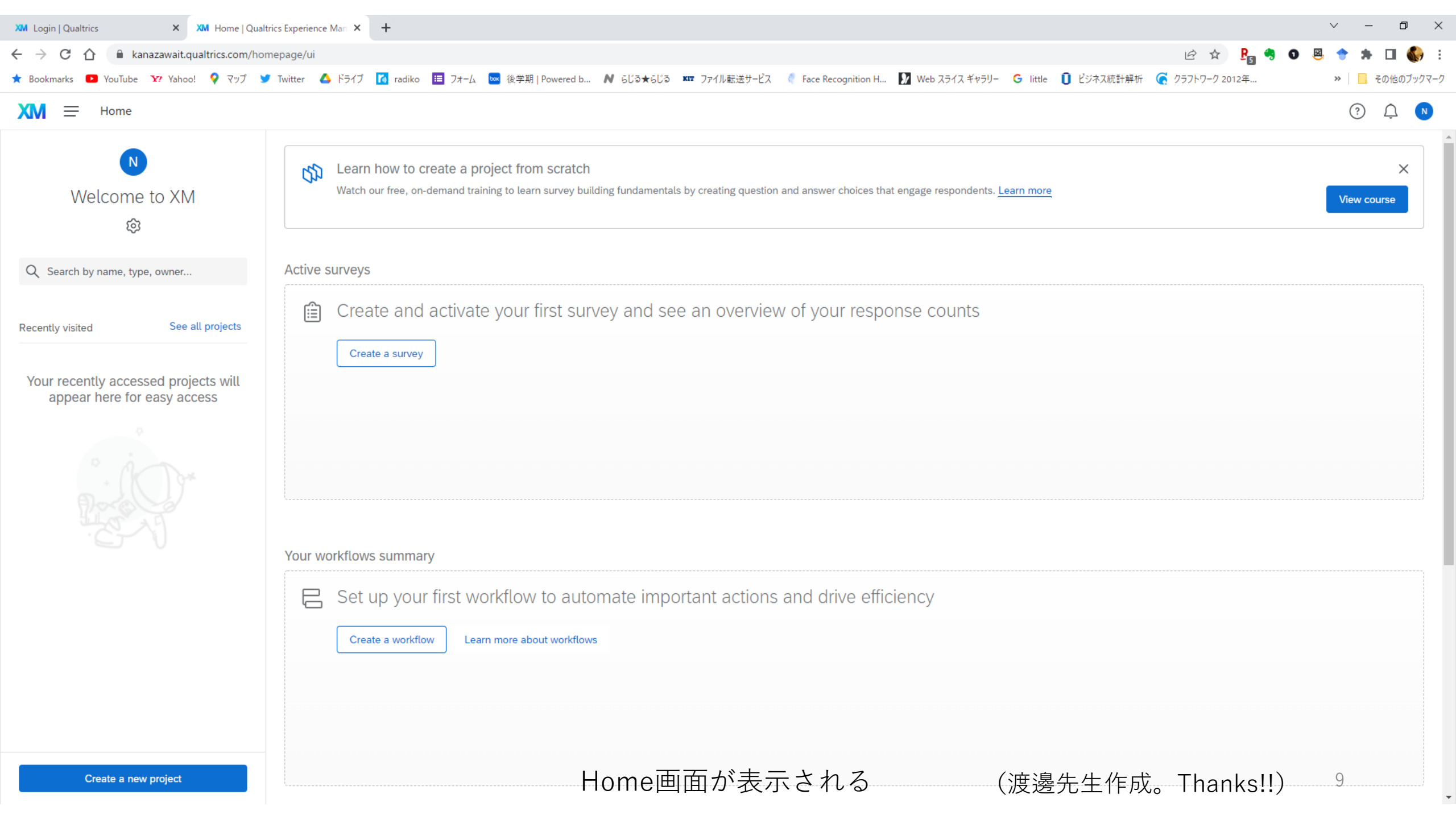
2.1 **Grant of Rights.** Qualtrics grants to Customer a non-exclusive, non-transferable and world-wide right to use the Cloud Service (including its implementation and configuration), Cloud Materials (as applicable) and Documentation solely for Customer's and its Affiliates' internal business operations. Permitted uses and restrictions of the Cloud Service also apply to Cloud Materials and Documentation.

2.2 **Authorized Users.** Customer may permit Authorized Users to use the Cloud Service. Usage is limited to the Usage Metrics and volumes stated in the Order Form. Access credentials for the Cloud Service may not be used by more than one individual, but may be transferred from one individual to another if the original user is no longer permitted to use the Cloud Service. Customer is responsible for breaches of the Agreement

Log out

I accept

ちゃんと読まずに、I acceptをクリック



N

Welcome to XM

⚙️

🔍 Search by name, type, owner...

Recently visited [See all projects](#)

Your recently accessed projects will appear here for easy access



Create a new project

Learn how to create a project from scratch

Watch our free, on-demand training to learn survey building fundamentals by creating question and answer choices that engage respondents. [Learn more](#)

[View course](#)

×

Active surveys

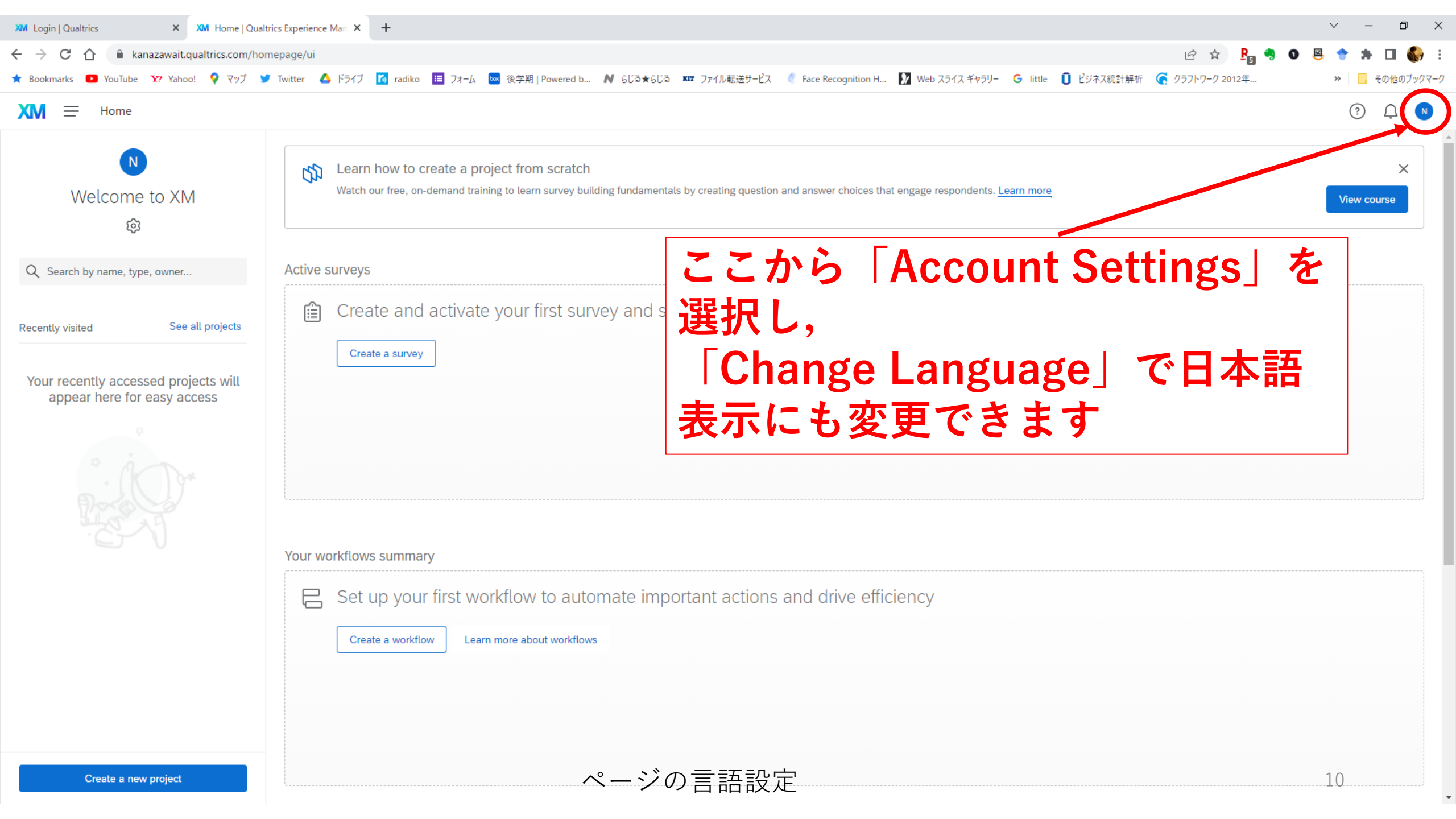
Create and activate your first survey and see an overview of your response counts

[Create a survey](#)

Your workflows summary

Set up your first workflow to automate important actions and drive efficiency

[Create a workflow](#) [Learn more about workflows](#)



ここから「Account Settings」を選択し、
「Change Language」で日本語表示にも変更できます

参考になるサイトなど

- 日本語版Qualtricsマニュアル（非公式版）名古屋大五十嵐研究室
 - ここを参照すればおおよその使い方は理解できる
 - https://tasukuigarashi.github.io/qualtrics_japanese/
- Qualtrics公式サポートページ
 - このページ内「アンケートプロジェクト」が参考になる
 - <https://www.qualtrics.com/jp/support/>
- 管理者による設定などが必要な場合：
 - 加藤（jurik@neptune.kanazawa-it.ac.jp）まで連絡を