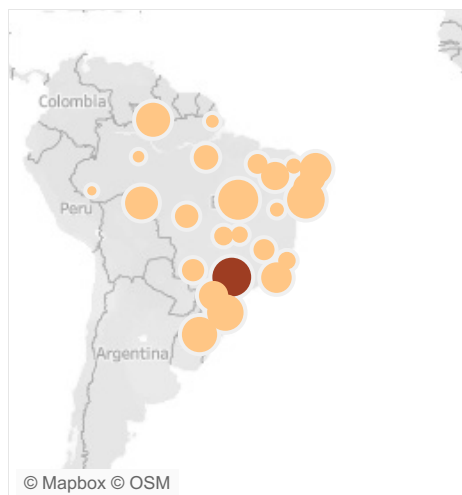
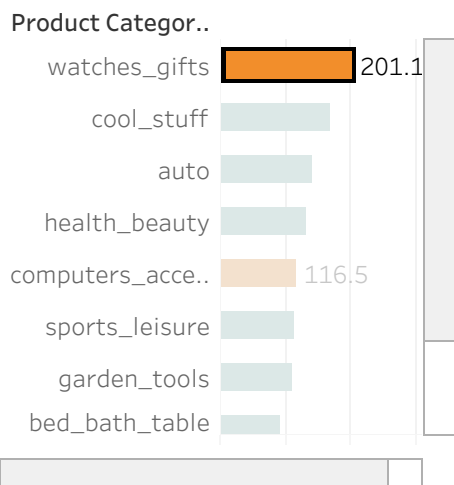


<distribution of order per state>



average price per category



Count of Order Id (Order I..



State

- Null
- AC
- AL
- AM
- AP
- BA
- CE
- DF
- ES
- --

Product Category Name E..

- computers_accessori..
- Autre

Product Category Name E..

- computers_accessori..
- Autre

Sum of Order Item Id

21,041 to 113,895

sales_per_tech

- Other
- Tech

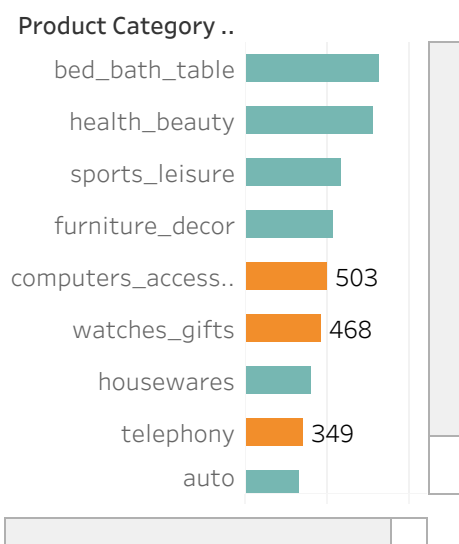
Sum of Order Item Id

134,936

Highlight sales_per_tech

No items highlighted

Delays per catogory



Sales per tech

